



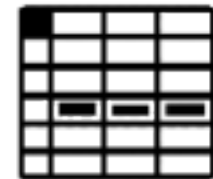
## *Welcome to Trade Analysis*



***Clients***



**Market&Company.**



***Table***

TotalCommission

61.84M

Total NetAmount

92.30bn

Count of Clients

43.47K

TradeDate

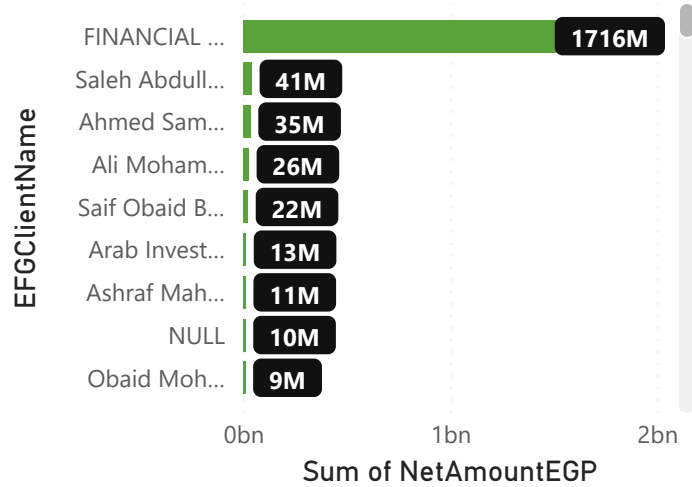
7/2/2023



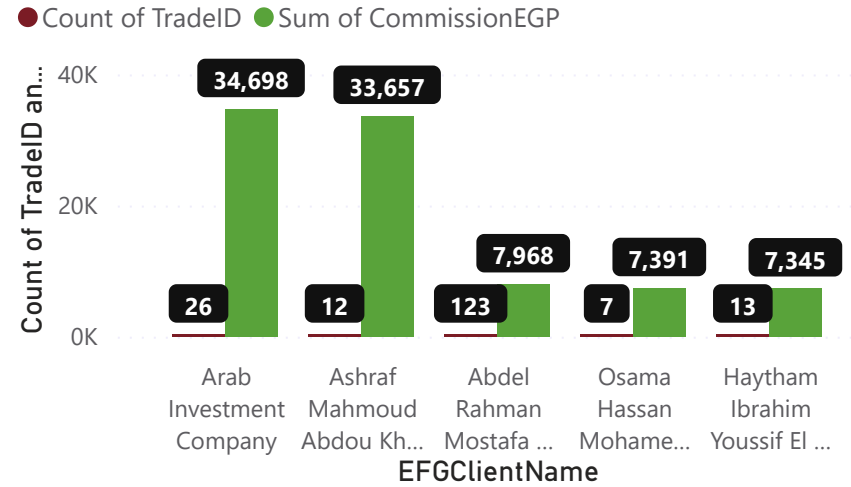
7/17/2023



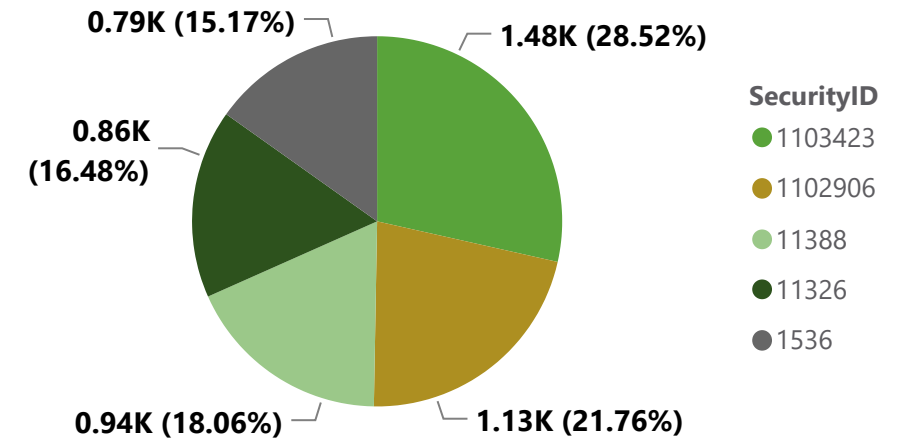
Total NetAmount per Client



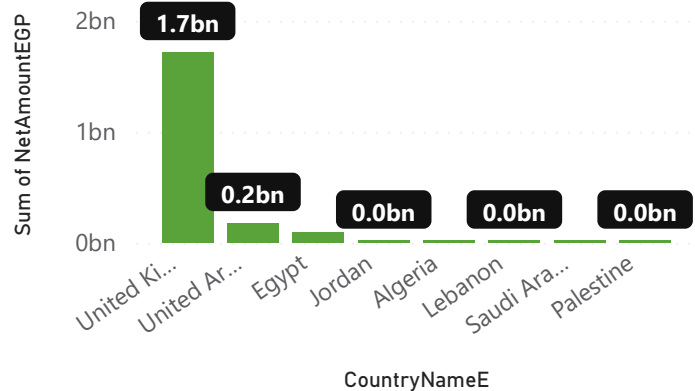
Analysis For Clients Trade and Commision



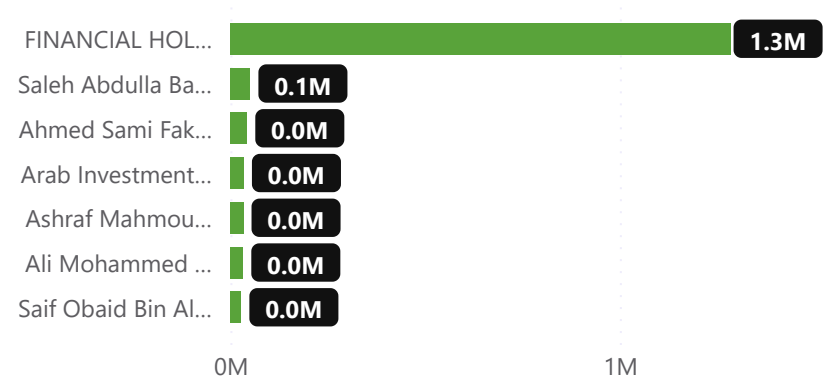
The Most 5 SecurityID Purchased



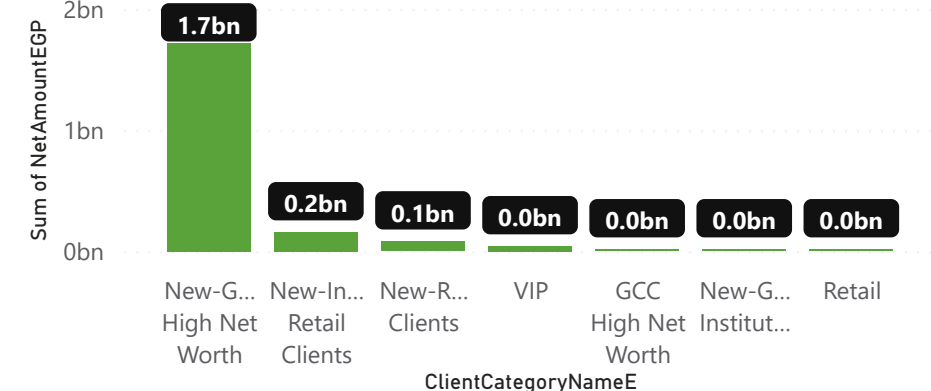
TotalNetAmount Per Country



Commission For each Client



highest NetAmount For Categories Clients



Count of Companies

26

Count of Markets

98

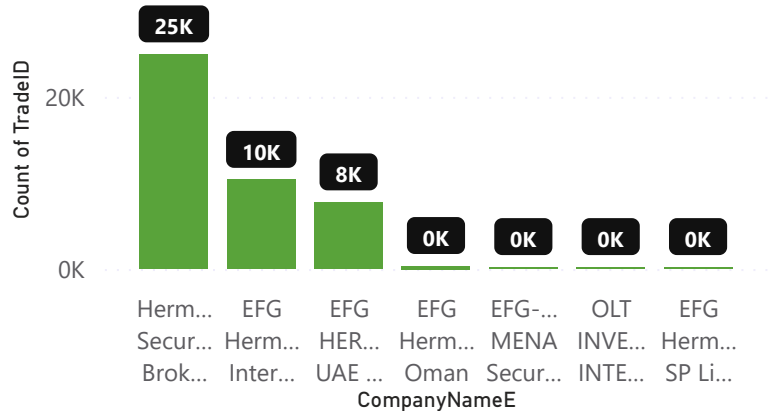
Count of Trades

43.47K

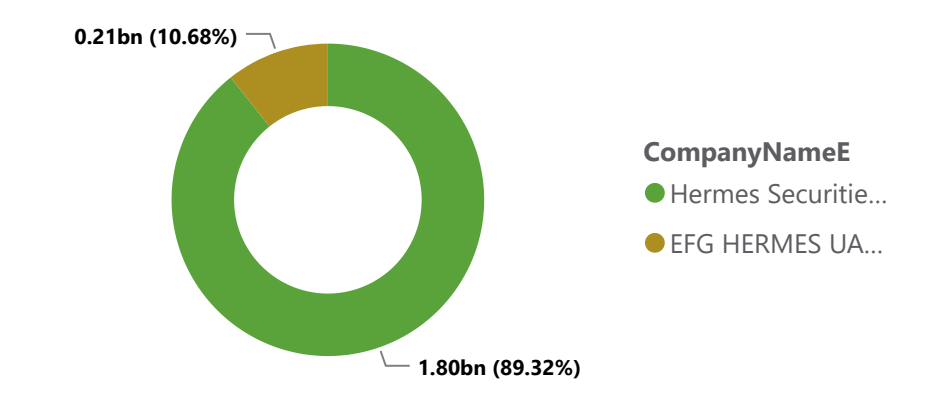
TotalCommission

61.84M

Number of Trades for Companies



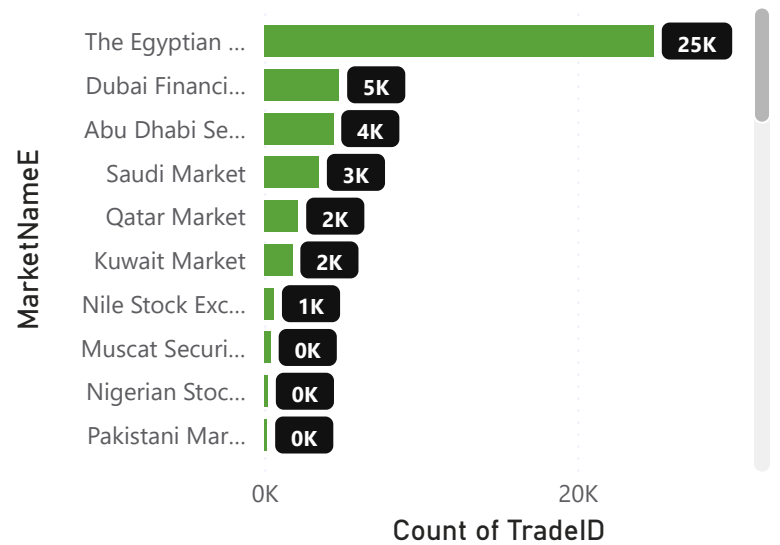
NetAmountEGP For Companies



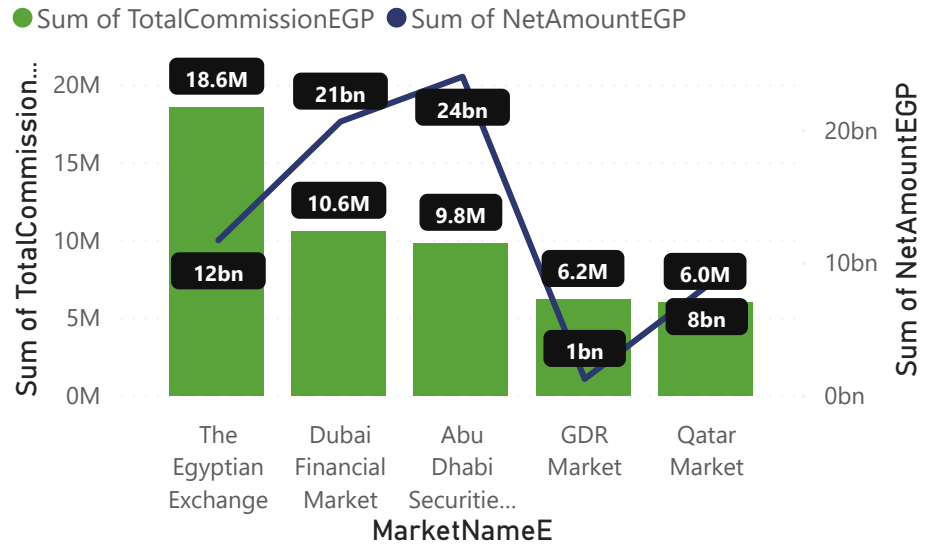
TradeDate



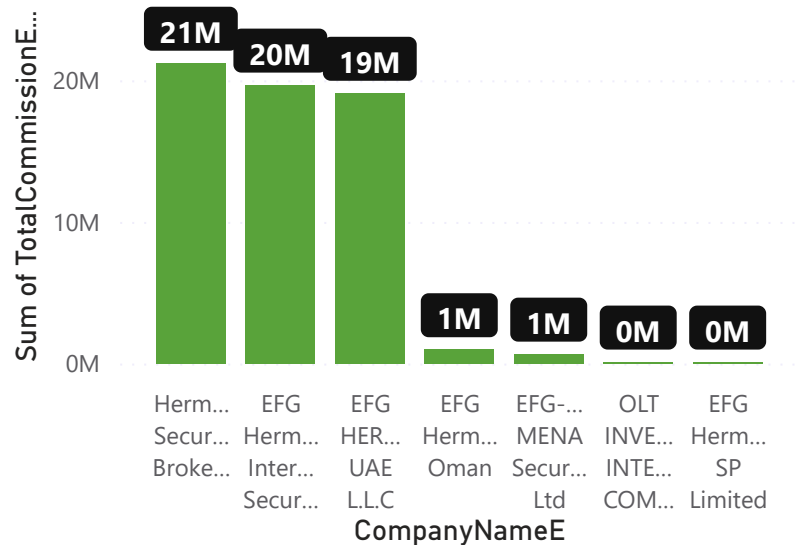
Number of Trades for Markets



Analysis For Markets



Most Companies Get a Commission



EFGClientName	MarketNameE	CompanyNameE	Sum of TotalCommissionEGP	Sum of TotalOverHeadsEGP	Sum of NetAmountEGP
صبري بشير محمود محمد احمد	The Egyptian Exchange	Hermes Securities Brokerage	96.00	117.66	32,117.60
Youssif Mohamed Nagaty Youssif Mohamed El Kashef	The Egyptian Exchange	Hermes Securities Brokerage	2,576.78	3,270.89	1,027,543.52
Younis Mohamed Abdel-Rahman Abd-Allah Zarouni	Dubai Financial Market	EFG HERMES UAE L.L.C	1,189.75	2,731.32	839,844.58
Yasser Hassan Darwish Hassan	The Egyptian Exchange	Hermes Securities Brokerage	15.00	18.91	3,155.50
Yasser Ahmed Hamdy Mostafa Hassan Khalil	The Egyptian Exchange	Hermes Securities Brokerage	62.97	77.56	20,911.44
Yasser Abd El Megid Ali El Rashidy	The Egyptian Exchange	Hermes Securities Brokerage	4,780.63	5,830.17	1,595,516.29
Walid Youssef Hamed Marzoukah	The Egyptian Exchange	Hermes Securities Brokerage	379.43	469.22	121,374.13
Tareq Musa Kamel Sarsour	Abu Dhabi Securities Exchange	EFG HERMES UAE L.L.C	5,851.91	7,373.53	4,682,103.17
Tareq Musa Kamel Sarsour	Dubai Financial Market	EFG HERMES UAE L.L.C	4,580.94	11,282.84	3,665,740.05
Tarek Abd El Rahman Seliman El Hakim	The Egyptian Exchange	Hermes Securities Brokerage	754.49	940.64	244,642.97
Soud Hashim Mohamed El Sherif	The Egyptian Exchange	Hermes Securities Brokerage	180.03	220.43	60,027.49
Total			1,818,678.12	4,267,868.78	2,009,798,037.90