



Orders

31K

SubTotal

\$109.85M

Total Tax

10.53M


Total Freight

3M

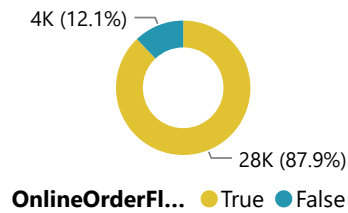
Total Du

123.67M

Orders per Status



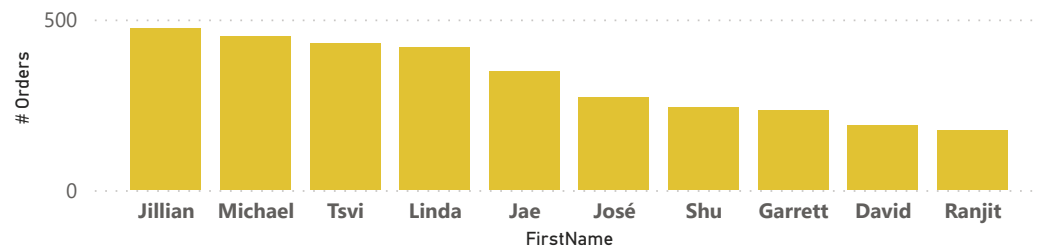
Orders per OnlineOrderFlag



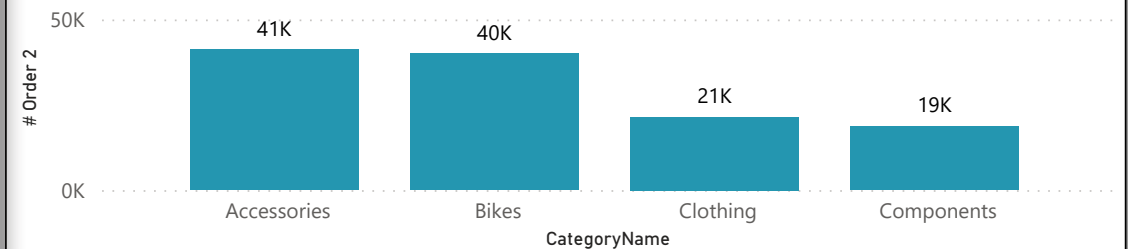
Orders per Ship Methods



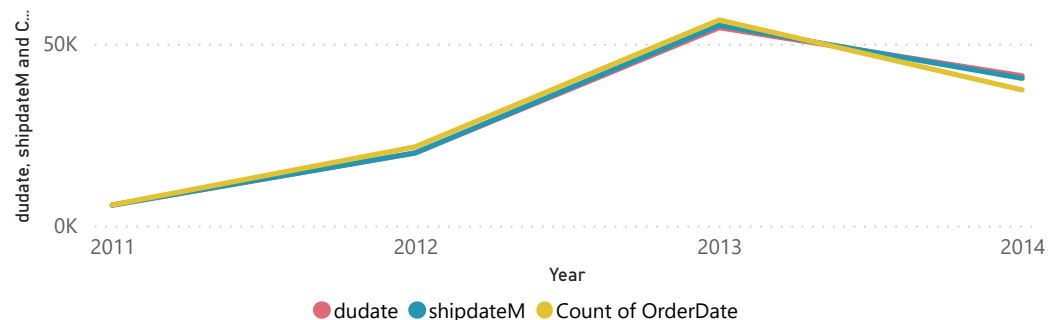
Top 10 Sales Persons



Orders by Category Name



#DueDates,#OrderDate and #ShipDate per Year



Orders and Total Du by TerritoryName





DetailOrderID	ProductID	CategoryName	StatusName	LineTotal	LineTax	LineFreight	# Qty	Total SubTotal	Total Du
43667	710	Clothing	Shipped	17.10	1.64	0.51	3	\$17.1	19.25
43667	773	Bikes	Shipped	2,039.99	195.56	61.11	1	\$2,039.994	2,296.67
43667	775	Bikes	Shipped	2,024.99	194.12	60.66	1	\$2,024.994	2,279.78
43667	778	Bikes	Shipped	2,024.99	194.12	60.66	1	\$2,024.994	2,279.78
43675	708	Accessories	Shipped	20.19	1.94	0.60	1	\$20.1865	22.73
43675	711	Accessories	Shipped	100.93	9.68	3.02	5	\$100.9325	113.63
43675	712	Clothing	Shipped	10.37	0.99	0.31	2	\$10.373	11.68
43675	715	Clothing	Shipped	86.52	8.29	2.59	3	\$86.5212	97.41
43675	738	Components	Shipped	357.16	34.24	10.70	2	\$357.1616	402.10
43675	754	Bikes	Shipped	874.79	83.86	26.21	1	\$874.794	984.86
43675	758	Bikes	Shipped	1,749.59	167.72	52.41	2	\$1,749.588	1,969.72
43675	761	Bikes	Shipped	1,677.84	160.84	50.26	4	\$1,677.8356	1,888.94
43675	762	Bikes	Shipped	838.92	80.42	25.13	2	\$838.9178	944.47
43689	722	Components	Shipped	178.58	17.12	5.35	1	\$178.5808	201.05
43689	725	Components	Shipped	367.88	35.27	11.02	2	\$367.8764	414.16
43689	726	Components	Shipped	551.81	52.90	16.53	3	\$551.8146	621.25
43689	729	Components	Shipped	367.88	35.27	11.02	2	\$367.8764	414.16
Total				27051	\$10,065,803.540242	11,332,304.33			

Orders Count by Category Name

