

Intake 44

9-Month Application (Benha)

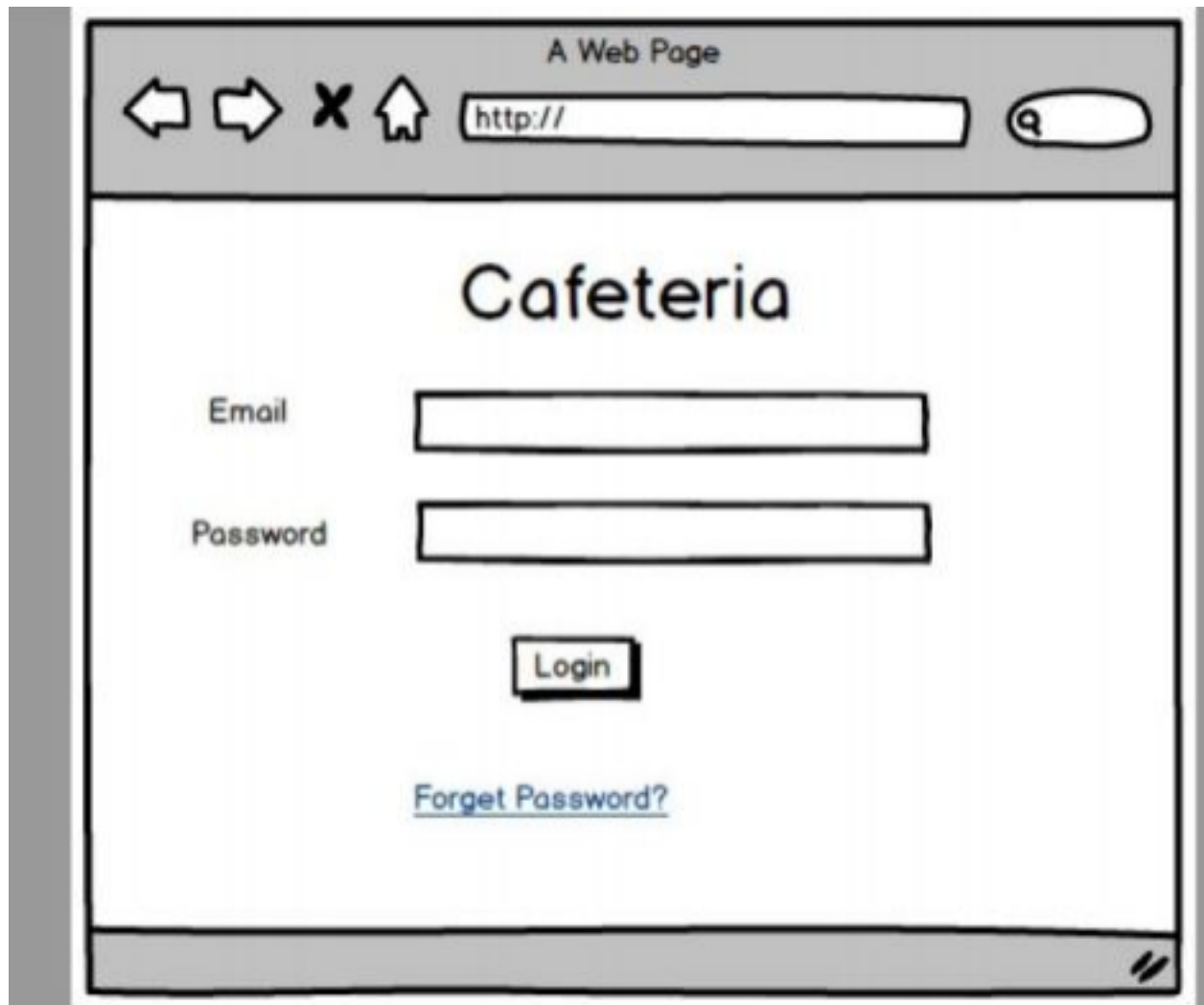
PHP project specification:

Cafeteria project:

Has two parts

- **Admin view**
- **User View**

1- Screen 1 user

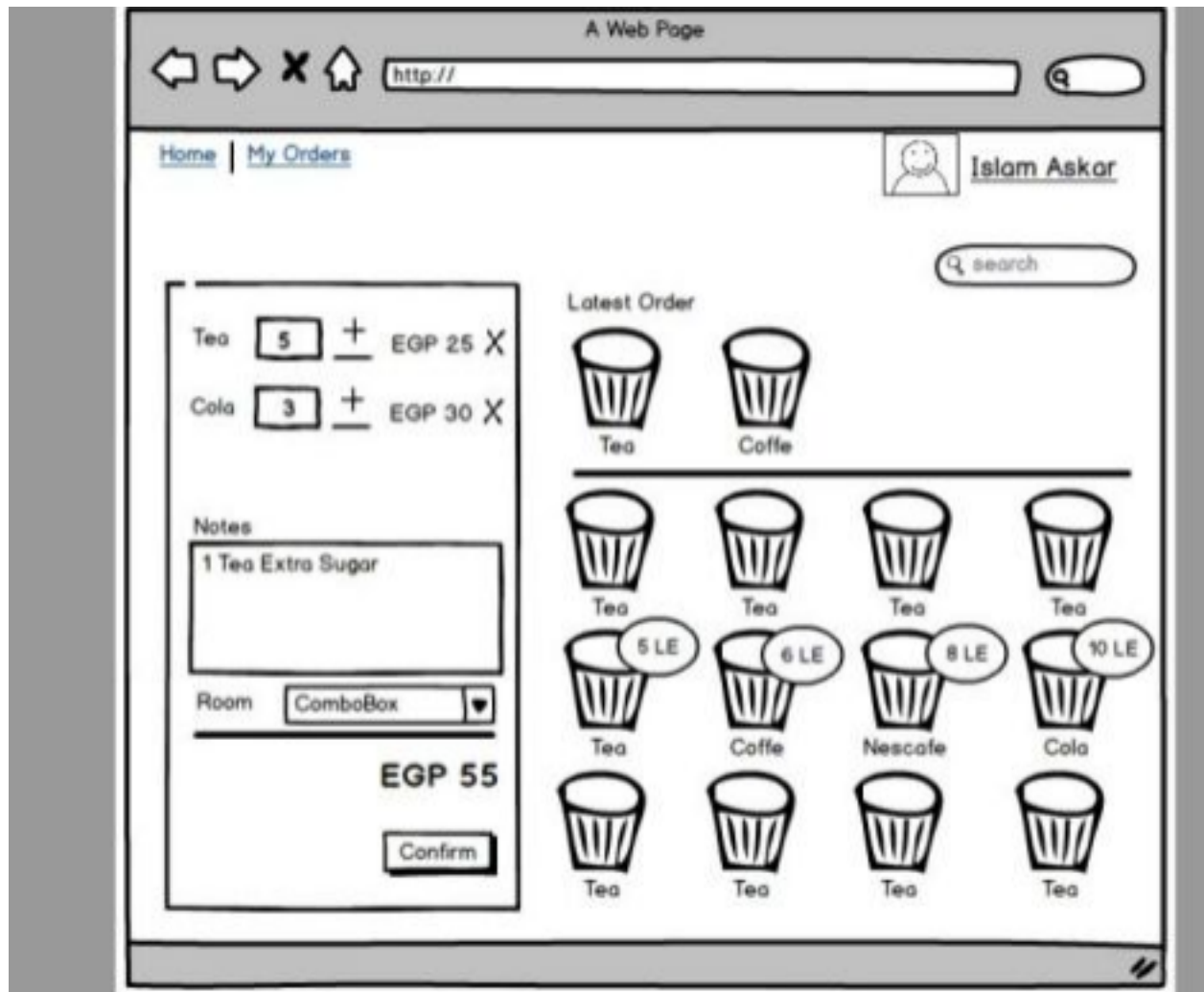


User:

- 1- Login to the site with username and password
- 2- When clicking forget the password, redirect to a new page to enter the password and confirm password.

Bonus: send email

Screen 2:



- 1- In the home page user selects his order, images of the products are clickable, when you click on it, the item added.
- 2- + or – to add or remove the count of the product you need in the notes; you can specify any comment.
- 3- Rooms are displayed in combo box.
- 4- the money you should pay is displayed.
- 5- when you click confirm the order is sent.
- 6- Latest order is displayed on the top.
- 7- Drink price should be specified.

Screen 3

A Web Page

http://

admin

Home | Products | Users | Manual Order | Checks

search

Tea 5 + EGP 25 X

Cola 3 + EGP 30 X

Notes

1 Tea Extra Sugar

Room ComboBox

EGP 55

Confirm

Add to user

Islam Askar

Tea 5 LE

Tea 6 LE

Tea 8 LE

Tea 10 LE

Tea

Tea

Tea

Tea

Tea

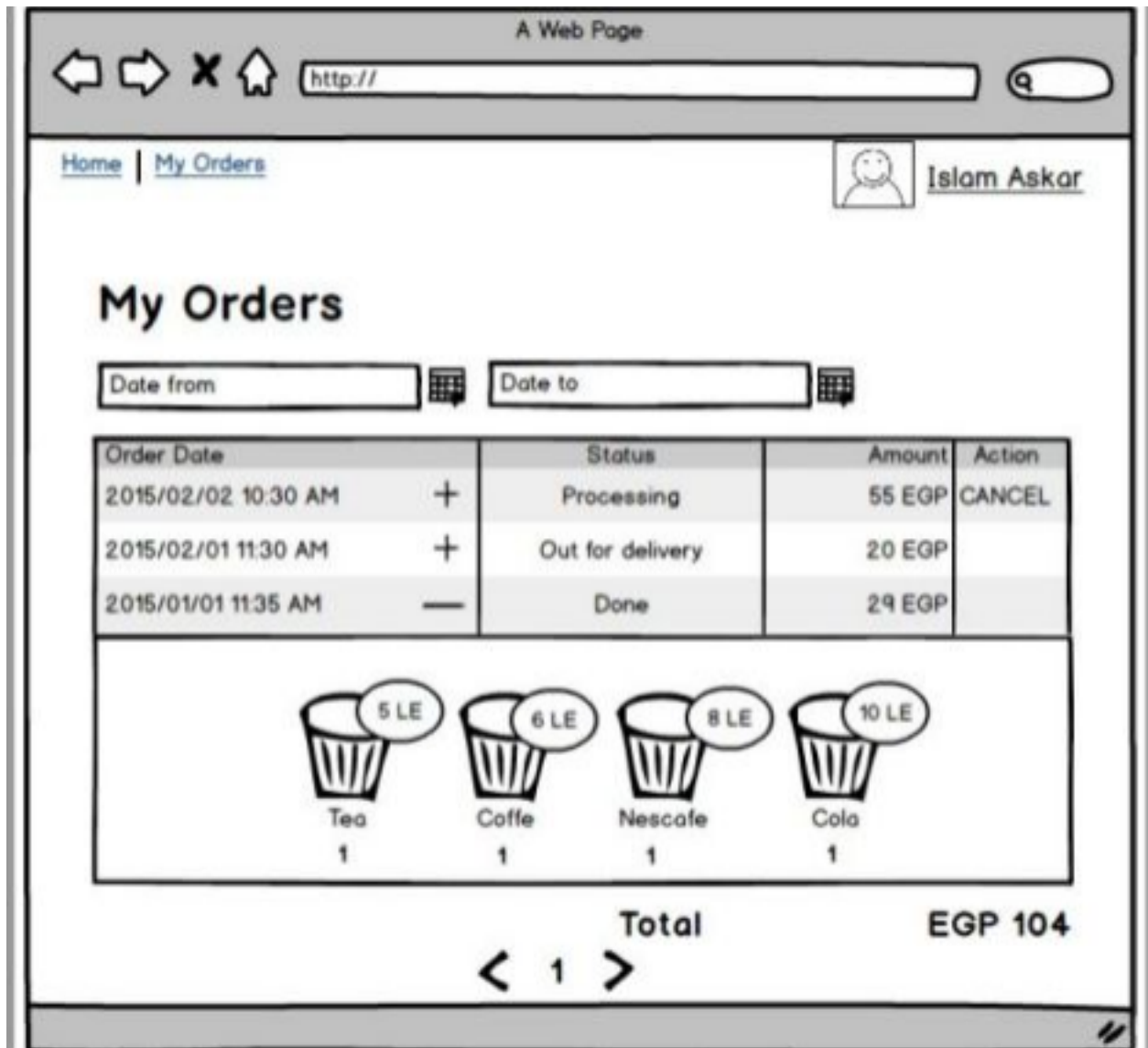
Tea

Tea

Tea

Tea

Admin create an order for a user selected from drop down **Screen 4**



- 1- User can view his/ her order with total price according to date range specified.
- 2- Order status should in (Processing, out for delivery and done)
- 3- Only the orders with processing status can be canceled when you click on the order, its content is displayed

Screen 5:

Admin can view all products and add remove them



Screen 6




Admin can view the users and edit, delete them also has a ref to add user page

Screen 7

A Web Page

http://

[Home](#) | [Products](#) | [Users](#) | [Manual Order](#) | [Checks](#)

 [Admin](#)

Add User

Name

Email

Password

Confirm Password

Room No.

Ext.


Profile picture

Add user form
Screen 8

A Web Page

http://

[Home](#) | [Products](#) | [Users](#) | [Manual Order](#) | [Checks](#)

 [Admin](#)

Add Product

Product

Price EGP

Category [Add Category](#)

Product picture

Admin can product,
Product have categories
Admin clicks on add category-> redirect to a new page that
accept the name of the category
Screen 9

A Web Page

http://

Home | Products | Users | Manual Order | Checks

Admin


Checks


Date from Date to


User


Name	Total amount
+ Abdulrahman Hamdy	110
+ Islam Asker	500
- Sayed Fathy	1000

Order Date	Amount
+ 2015/02/02 10:30 AM	55 EGP
+ 2015/02/01 11:30 AM	20 EGP
- 2015/01/01 11:35 AM	29 EGP

 5 LE

 6 LE

 8 LE

 10 LE

Tea

Coffee

Nescafe

Cola

1

1

1

1


« < 1 2 3 ... > »

Admin can check all the checks he has, according to the specified date

And can select specific user.

if he doesn't choose specific users, all users should be displayed
When you click on the username his order's info during the specified time period should be displayed.

Screen 10



Admin can check the current orders he have to finish as described above.

Project deadline:

Maximum in team: 5 members

17 August 2024 (git repo ,, discussion→ 18 August)

Please push your project to Git Hub.

Without Github ⇒ there is no project ⇒ no grade

(git merge,, git push) → branch for each feature →merge with your students

/// Mandatory→ project not only php → js, CSS, template (full-stack)

function id of user → return user_orders, user_info

Forms validation is mandatory

Use trello for management of the project.

Best of luck,

Noha Shehab

Teaching Assistant - Open Source Department

Information Technology Institute (ITI)

Ministry of Communications and Information Technology

Mobile: (+2) 01064025379