

مقرر نظم تشغيل الحاسبات والاجهزة الذكية

كيفية تثبيت ويندوز 11

اعداد / م.م / سميه رفعت حسن
قسم تكنولوجيا التعليم
كلية التربية النوعية – جامعة عين شمس


سكشن 2



8 GB



Internet



Microsoft Account

▼ Folders (7)



3D Objects



Desktop



Documents



Downloads



Music



Pictures



Videos

▼ Devices and drives (4)



Local Disk (C:)

82.0 GB free of 222 GB



Data2 (E:)

209 GB free of 465 GB



Sa-Data (F:)

14.7 GB free of 14.8 GB



CD Drive (H:)

Google

🔍 🗣️ 📄 ✕

windows 11 download 🔍

windows 10 🔍

windy 🔍

windows 11 🔍

windows 10 download 🔍

windows 11 download 🔍

windows 🔍

windows 7 🔍

windows 10 download 64-bit 🔍

windows 7 iso file download ultimate 32/64 bit 🔍

Download Windows 11

Your PC must have Windows 10, version 2004 or higher installed to run Installation Assistant.
Your PC must have 9 GB of free disk space to **download Windows 11**.

قم بتنزيل Windows 11 24H2 | Uptodown.com

معلومات حول **Windows 11 24H2** : اللغة، نظام التشغيل : اللغة العربية. 47 لغة زبانه : المؤلف، Microsoft : الحجم 5.42 GB : permission icon : غير قابل (4) ...
4.6 ★★★★★ (93) مجاني · Windows · الأمان

Windows 11 - قم بتنزيله من Uptodown مجاناً

قم بتنزيل **Windows 11** | **Windows 11** مجاناً . قم بتنزيل آخر ويندوز ISO 11 على جهازك الخاص... **Windows 11** هي آخر
نسخة من نظام تشغيل المايكروسوفت. رعم أنه تم التخطيط
4.6 ★★★★★ (93) مجاني · Windows · الأمان

Windows 11 Installation Assistant

This is the best option for installing Windows 11 on the device you're currently using. Click **Download Now** to get started.

> Before you begin using Installation Assistant

[Download Now](#)



Create Windows 11 Installation Media

If you want to perform a reinstall or clean install of Windows 11 on a new or used PC, use this option to download the media creation tool to make a bootable USB or DVD.

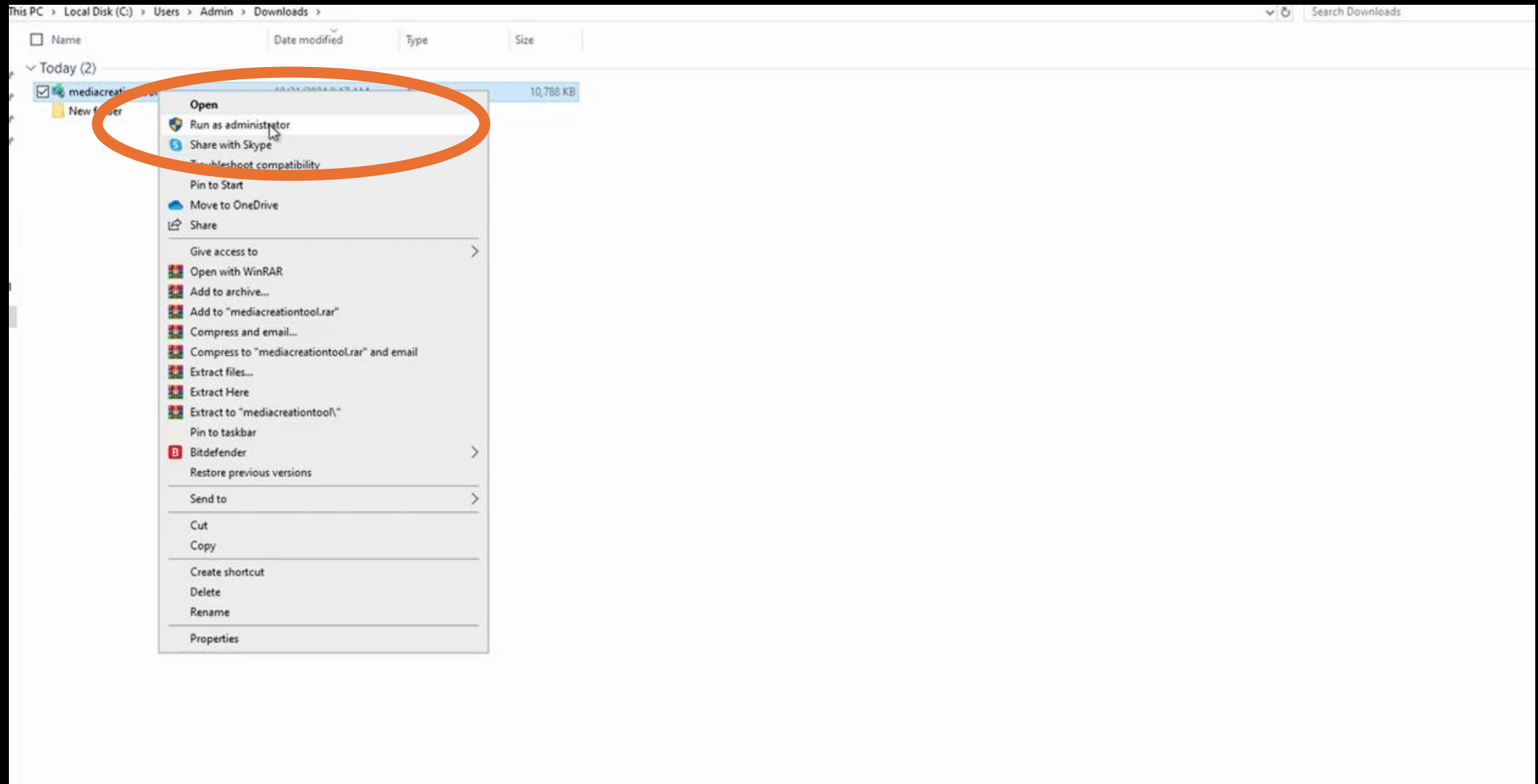
> Before you begin using the media creation tool

[Download Now](#)

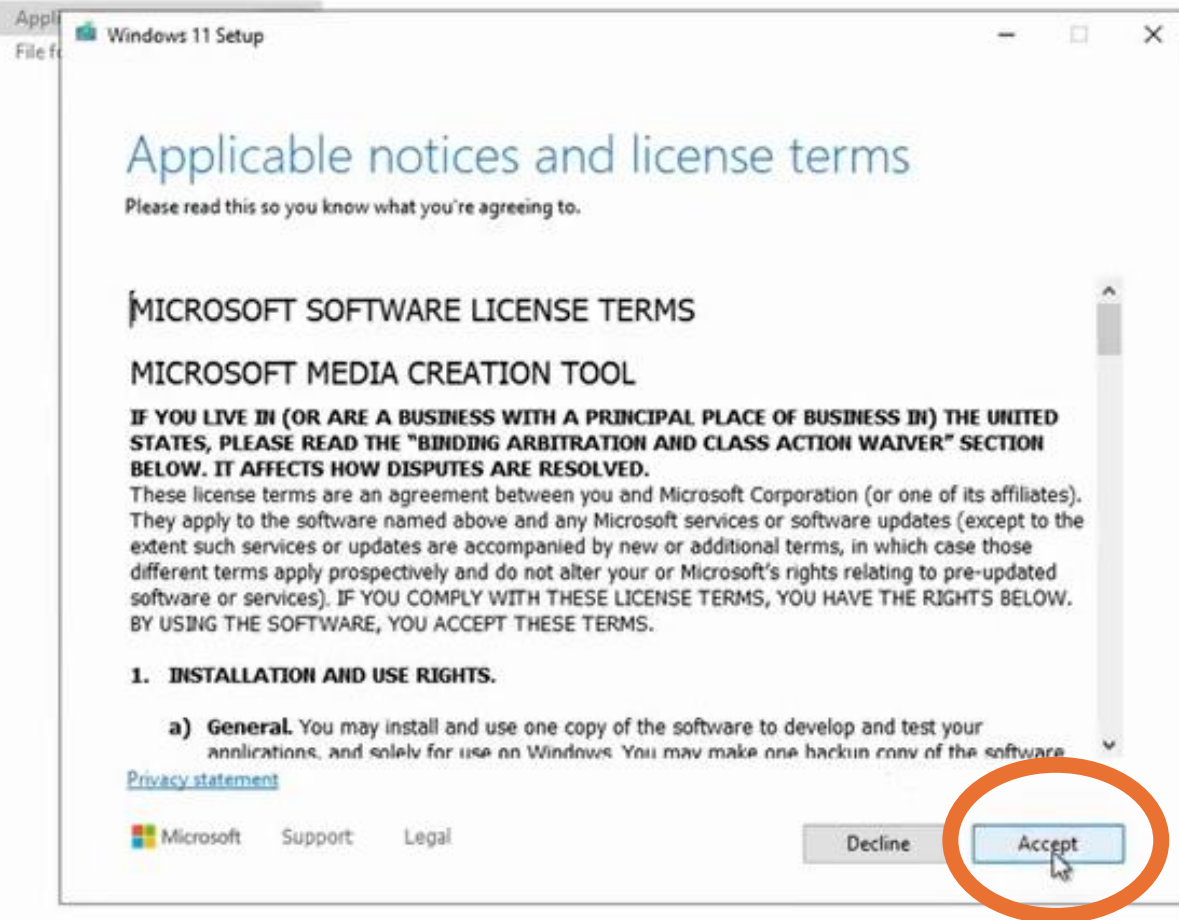
Download Windows 11 Disk Image (ISO) for x64 devices

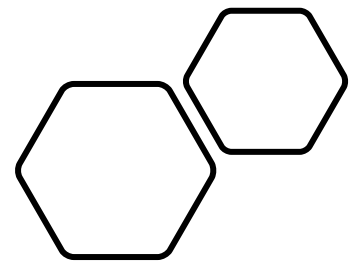
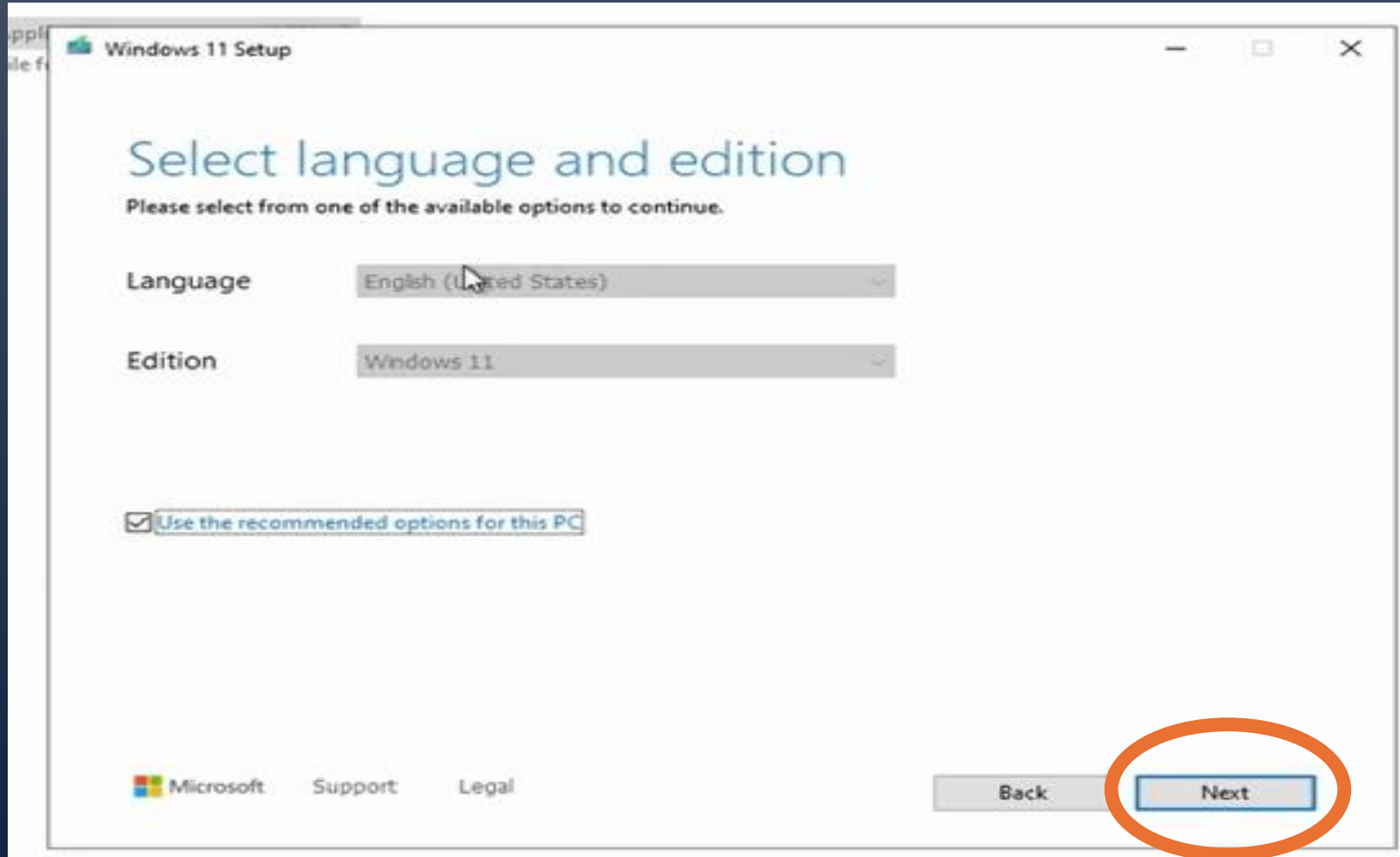
This option is for users that want to create a bootable installation media (USB flash drive, DVD) or create a virtual machine (.ISO file) to install Windows 11. This download is a multi-edition ISO which uses your product key to unlock the correct edition.

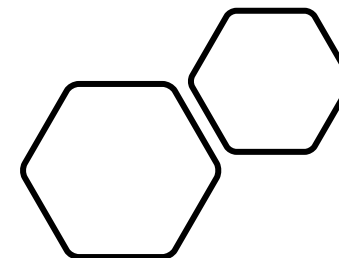
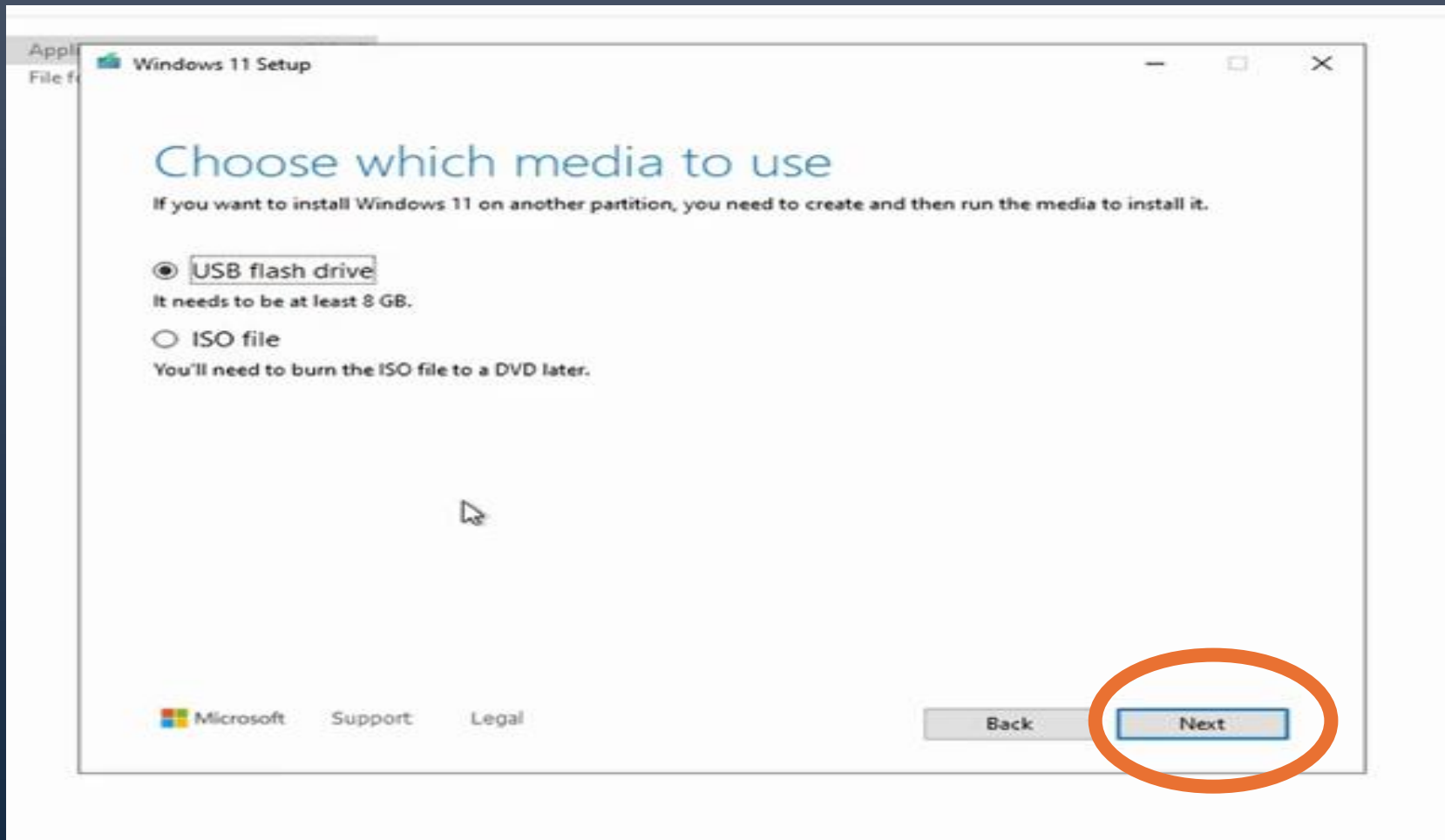
Windows 11 ISOs for Arm64 devices will be made available in the coming weeks.

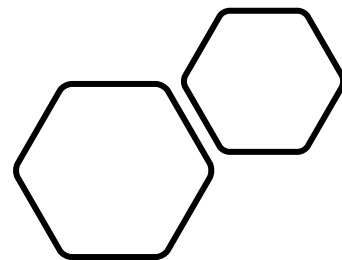


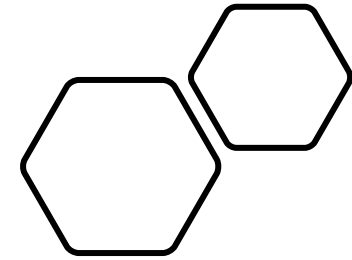
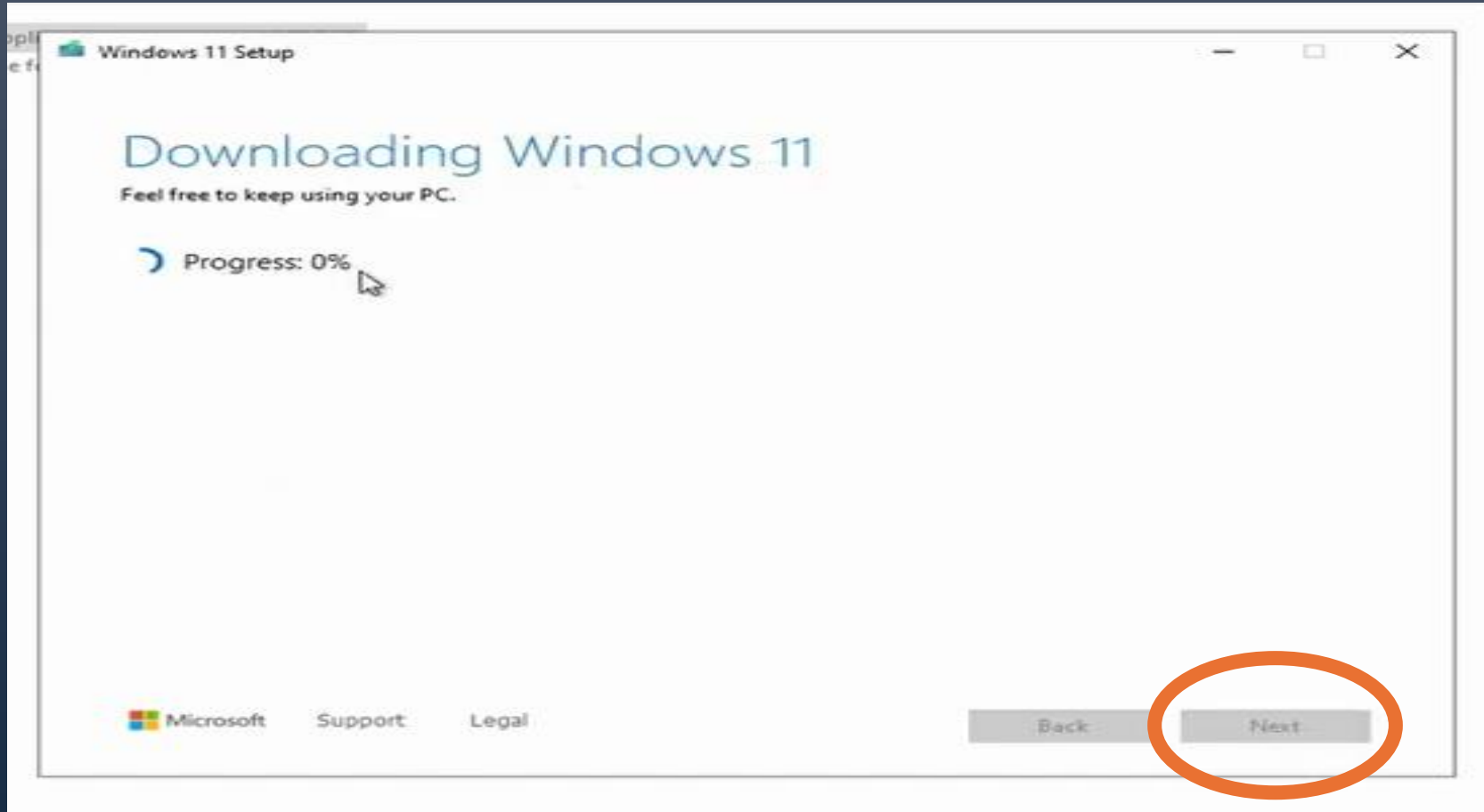


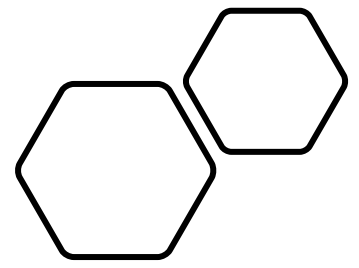
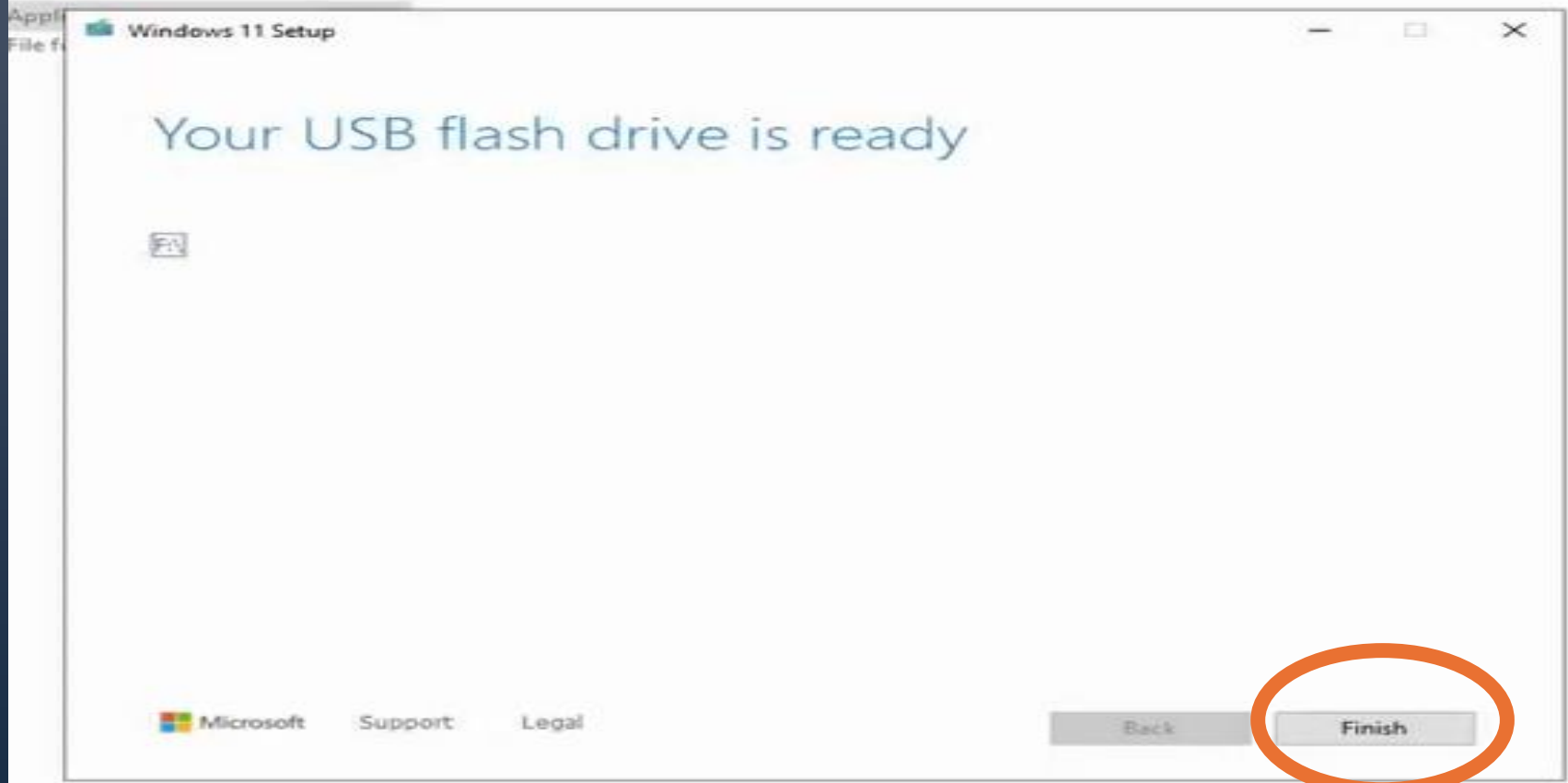














Select language settings

Language to install

English (United States) ▼

Time and currency format

English (United States) ▼

Select keyboard settings

Keyboard or input method

US

Select setup option

Install the latest version of Windows 11, or repair your PC. If you're installing Windows 11, please note your files, apps, and settings will be deleted.

I would like to

☒ Install Windows 11

☐ Repair my PC

☐ I agree everything will be deleted including files, apps, and settings

[Previous Version of Setup](#)



Select setup option

Install the latest version of Windows 11, or repair your PC. If you're installing Windows 11, please note your files, apps, and settings will be deleted.

I would like to

☒ Install Windows 11

☐ Repair my PC

☒ I agree everything will be deleted including files, apps, and settings

Previous Version of Setup



Microsoft

Support

Legal

Back

Next

Product key

The product key should be with the box the DVD came in or on your email receipt.
It looks similar to this: XXXXX-XXXXX-XXXXX-XXXXX-XXXXX

Enter Product key

Dashes will be added automatically



[I don't have a product key](#)

[Privacy statement](#)

 Microsoft Support Legal

Back

Next

Select Image

Please select the image you want to install.

Operating System:

Windows 11 Home

Windows 11 Home N

Windows 11 Home Single Language

Windows 11 Education

Windows 11 Education N

Windows 11 Pro

Windows 11 Pro N

Windows 11 Home

Select Image

Please select the image you want to install.

Operating System:

Windows 11 Home

Windows 11 Home N

Windows 11 Home Single Language


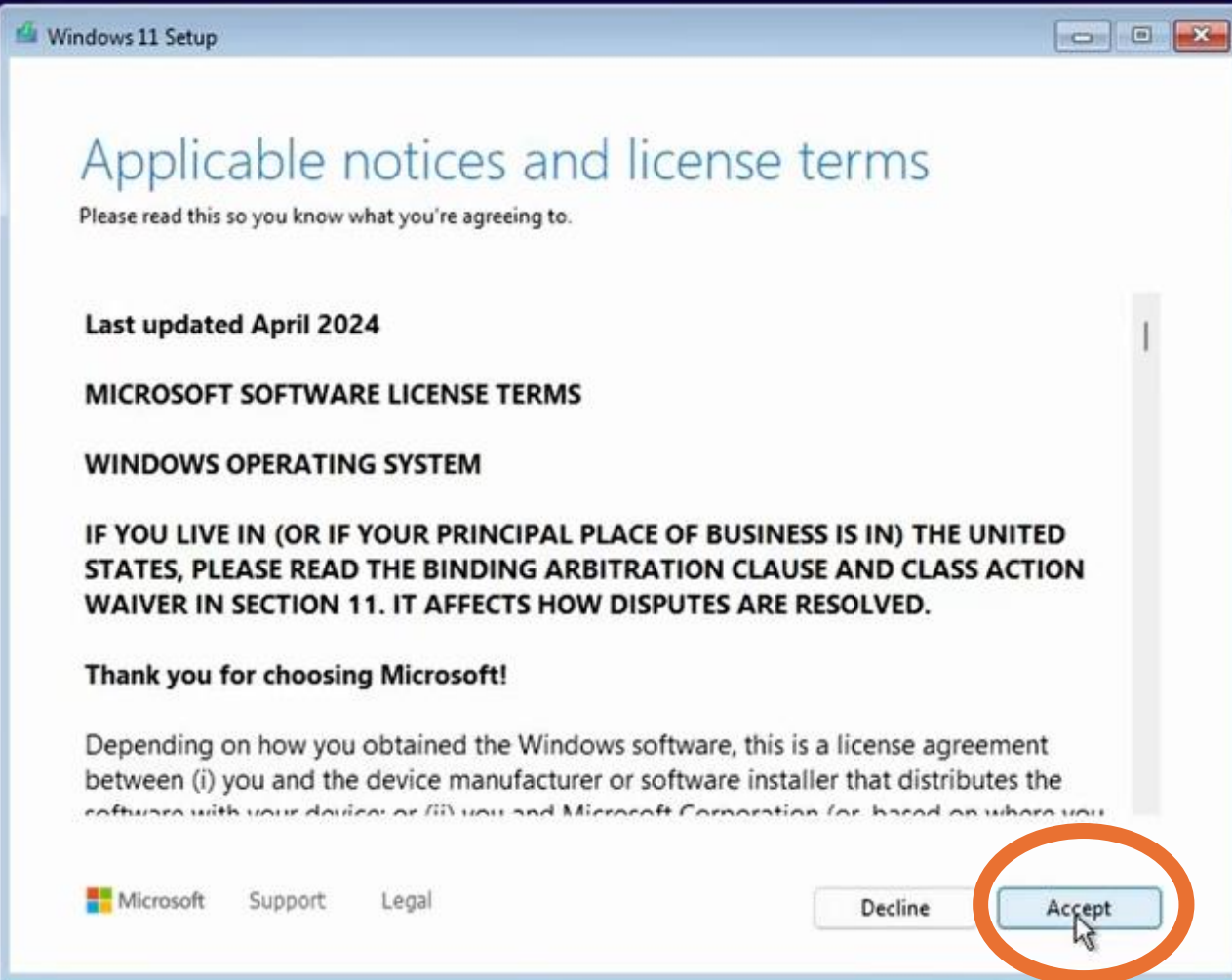
Windows 11 Education

Windows 11 Education N

Windows 11 Pro

Windows 11 Pro N

Windows 11 Pro



Select location to install Windows 11

[Refresh](#)[Load Driver](#)[Bring Disk Online](#)[Delete Partition](#)[Format Partition](#)[Create Partition](#)[Extend Partition](#)

Name	Total Size	Free Space	Type
Disk 0 Unallocated Space	250.0 GB	250.0 GB	Unallocated Space

[Microsoft](#)[Support](#)[Legal](#)[Next](#)

Select location to install Windows 11



Refresh



Load Driver



Bring Disk Online



Delete Partition



Format Partition



Create Partition



Extend Partition

Size in MB:

255998

Apply

Cancel

Name	Total Size	Free Space	Type
Disk 0 Unallocated Space	250.0 GB	250.0 GB	Unallocated Space



Microsoft

Support

Legal

Next

Select location to install Windows 11

[Refresh](#)[Load Driver](#)[Bring Disk Online](#)[Delete Partition](#)[Format Partition](#)[Create Partition](#)[Extend Partition](#)

Name	Total Size	Free Space	Type
Disk 0 Partition 1	100.0 MB	100.0 MB	System
Disk 0 Partition 2	16.0 MB	16.0 MB	MSR (Reserved)
Disk 0 Partition 3	100.1 GB	100.1 GB	Primary
Disk 0 Unallocated Space	149.7 GB	149.7 GB	Unallocated Space

Ready to install

You won't be able to use your PC during installation. Save and close your files before you begin.

To recap, you've chosen to:

- ✓ Install Windows 11 Pro
- ✓ Keep nothing

Note: Certain apps and features may have additional requirements above the Windows 11 minimum system requirements. Some features from previous versions of Windows aren't available in Windows 11.

[Check device specifications](#)

Installing Windows 11

Your PC will restart several times. This might take a while.

 5% complete

Cancel

Is this the right country or region?

United States

Afghanistan

Åland Islands

Albania



Algeria

American Samoa

Andorra



Is this the right keyboard layout or input method?

If you also use another keyboard layout, you can add that next.



US

Canadian Multilingual Standard

Colemak

English (India)

Irish

NZ Aotearoa

Want to add a second keyboard layout?



Add layout

Skip

What language do you want to use
for your second keyboard layout?



Albanian (Albania)

Alsatian (France)

Amharic (Ethiopia)

Arabic (Algeria)

Arabic (Bahrain)

Arabic (Egypt)

Next

Which keyboard layout or input method would you like to use?



Arabic (101)

Arabic (102)

Arabic (102) AZERTY

Central Kurdish

Pashto (Afghanistan)

Persian

Add layout



Just a moment, checking for updates



Let's name your device

Make it yours with a unique name that's easy to recognize when connecting to it from other devices. Your device will restart after you name it.



Can't contain only numbers

No more than 15 characters

No spaces or special characters other than hyphen (-), dashes (— and –), and underscore (_)

Skip for now

Next



How would you like to set up this device?



Set up for personal use

Use a personal Microsoft account to get set up and have full control over this device.



Set up for work or school

Get access to your organization's resources like email, network, apps, and services. Your organization will have full control over this device.



Next



Checking for Windows updates





Your update is in progress, we'll take it from here

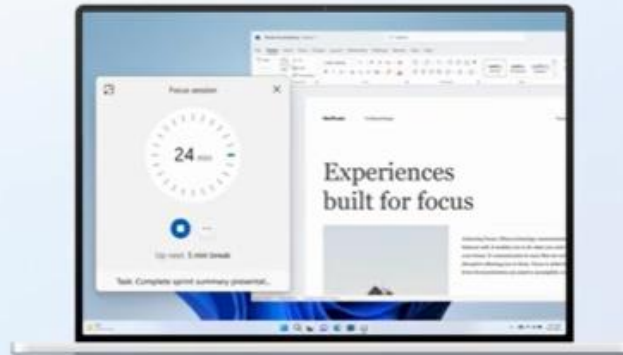
Feel free to walk away or check out the latest Windows features.

See more

Your Windows update is in progress—This could take a while. Please keep your PC on and plugged in.

Step 1 of 3: Downloading - 0%





Tools for focus

Reduce distractions with focus sessions and do not disturb.



Your Windows update is in progress—This could take a while. Please keep your PC on and plugged in.

Step 1 of 3: Downloading - 6%






Restarting



Unlock your Microsoft experience

Sign in with your Microsoft account and create the experience you want. Customize preferences, sync content and security settings across devices, and discover products and services relevant to you.



A best-in-class email and calendar, now for free

Add your various accounts, see calendars in one view, elevate your emails, and get intelligent features in your inbox with Outlook for Windows.



Accelerate your device setup

Make your Windows device setup fast and easy by restoring your existing Windows preferences.



Help keep your PC secure

Automatically turn on device encryption to help protect your files from unauthorized access in case your device is lost or stolen.



Control privacy and subscription preferences across devices

View, manage, and update your privacy and data settings and your subscription preferences in one

Sign in

Let's add your Microsoft account




Sign in

No account? [Create one!](#)

Sign-in options

When you sign in, we'll make info saved to your account available across Microsoft products so important things like your calendar info, favorites, contacts, passwords, browsing history, and recommended files are right where you need them. We'll also back up your files and photos on this device to OneDrive to help keep them safe. [Learn more](#)

Choosing **Next** means that you agree to the [Microsoft Services Agreement](#) and [Privacy Statement](#).



[Learn More](#)

Next



Let's add your Microsoft account



← sameh.ramadan.2025@hotmail.com

Enter password

Password

[Forgot password?](#)

Email code to sa*****@gmail.com

Sign in

Create a PIN

What takes seconds to create and gives you fast and secure sign-in? A Windows Hello PIN! It only works on your device, so it stays off the web.



Create PIN



Set up a PIN

A Windows Hello PIN is a fast, secure way to sign in to your device, apps, and services.

New PIN

Confirm PIN

☐ Include letters and symbols

Cancel

OK



Microsoft puts you in control of your privacy. Choose your settings, then select **Accept** to save them. You can change these settings at any time.

Location

Get location-based experiences like directions and weather. Let Windows and apps request your location and allow Microsoft to use your location data to improve location services.

☒ Yes

Find my device

Turn on Find my device and use your device's location data to help you find your device if you lose it. You must sign in to Windows with your Microsoft account to use this feature.

☒ Yes

Diagnostic data

Send info about the websites you browse and how you use apps and features, plus additional info about device health, device activity, and enhanced error reporting.

[Learn more](#)

Next

Let's customize your experience

Select all the ways you plan to use your device to get personalized tips, ads, and recommendations within Microsoft experiences. You can always change this in Settings. [Learn more](#)



Development

Build delightful apps, websites, and tools for the world



Entertainment

Watch videos, browse the web, connect on social media



Gaming

Play and discover games, keep up with new releases



School

Take notes, write essays, collaborate on projects



Skip

Accept

Use your phone from your PC

Respond to text messages, make calls, and more from your PC.

For Android™ phones, scan the QR code below

By continuing, you will link your mobile device to your Microsoft account. This enables you to access mobile device content and capabilities you choose to sync on Windows devices you sign into using the same account. [Learn more](#)



This code expires in 10 minutes

[Continue manually without a QR code](#)

For iPhone®

Skip

Next

Back up your phone's photos to keep them safe

Scan the QR code with your phone's camera to get the free OneDrive app, then turn on camera backup so you can access your photos even if you lose your phone. If you can't scan the QR code, go to: onedrive.com/download




Skip

Next

When you browse the web using Microsoft Edge, we'll bring your browsing data such as favorites, browsing history, cookies, and more into Microsoft Edge from your other browser. You'll also find other features that help you save time, money, and battery while you browse. You can change your settings anytime in Microsoft Edge Settings.

[Learn more](#)



Not now

Accept



free trial of Microsoft 365 Family



- ✓ **Premium Office apps**
Get a creative boost with smart assistance features in Word, Excel, and PowerPoint.
- ✓ **Share your subscription**
Share one convenient subscription with up to 5 other people.
- ✓ **Accessible anywhere**
Keep your stuff secure with 1 TB of cloud storage per person.

Payment method required. After your 1-month free trial, you'll be charged .م.ع2,199.00 per year. Subscription continues to be charged at the regular price and selected

Decline Microsoft 365

Continue



Get more cloud storage with Microsoft 365 Basic



- ✓ **100 GB of cloud storage**
Get additional cloud storage for your OneDrive files, photos and videos, your Outlook emails, and more.
- ✓ **Secure, ad-free email**
Use Outlook.com and Outlook mobile for your emails, calendars, to-do lists, and contacts.
- ✓ **Access to support experts**
Get readily available technical support for help with Microsoft 365 and Windows 10 when you need it.

Payment method required. Microsoft 365 Basic is 59.00 ج.م. per month. Subscription continues to be charged at the regular price and selected term, unless cancelled in Microsoft account.

[Privacy Statement](#)

Decline

Continue



Did you know you can use Microsoft 365 for free?

Just sign in and go. It's free!



Use Word, Excel, and PowerPoint for free



Open your browser and go to <https://www.Microsoft365.com> to use the free web versions of Word, Excel, PowerPoint, and more Microsoft 365 apps.

Get 5 GB of free cloud storage



Securely save, edit, and share your photos, videos, and documents in OneDrive.

Manage your day with Outlook



With messages, calendars, contacts, and to-do lists in

[Back](#)

[Next](#)



Finishing up



Search for apps, settings, and documents

Pinned

All apps >



Edge



Outlook (new)



Microsoft Store



Settings



Paint




Microsoft
Clipchamp



LinkedIn



Notepad



Snipping Tool



File Explorer

Settings

Home

Find a setting

Update & Security

- Windows Update
- Delivery Optimization
- Windows Security
- Backup
- Troubleshoot
- Recovery
- Activation
- Find my device
- For developers

Windows Update

Upgrade to Windows 11 is ready—and it's free!

Get the latest version of Windows, with
[a new look, new features, and enhanced security.](#)

Note: Some Windows 10 features aren't available in Windows 11. Certain apps and features may have additional requirements. [Check device specifications](#)

Download and install

Stay on Windows 10 for now



You're up to date

Last checked: Today, 12:43 PM

Check for updates



Pause updates for 7 days

Visit [Advanced options](#) to change the pause period



Change active hours

Currently 8:00 AM to 5:00 PM



View update history