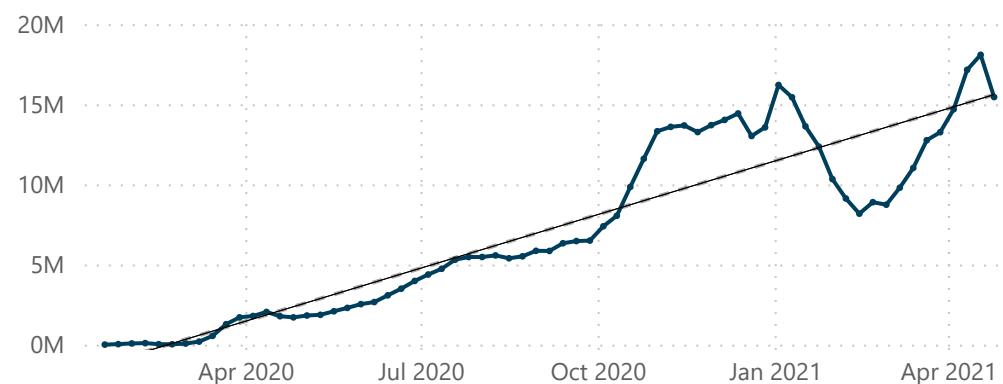
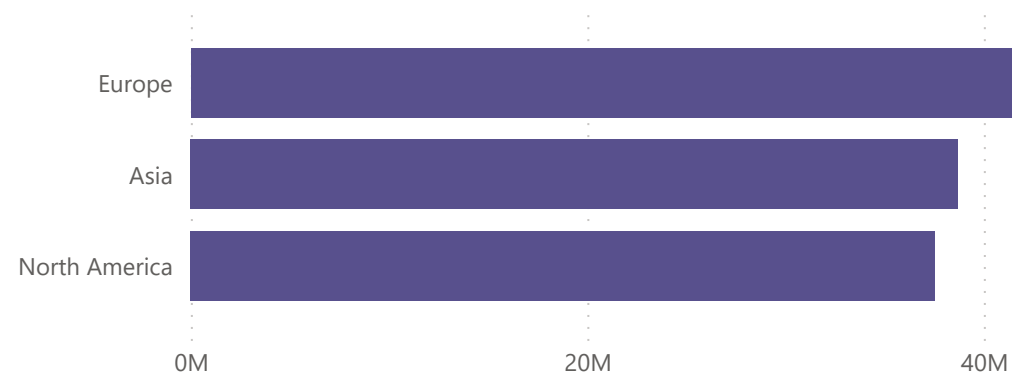


Covid Cases Chart



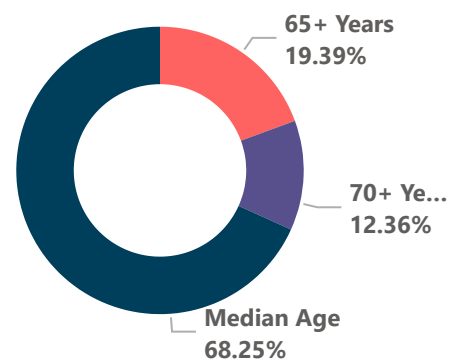
Total 3 Continent By Total Cases



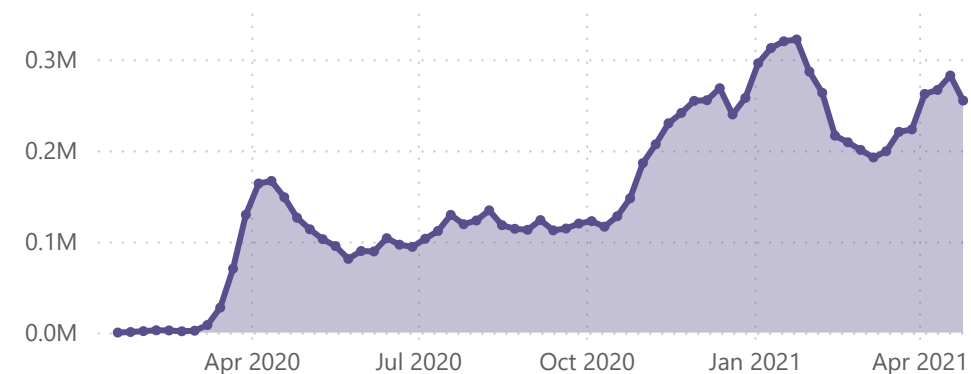
Positive Tests Rate



Total Deaths by Age



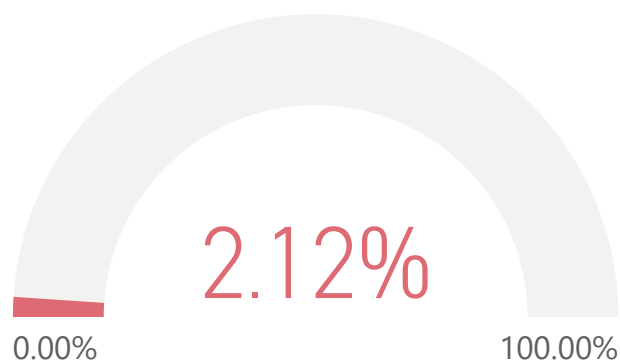
Deaths Chart



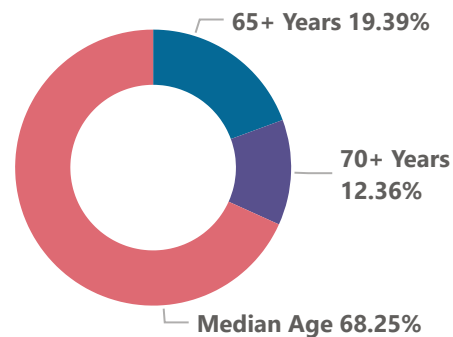


location	Total Cases	Total Deaths	Total Tests	Positive Tests Rate	People Full Vaccinated
United States	32,346,970	576,232	413,502,739	7.74%	101,407,318
India	19,164,969	211,853	286,392,086	5.98%	26,621,155
United Kingdom	4,432,246	127,775	151,516,625	4.40%	14,532,875
Brazil	14,659,011	403,781	6,421,441		13,549,350
Turkey	3,997,366	40,131	46,996,712	6.38%	9,104,637
Indonesia	1,668,368	45,521	9,769,757	16.30%	7,646,284
Russia	4,750,755	108,290	129,182,804	3.34%	7,534,622
Mexico	2,344,755	216,907	6,178,248	33.13%	7,100,269
Chile	1,198,245	26,353	12,979,820	11.74%	6,693,685
Germany	3,405,365	83,097	55,421,229	5.74%	6,381,397
France	5,677,835	104,675		5.93%	6,304,097
Italy	4,022,653	120,807	58,240,981	6.65%	5,955,692
Israel	838,481	6,363	16,101,570	4.47%	5,092,858
Spain	3,524,077	78,216	39,533,769	7.34%	4,689,766
Morocco	511,249	9,023	5,742,207	9.00%	4,260,412
United Arab Emirates	520,236	1,587	43,310,259	1.06%	3,836,521
Poland	2,792,142	67,502	13,918,479	15.60%	2,872,925
Bangladesh	759,132	11,450	5,444,255	12.88%	2,805,694
Hungary	779,348	27,540	4,922,704	9.69%	1,948,728

Deaths To Cases Ratio



Total Deaths by Age



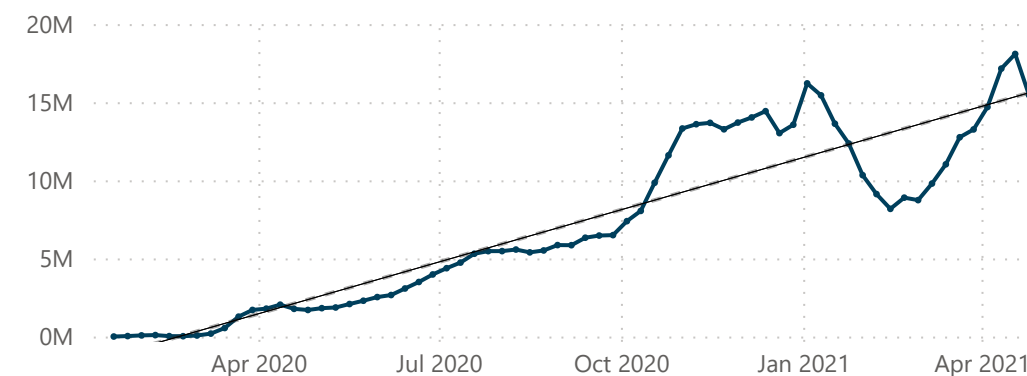
Male Smokers Deaths

1.96M

Female Smokers Deaths

640K

Total Cases Chart For Specific Country



Total Deaths Chart For Specific Country

