

Overview

Packages

Warehouses

Month

All

2024

2024



Total Revenue

17.61M

No of Shipments

25K

Avg Late Fee Amount

5.26

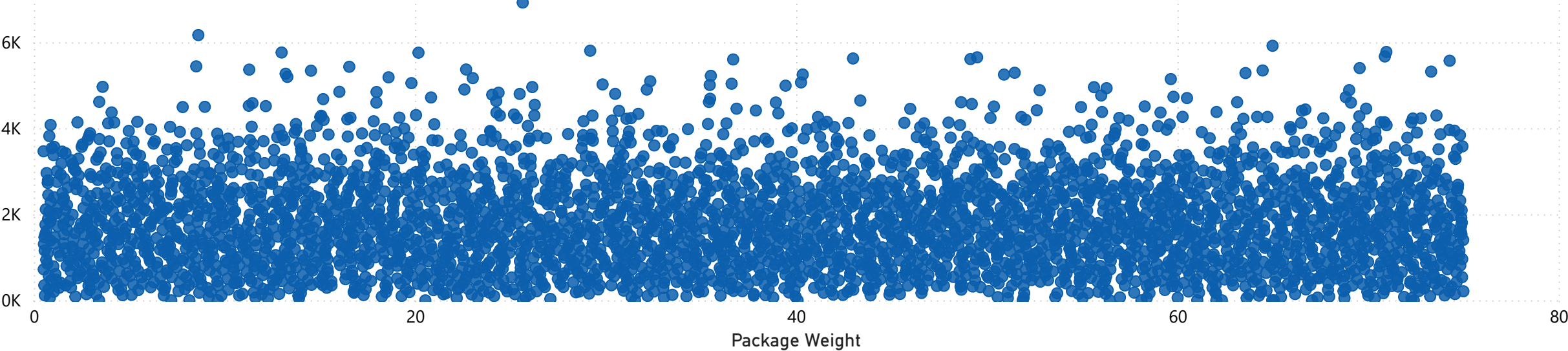
Is Fragile

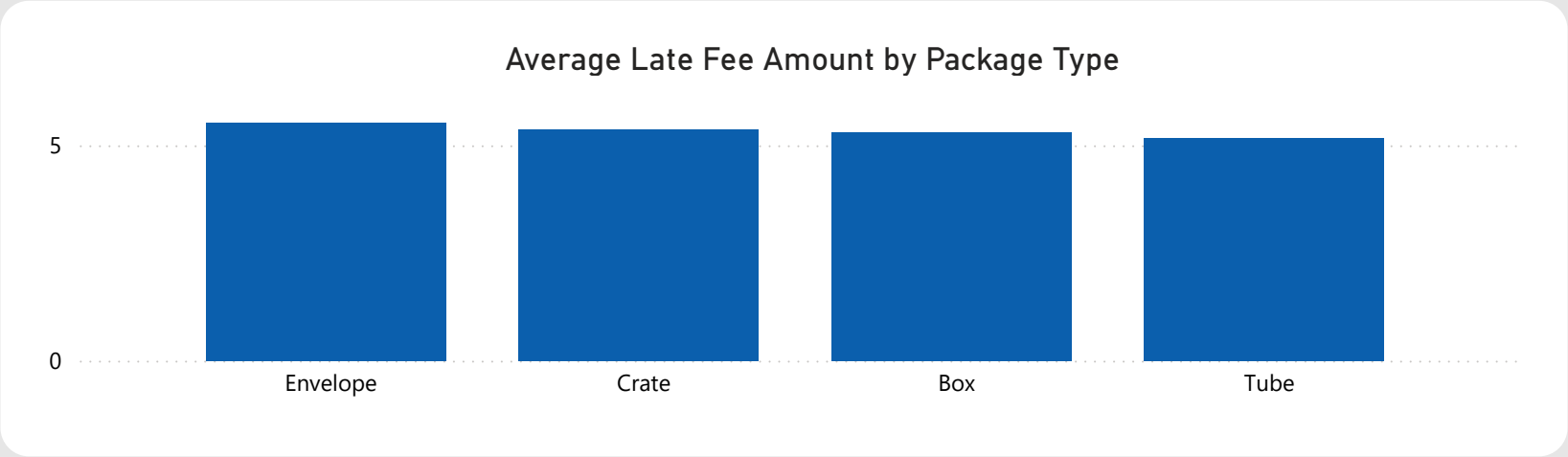
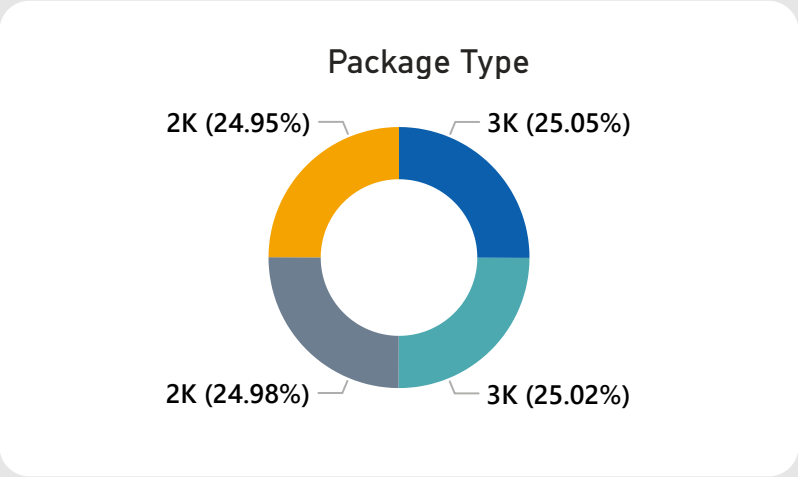
50%

Number of Shipments by Warehouse City



The Relation Between Package Weight and Shipment Cost





Package Description	Is Perishable	Is Fragile	Package Weight	Package Width	Package Length	Amount Paid	Discount Amount	Late Fee Amount
						5,379,961.30	226,762.85	3,855.34
A administration teacher unit.	Yes	Yes	30.34	74.85	18.38	140.30	13.62	0.00
A bag move.	Yes	Yes	59.61	92.38	89.18	127.24	8.81	0.00
A between ago same process.	Yes	Yes	18.61	59.15	40.61	429.70	25.94	0.00
A certainly.	No	No	4.21	93.52	40.59	562.17	37.07	0.00
A cultural through necessary.	No	No	25.41	83.67	97.77	342.63	27.44	7.38
A decide buy instead.	No	No	63.73	82.38	75.12	155.09	16.29	0.00
A he middle success.	No	No	57.36	18.78	85.03	165.32	13.35	0.00
A I positive.	No	No	7.94	23.21	96.06	0.00	7.56	4.50
A inside.	Yes	No	47.68	96.10	90.72	971.01	23.81	0.00
A land stand no.	Yes	Yes	13.58	50.93	52.74	152.06	11.45	0.00
A list politics may.	No	No	8.70	49.87	32.11	461.92	3.18	0.00
A million senior.	No	No	72.34	77.87	26.69	469.35	0.47	0.00
A miss mission.	Yes	Yes	25.49	76.78	52.97	749.70	5.43	0.00
A not eye budget.	No	Yes	40.75	53.55	60.75	827.25	50.40	0.00



Total Revenue by Warehouse ID

