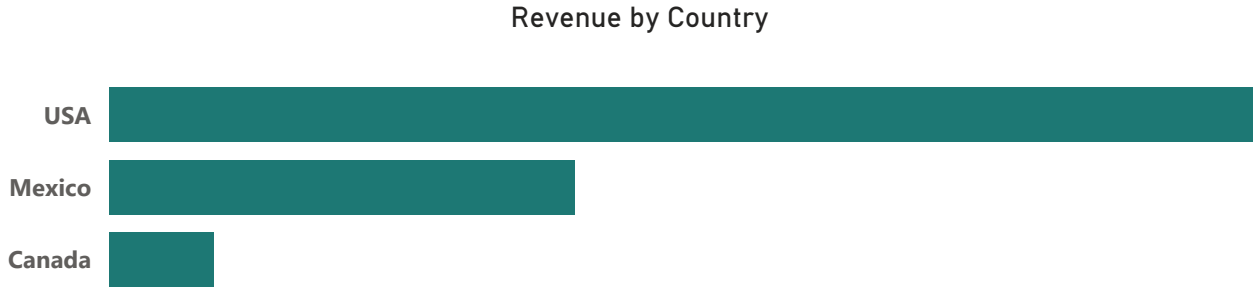
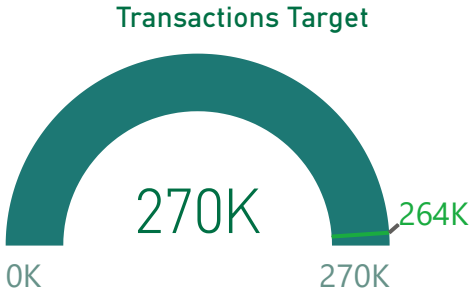
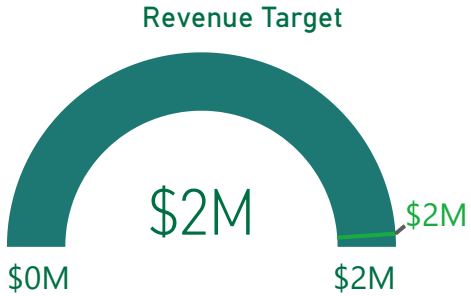
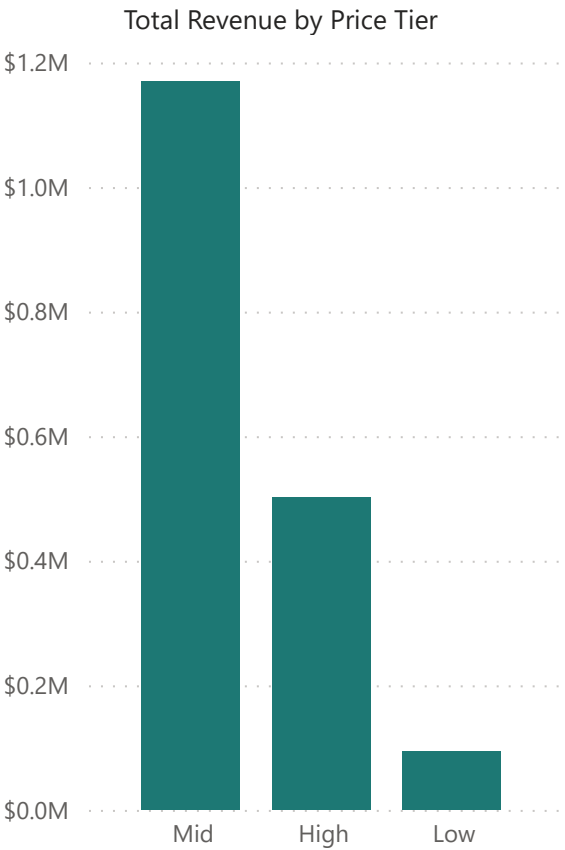


- Select all
- Canada
- Mexico
- USA





product_brand	Total Transactions	Total Revenue	Profit Margin	Total Returned
Hermanos	8,071	\$56,659	58.54%	236
Tell Tale	7,694	\$51,561	58.04%	200
Ebony	7,685	\$49,727	59.82%	189
Tri-State	7,438	\$49,348	58.90%	198
High Top	7,153	\$47,201	60.39%	190
Nationeel	6,499	\$45,385	60.47%	188
Fast	6,188	\$40,533	61.05%	177
Fort West	6,175	\$40,061	59.79%	155
Horatio	6,121	\$43,788	58.44%	209
Best Choice	6,000	\$42,738	60.60%	137
Sunset	5,856	\$34,393	60.49%	157
Red Wing	5,806	\$39,793	59.37%	169
Big Time	5,797	\$39,344	60.26%	147
Carrington	5,622	\$36,066	59.52%	129
Cormorant	5,382	\$36,580	61.52%	132
High Quality	5,323	\$40,015	60.00%	141
BBB Best	5,254	\$31,199	62.10%	126
Imagine	5,225	\$35,344	61.51%	131
Denny	5,223	\$39,696	58.07%	132
Golden	5,218	\$33,049	58.71%	127
PigTail	5,180	\$28,572	60.68%	128



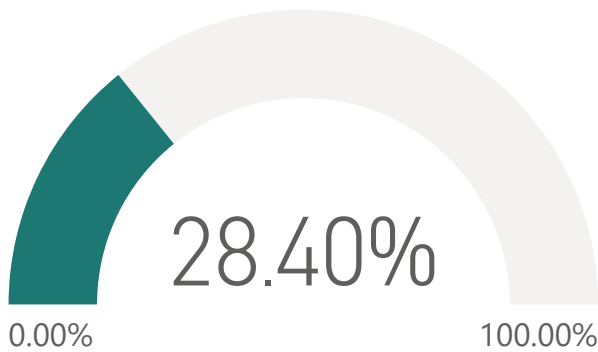
Average Retail Price:

\$2.12

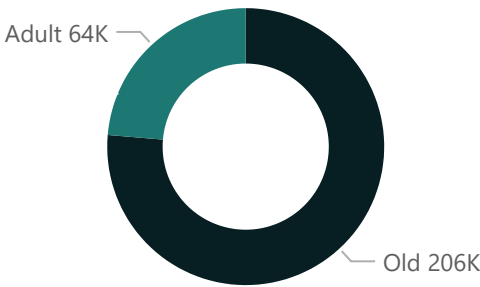
Average Product Price

\$0.85

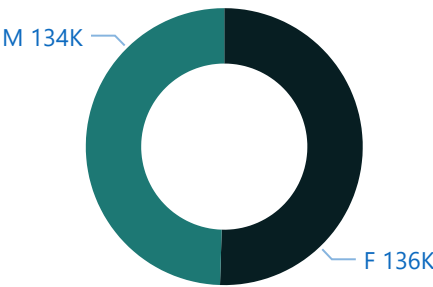
Weekend Transactions %



Total Transactions by Age Tier



Total Transactions by gender



Total Transactions by member\_card

