



\$818K

Total Revenue

21K

Total Orders

50K

Total Pizza Sold

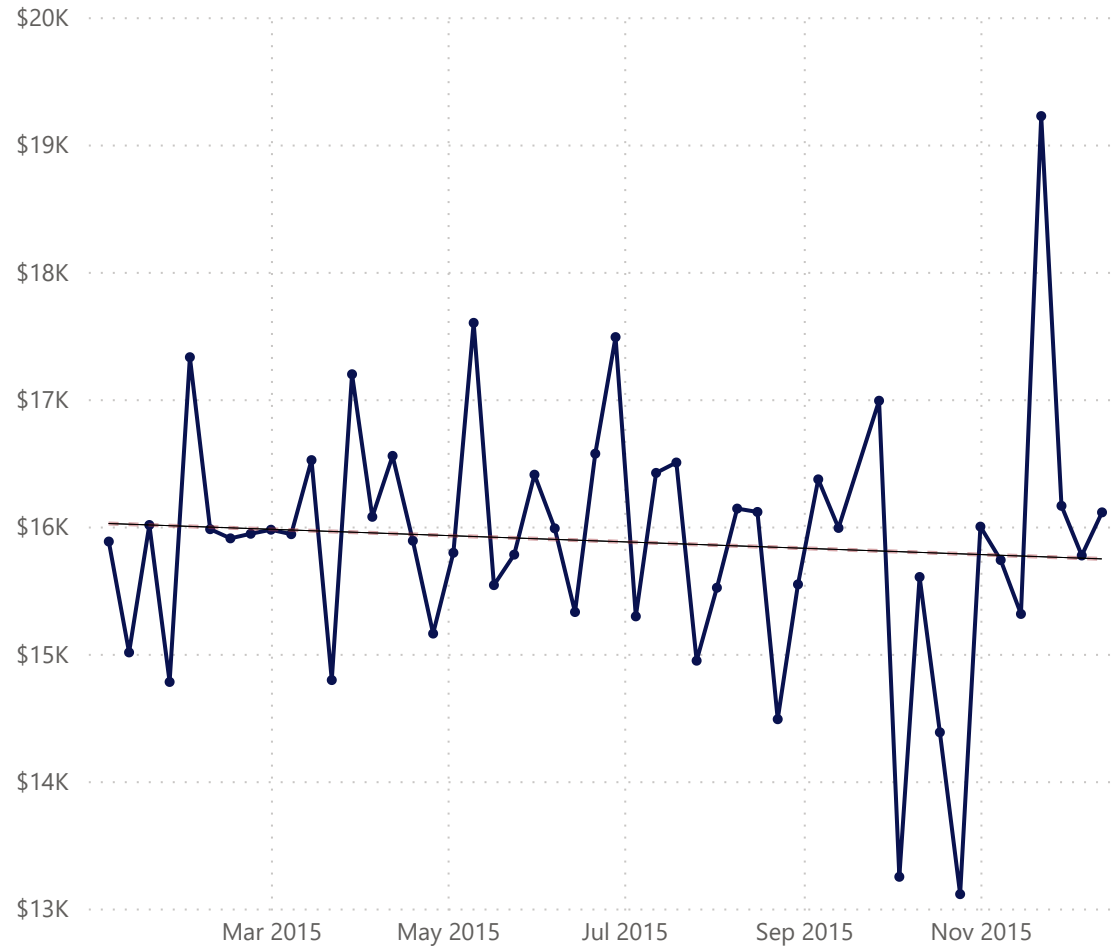
\$38.31

Average Order Value

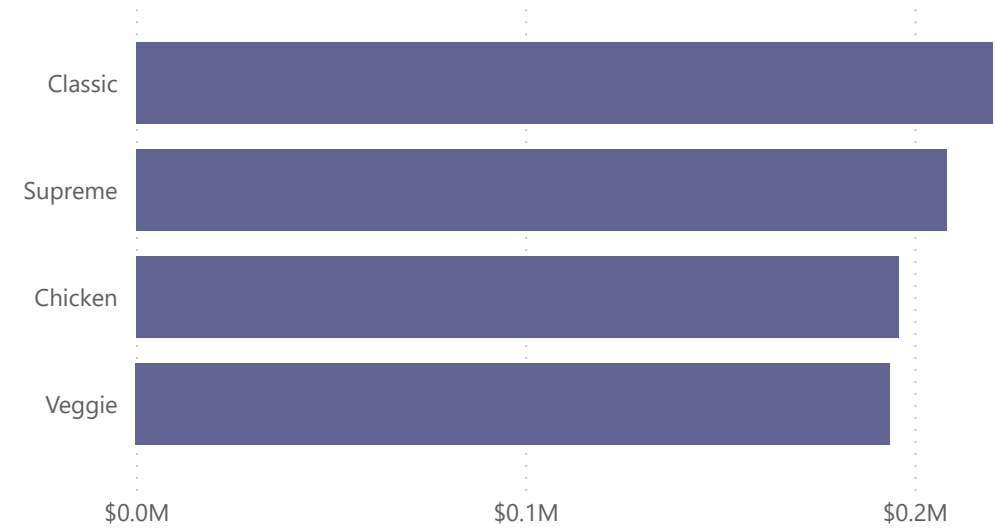
2.32

Average Pizza Per Order

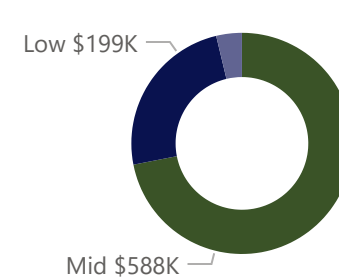
Total Revenue by Start of Week



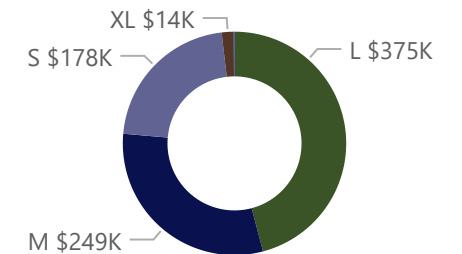
Total Revenue by Pizza Category



Total Revenue by Price Tier



Total Revenue by Pizza Size

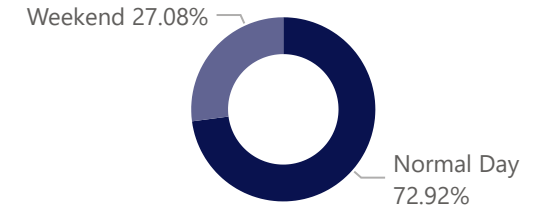




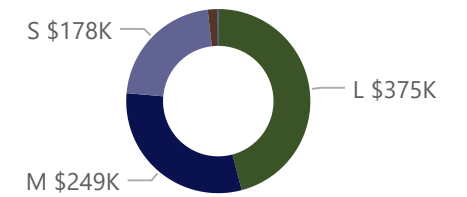
Pizza Name	Total Pizza Sold	Total Revenue
The Thai Chicken Pizza	2371	\$43,434
The Barbecue Chicken Pizza	2432	\$42,768
The California Chicken Pizza	2370	\$41,410
The Classic Deluxe Pizza	2453	\$38,181
The Spicy Italian Pizza	1924	\$34,831
The Southwest Chicken Pizza	1917	\$34,706
The Italian Supreme Pizza	1884	\$33,477
The Hawaiian Pizza	2422	\$32,273
The Four Cheese Pizza	1902	\$32,266
The Sicilian Pizza	1938	\$30,941
The Pepperoni Pizza	2418	\$30,162
The Big Meat Pizza	1914	\$22,968

Pizza Name	Total Pizza Sold	Total Revenue
The Brie Carre Pizza	490	\$11,589
The Green Garden Pizza	997	\$13,956
The Spinach Supreme Pizza	950	\$15,278
The Mediterranean Pizza	934	\$15,361
The Spinach Pesto Pizza	970	\$15,596
The Calabrese Pizza	937	\$15,934
The Italian Vegetables Pizza	981	\$16,019
The Soppresata Pizza	961	\$16,426
The Chicken Pesto Pizza	973	\$16,702
The Chicken Alfredo Pizza	987	\$16,900
The Pepperoni, Mushroom, and Peppers Pizza	1359	\$18,835
The Napolitana Pizza	1464	\$24,087

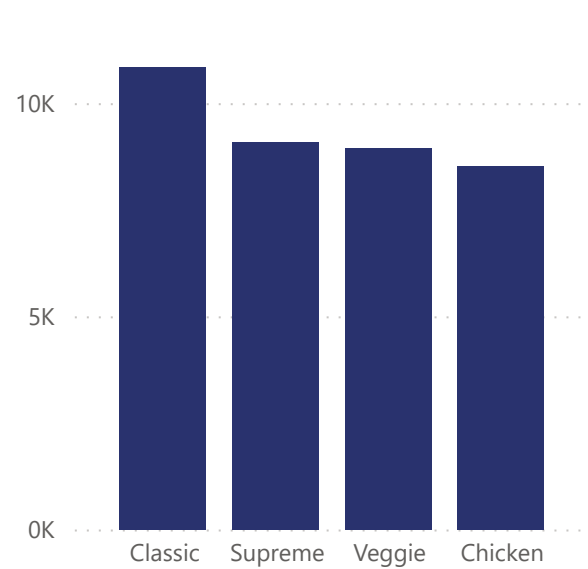
Total Orders by Weekend



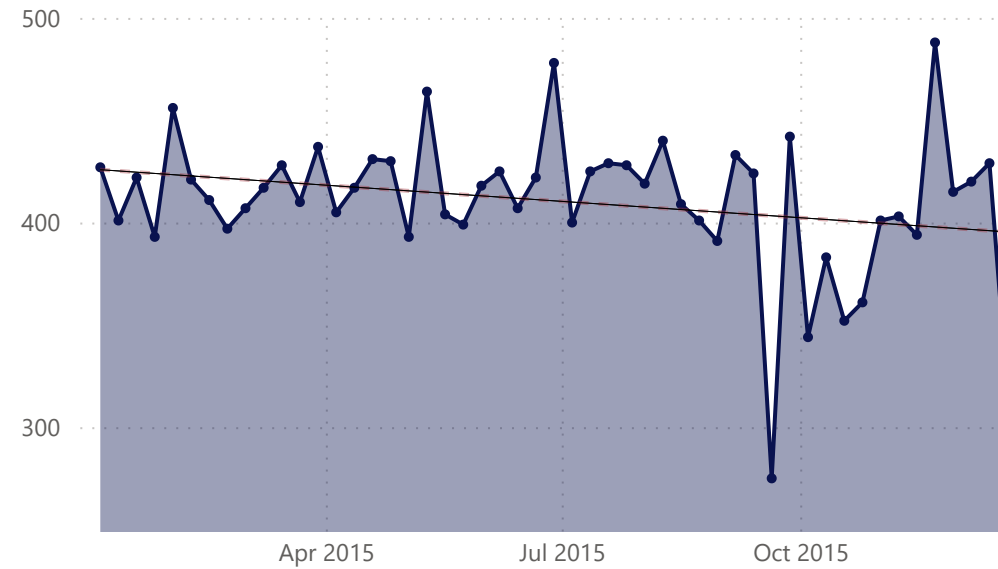
Total Revenue by Pizza Size



Total Orders by pizza_category



Total Orders by Start of Week



Total Orders by pizza_size

