

Pizza Store Report



Summary

Details

Filter by Month



All



Filter by Pizza Category

All



\$818K

Total Revenue

21K

Total Orders

50K

Total Pizza Sold

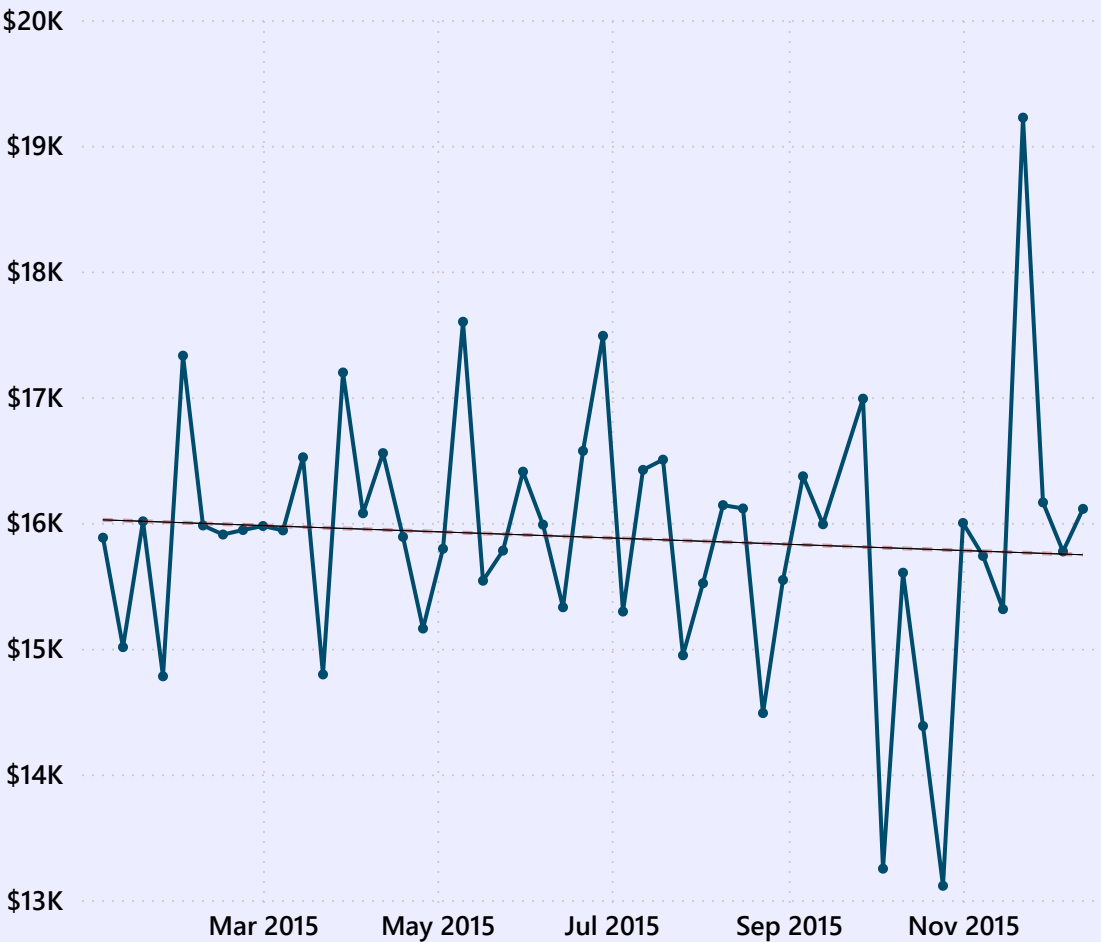
\$38.31

Average Order Value


2.32

Average Pizza Per Order

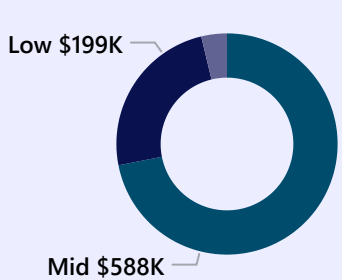
Total Revenue by Start of Week



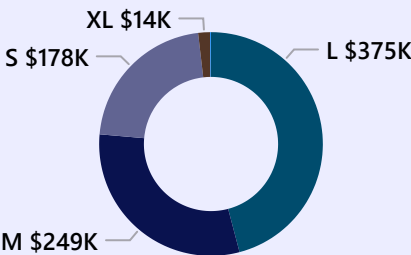
Total Revenue by Pizza Category



Total Revenue by Price Tier



Total Revenue by Pizza Size



Pizza Store Report



Summary

Details

Filter by Month



All



Filter by Pizza Category

All



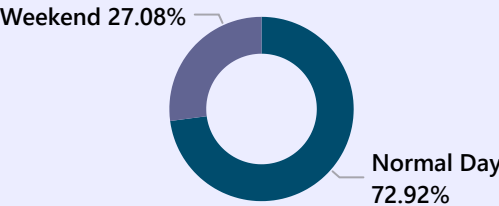
Top 12 Pizza by Revenue

Pizza Name	Total Pizza Sold	Total Revenue
The Thai Chicken Pizza	2371	\$43,434
The Barbecue Chicken Pizza	2432	\$42,768
The California Chicken Pizza	2370	\$41,410
The Classic Deluxe Pizza	2453	\$38,181
The Spicy Italian Pizza	1924	\$34,831
The Southwest Chicken Pizza	1917	\$34,706
The Italian Supreme Pizza	1884	\$33,477
The Hawaiian Pizza	2422	\$32,273
The Four Cheese Pizza	1902	\$32,266
The Sicilian Pizza	1938	\$30,941
The Pepperoni Pizza	2418	\$30,162
The Big Meat Pizza	1914	\$22,968

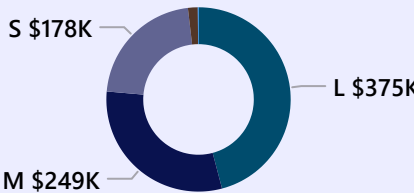
Top 12 Pizza by Sales

Pizza Name	Total Pizza Sold	Total Revenue
The Classic Deluxe Pizza	2453	\$38,181
The Barbecue Chicken Pizza	2432	\$42,768
The Hawaiian Pizza	2422	\$32,273
The Pepperoni Pizza	2418	\$30,162
The Thai Chicken Pizza	2371	\$43,434
The California Chicken Pizza	2370	\$41,410
The Sicilian Pizza	1938	\$30,941
The Spicy Italian Pizza	1924	\$34,831
The Southwest Chicken Pizza	1917	\$34,706
The Big Meat Pizza	1914	\$22,968
The Four Cheese Pizza	1902	\$32,266
The Italian Supreme Pizza	1884	\$33,477

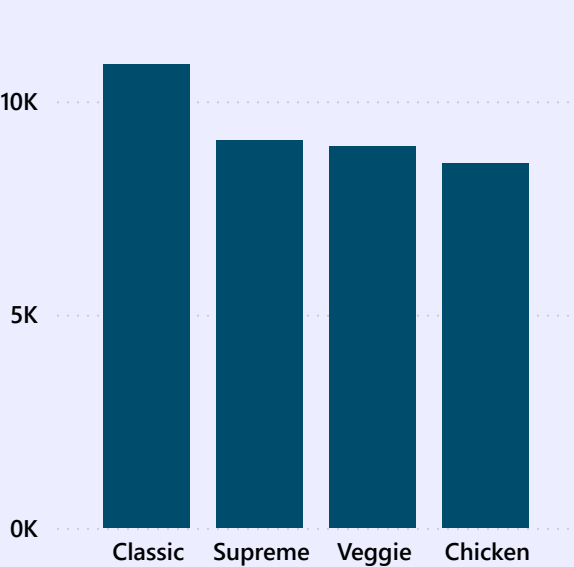
Total Orders by Weekend



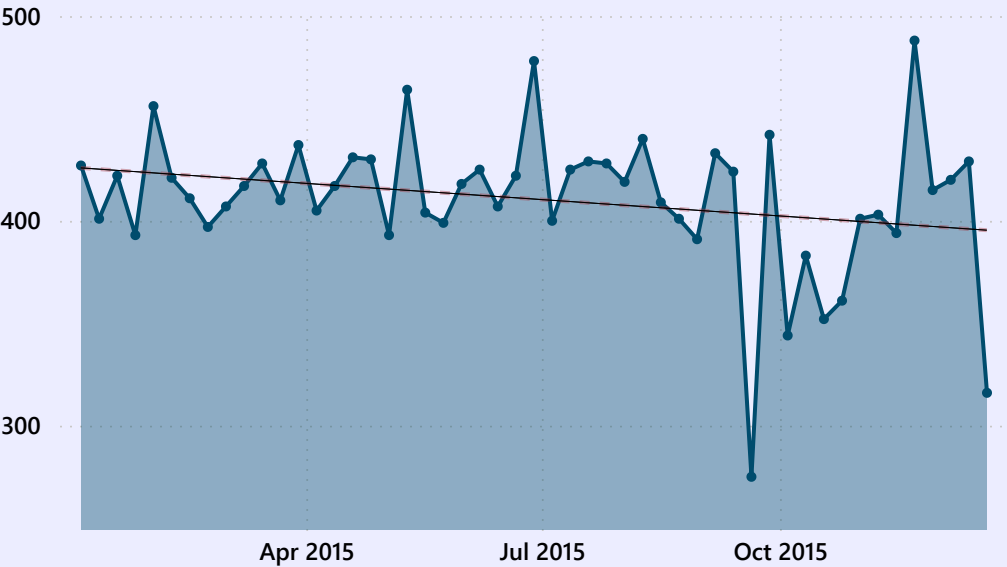
Total Revenue by Pizza Size



Total Orders by pizza_category



Total Orders by Start of Week



Total Orders by pizza_size

