



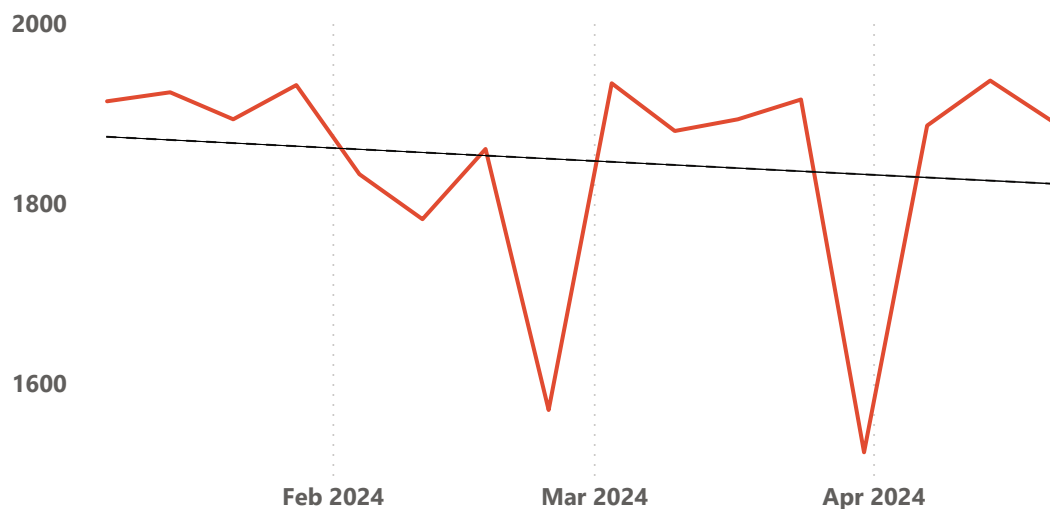
7.9K
Average Customers Per Month

\$23.4
Average Ticket Price

13.2%
Delayed Rate

3.5%
Refund Rate

Total Trips By Week

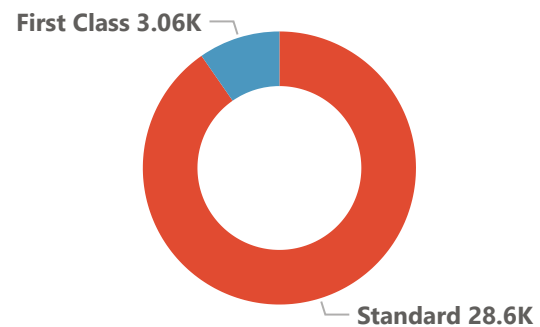


We see an outlier on the week of 25/2 and 31/2 because of Holidays (Good Friday and Easter Monday)

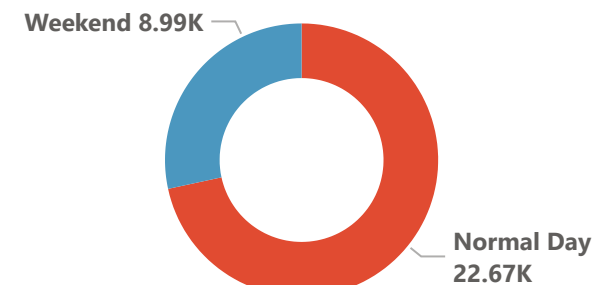
- Select all
- Birmingham New Street
- Manchester Piccadilly
- Reading
- York



Types of Tickets



Average customers

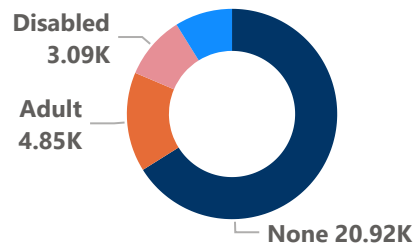


\$20.7
Average Standard Ticket Price

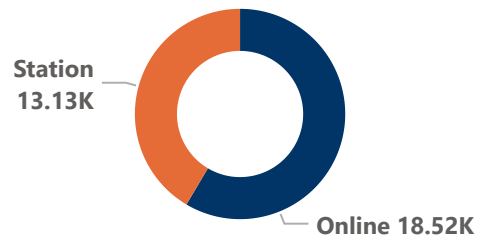
\$48.9
Average First Class Ticket Price



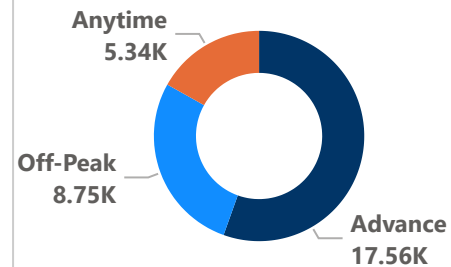
Types of Railcard Orderd



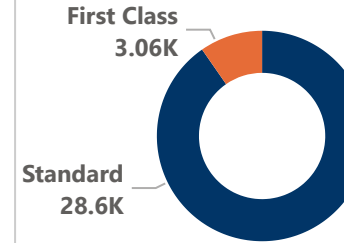
Purchase Type



Ticket Type Ordered

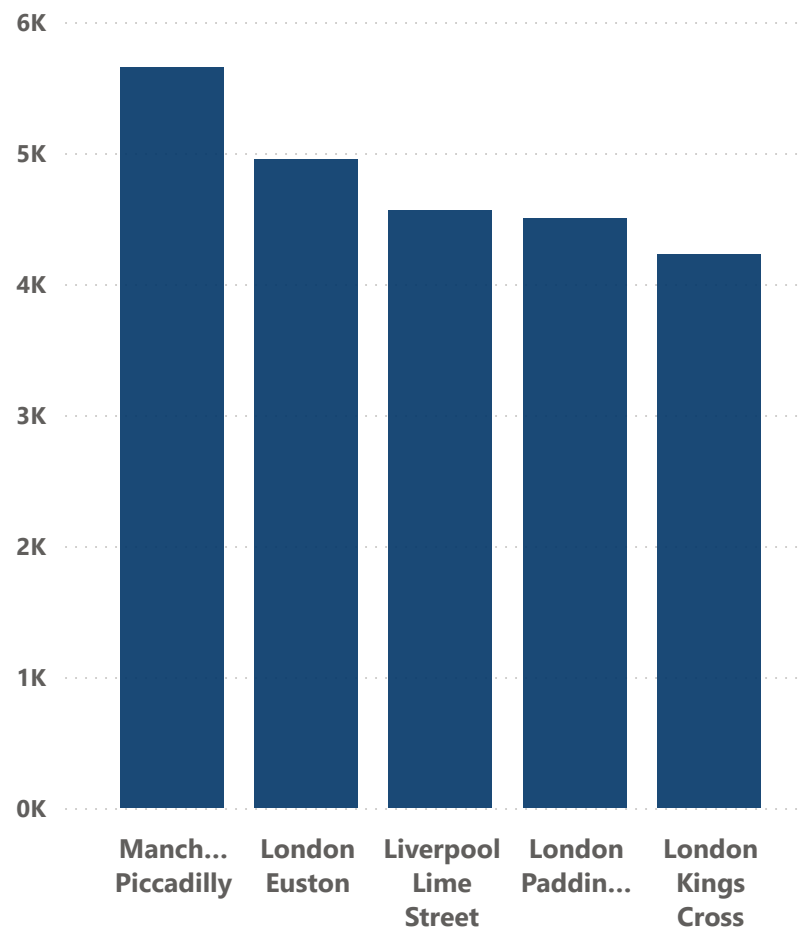


Ticket Class



Start of Week Journey	Total Trips	Delayed Rate	Refund Rate
4/28/2024	812	13.67%	3.45%
12/31/2023	1281	12.18%	3.75%
3/31/2024	1523	13.53%	3.02%
2/25/2024	1570	14.20%	3.12%
2/11/2024	1782	13.08%	3.54%
2/4/2024	1832	11.03%	2.95%
2/18/2024	1860	12.47%	3.49%
3/10/2024	1880	14.79%	3.83%
4/7/2024	1886	13.41%	3.39%
4/21/2024	1890	12.65%	3.76%
1/21/2024	1893	11.52%	3.70%
3/17/2024	1893	11.99%	4.33%
1/7/2024	1913	12.44%	3.40%
3/24/2024	1915	13.79%	3.50%
1/14/2024	1923	14.09%	3.28%
1/28/2024	1931	14.50%	3.83%
3/3/2024	1933	15.73%	3.62%
4/14/2024	1936	12.24%	3.46%
Total	31653	13.18%	3.53%

Top 5 Stations by Number of Departure Stations



Top 5 Stations by Number of Arrival Destination

