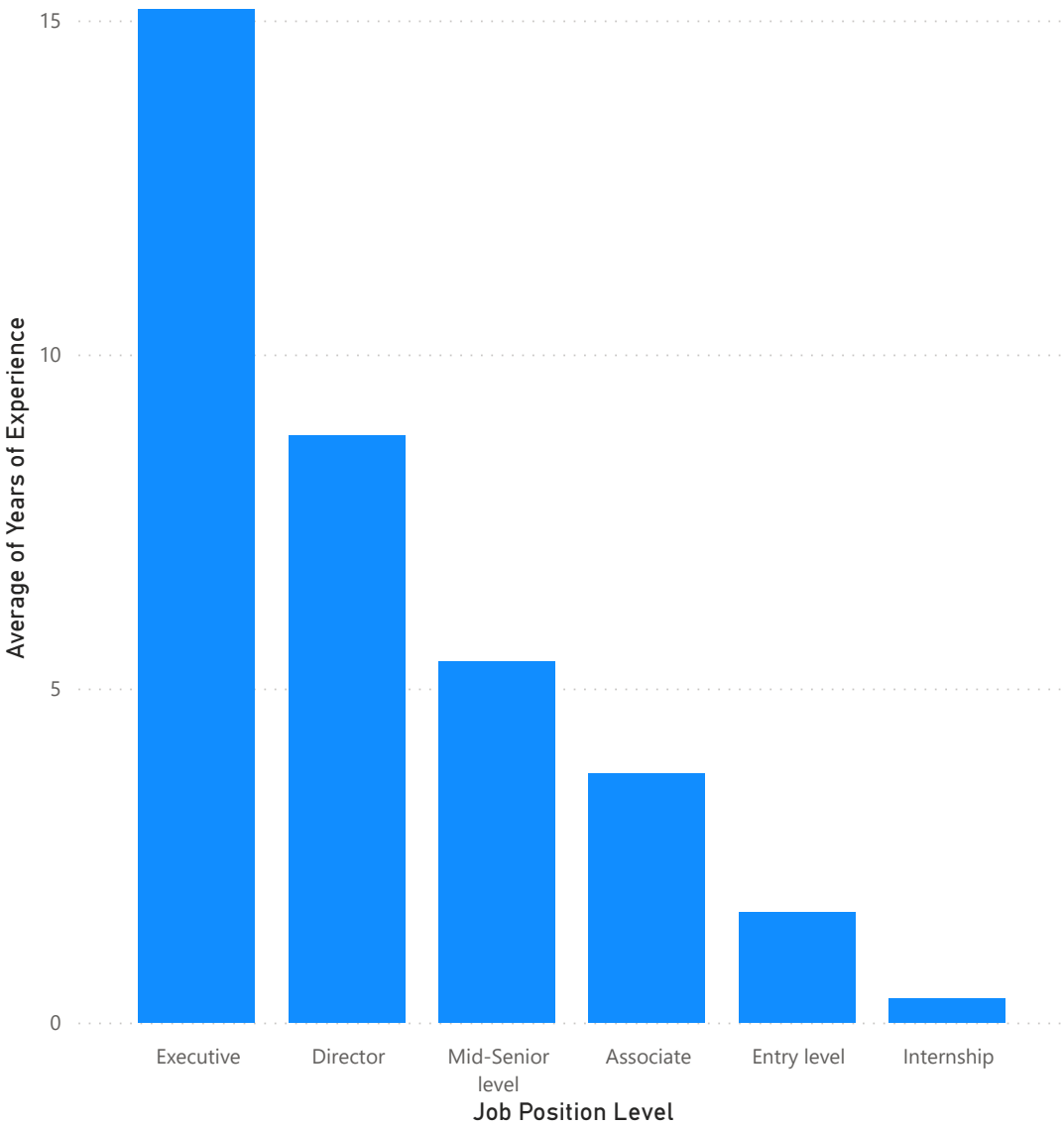
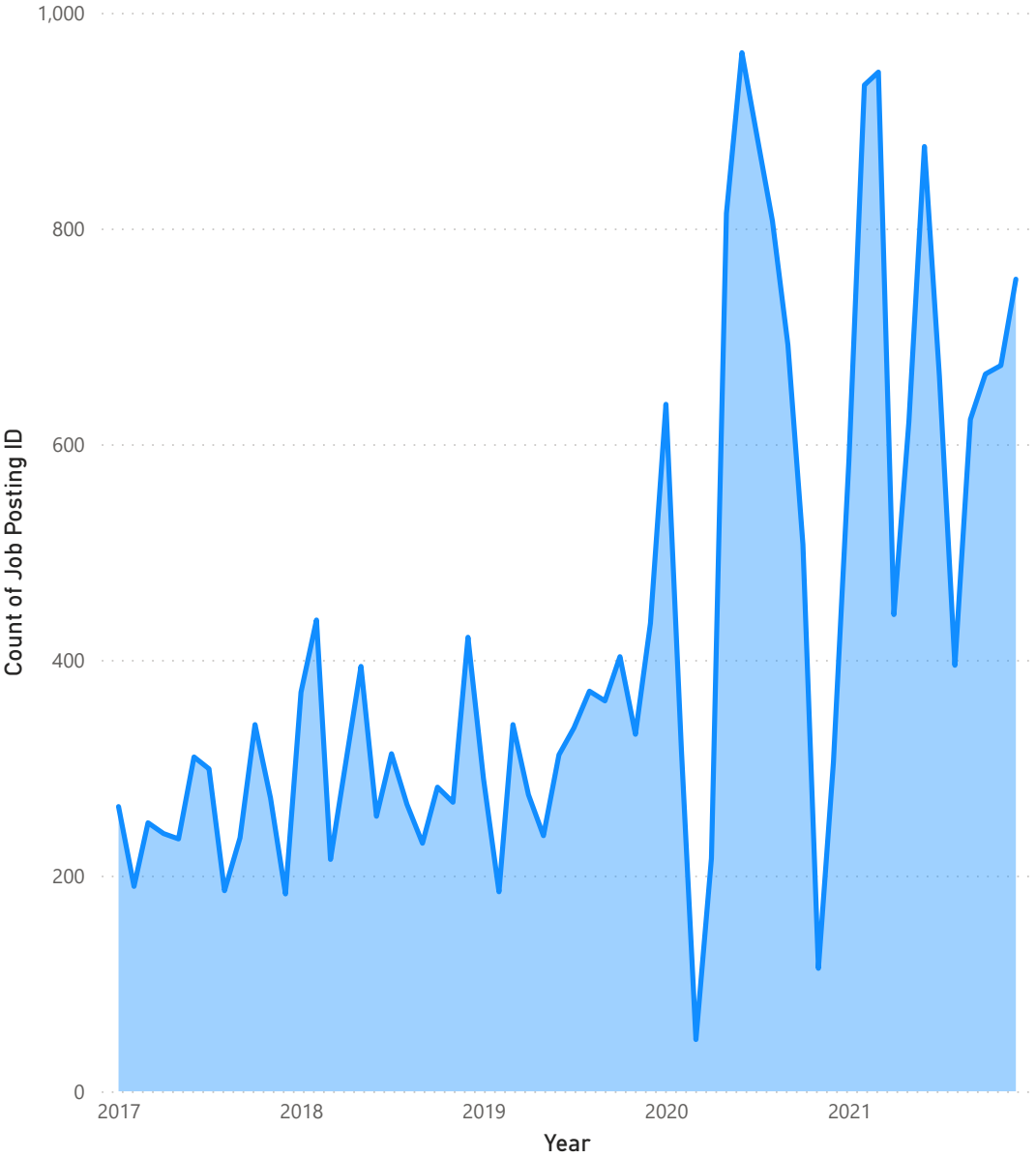


Average of Years of Experience and First Job Skills by Job Position Level



Count of Job Posting ID by Year, Quarter and Month

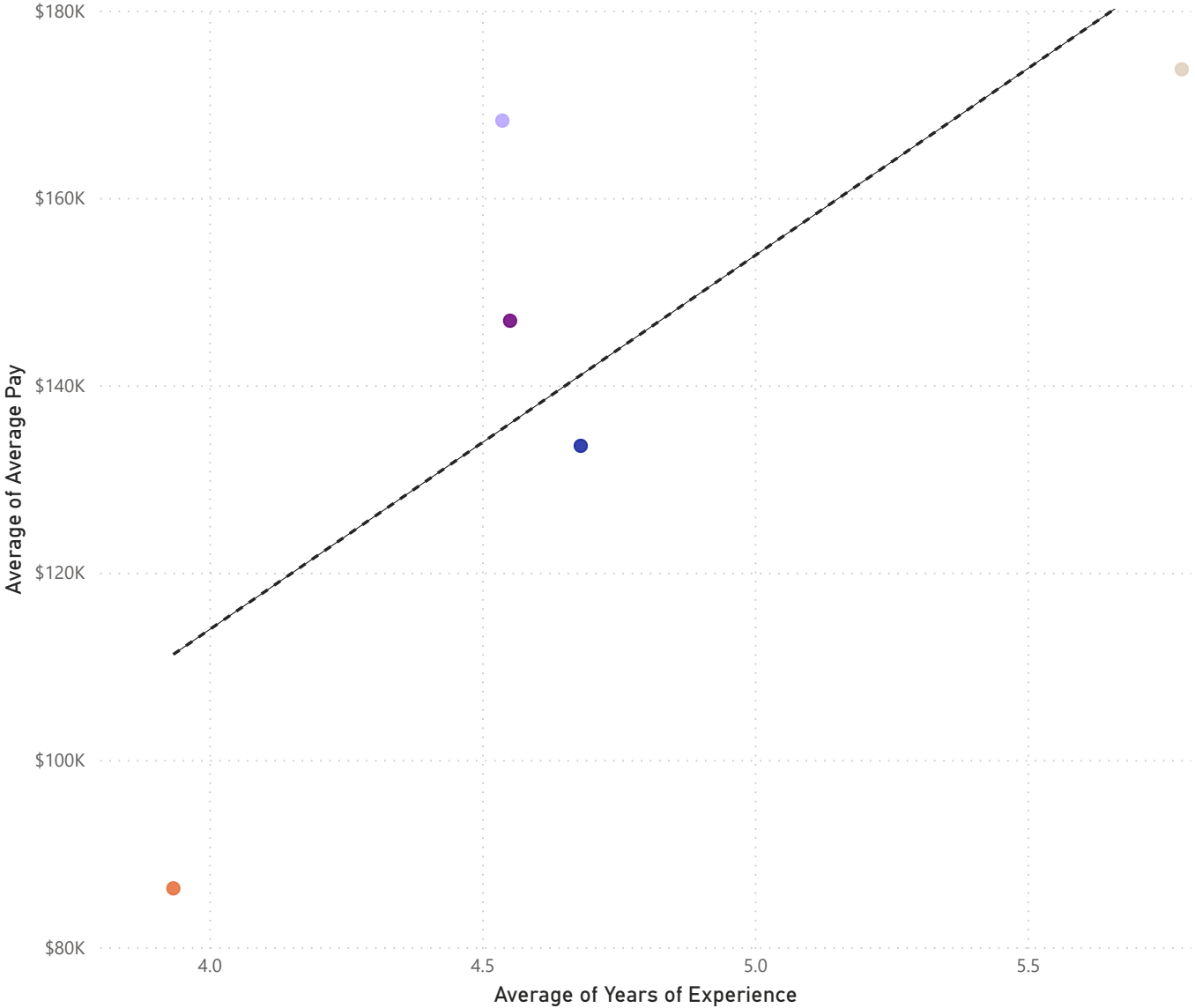


[illegible]

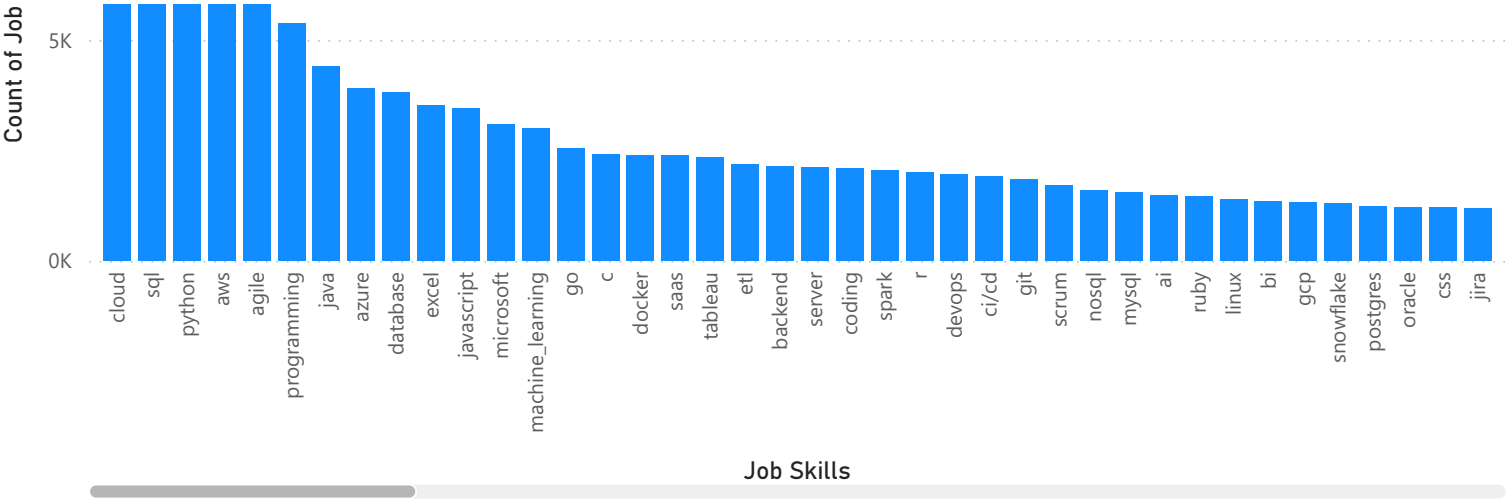
- ☐ Analytics E...
- ☐ Analytics ...
- ☐ Business A...
- ☐ Business C...
- ☐ Business In...
- ☐ Business In...
- ☐ Business Pr...
- ☐ Business Sy...
- ☐ Compensat...
- ☐ Complianc...
- ☐ Complianc...
- ☐ Credit Anal...
- ☐ Data Analyst
- ☐ Data Archit...
- ☐ Data Engin...
- ☐ Data Infr...
- ☐ Data Qualit...
- ☐ Data Scien...
- ☐ Data Scien...
- ☐ Data Scient...
- ☐ Data Ware...
- ☐ Database E...
- ☐ Developer
- ☐ Devops En...
- ☐ Digital Ana...
- ☐ Financial A...
- ☐ Financial Pl...
- ☐ Full Stack E...
- ☐ Machine Le...
- ☐ Marketing ...
- ☐ Network A...
- ☐ Operations...
- ☐ Operations...
- ☐ Pricing Ana...
- ☐ Product An...
- ☐ Product M...

Average of Years of Experience and Average of Average Pay by Job Title

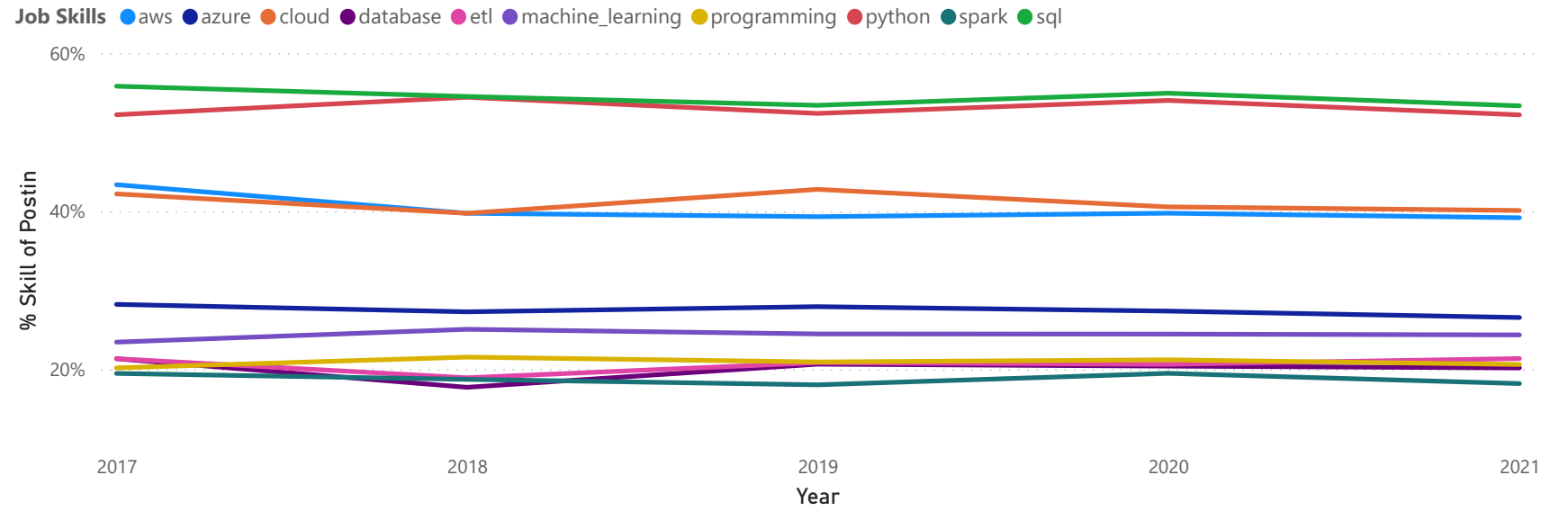
Job Title ● Data Analyst ● Data Engineer ● Data Science Manager ● Data Scientist ● Machine Learning Engineer



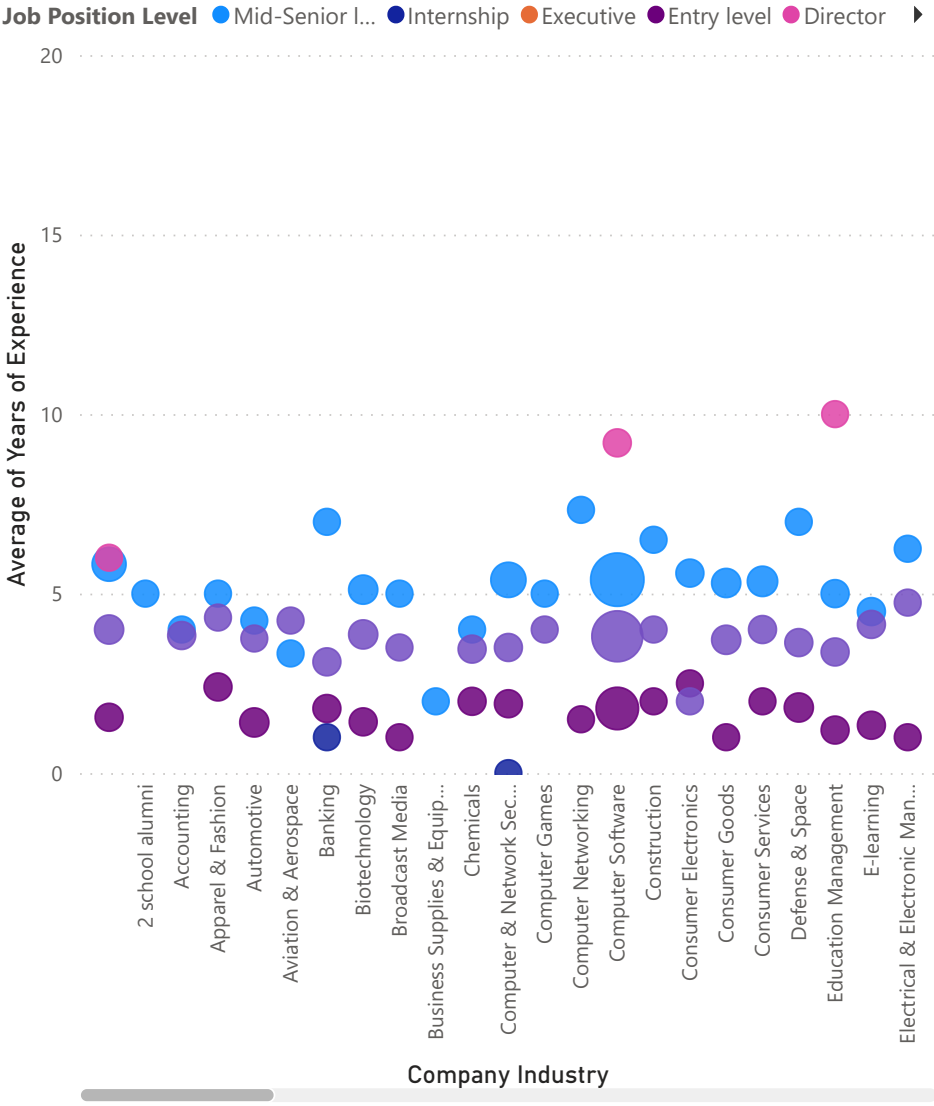
Job Skills	Analytics Engineer	Analytics Manager	Business Analyst	Business Consultant	Business Intelligence Analyst	Business Intelligence
agile	0.03%		0.51%		0.01%	
agile/scrum	0.00%		0.02%			
ai	0.00%		0.04%		0.00%	
ai/ml			0.00%			
airflow	0.02%				0.00%	
ajax	0.00%		0.00%			
alteryx	0.00%		0.01%	0.00%	0.01%	
apache	0.00%		0.00%			
asp.net			0.00%			
atlassian			0.01%		0.00%	
aurora	0.00%		0.00%		0.00%	
aws	0.02%		0.02%	0.00%	0.01%	
azure	0.00%		0.02%		0.01%	
backend	0.00%		0.01%		0.00%	
back-end	0.00%		0.00%			
bash	0.00%					
bi	0.02%	0.00%	0.07%		0.06%	
bigquery	0.01%		0.00%		0.00%	
Total	0.76%	0.11%	3.68%	0.20%	0.87%	



% Skill of Postin by Year and Job Skills



Average of Years of Experience, Posting Count and First Company Name by Job Position Level and Company Industry



Company Industry	Company Name	Posting Count	Job Position Level
		1	Mid-Senior level
	ActivTrak	1	Mid-Senior level
	Affinity Talent Group	1	Director
	AIM Consulting	1	Mid-Senior level
	AIISTEM, California	1	Mid-Senior level
	Arete Global - Recruiting Excellence	2	Entry level
	Aurora Insight	1	Associate
	Beacon Hill Staffing Group	1	Associate
	Beyond Limits	1	Mid-Senior level
	Bluetree Network	1	Mid-Senior level
	Career Techniques Inc.	1	Mid-Senior level
	ClubReady	1	Associate
	Coda Search	4	Associate
	Customer of K2 Partnering	2	Mid-Senior level
	Dahl Consulting	1	Associate
	Data Warehouse Labs Inc	1	Mid-Senior level
	Disney	1	Mid-Senior level
	DISYS	1	Mid-Senior level
	Dumpa Consulting	1	Mid-Senior level
	Endeavor Staffing, LLC	1	Mid-Senior level
	ENIN System Inc	1	Mid-Senior level
	Envision LLC	1	Mid-Senior level
	ERP Suites	1	Associate
	ettain group	1	Mid-Senior level
	Fidelity Investments	1	Mid-Senior level
	Fladger Associates	1	Associate
	FLEXTON BUSINESS SOLUTIONS PRIVATE LIMITED	1	Mid-Senior level
	Forside Financial	1	Associate
	Fortune 10 Health Innovation	1	Mid-Senior level
	Fusion It ClientDeveloper	1	Mid-Senior level
	Glenmont Group	1	Mid-Senior level
Total		9556	


DATASEARCH

Data Science Job Market Insights

Select a dashboard to view



Jobs



Skills



Company

DATA SEARCH

Job Title

All

Job Position Level

Entry level

Company Name

All

Company Size

All

Company Industry

All

Job Posting Date

1/1/2017 12/31/2021



Data Science Job Market Insights

Jobs Overview

4133

Posting Count

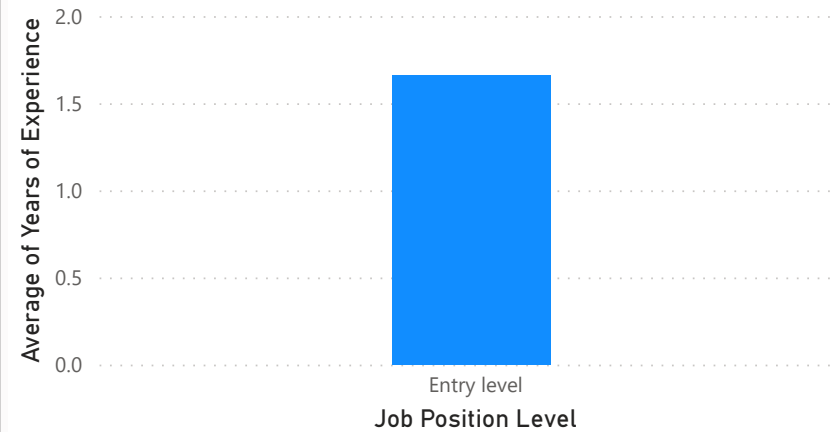
1.66

Average of Years of Experience



Home

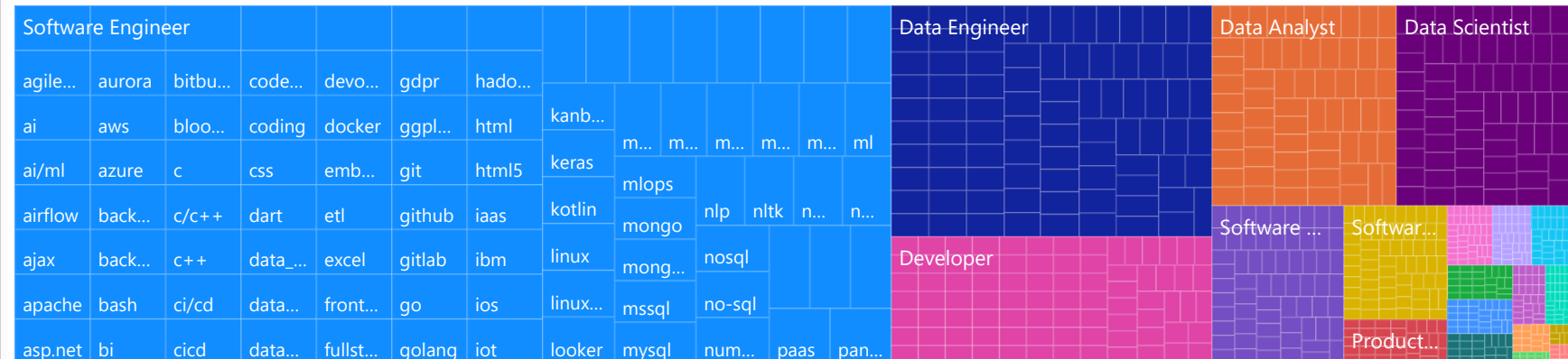
Average of Years of Experience and First Job Skills by Job Position Level



Count of Job Posting ID by Year, Quarter and Month



Count of Job Title, Skill Count and First Job Position Level by Job Title and Job Skills



DATA SEARCH

Job Title

All

Job Position Level

Entry level

Company Name

All

Company Size

All

Company Industry

All

Job Posting Date

1/1/2017 12/31/2021

Data Science Job Market Insights

skills Overview

153

Count of Job Skills

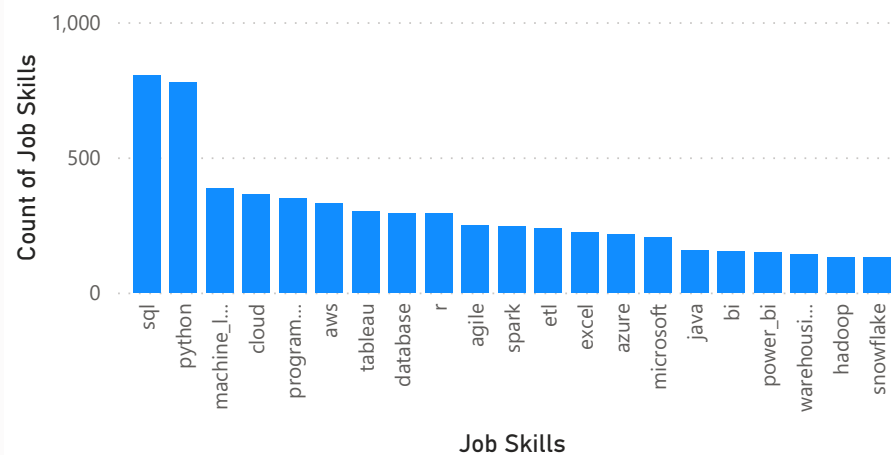
1179

Count of Job Posting ID

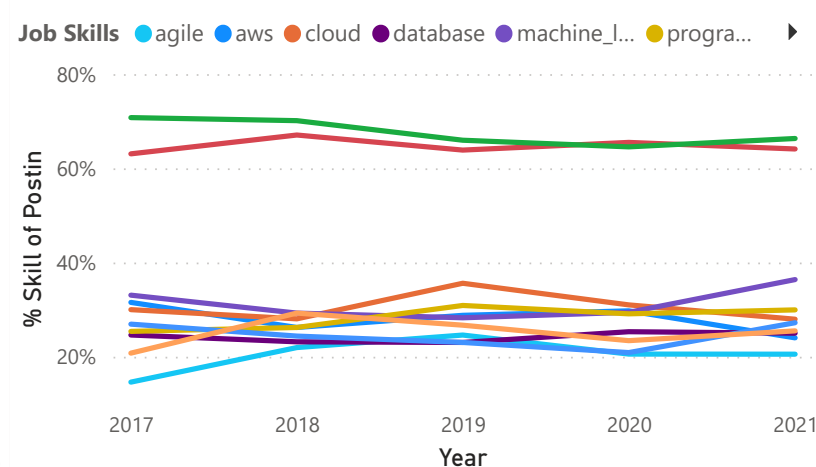


Home

Skill Count by Job skills



% Skill of Postin by Year and Job Skills



Job Skills	Business Analyst	Data Analyst	Data Architect	Data Engineer	Data Scientist	Machine Learning Engineer	Research Scientist	Total
agile	30.77%	9.67%		33.61%	9.63%	30.30%		20.75%
agile/scrum	3.85%			1.03%		9.09%		0.83%
ai		3.93%		5.15%	9.63%	30.30%	100.00%	6.47%
ai/ml	1.92%			0.21%	1.33%			0.50%
airflow		2.42%		20.41%	3.99%	18.18%		10.37%
alteryx	1.92%	1.81%		2.47%	0.66%			1.74%
apache		0.30%		10.10%	1.00%	6.06%		4.56%
asp.net				0.21%				0.08%
atlassian				0.21%				0.08%
aurora		0.30%		1.65%				0.75%
Total	275.00%	545.62%	800.00%	1137.11%	762.46%	915.15%	100.00%	836.35%

DATA SEARCH

Job Title

All

Job Position Level

Entry level

Company Name

All

Company Size

All

Company Industry

All

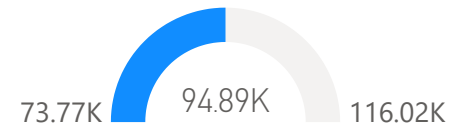
Job Posting Date

1/1/2017 12/31/2021

Data Science Job Market Insights

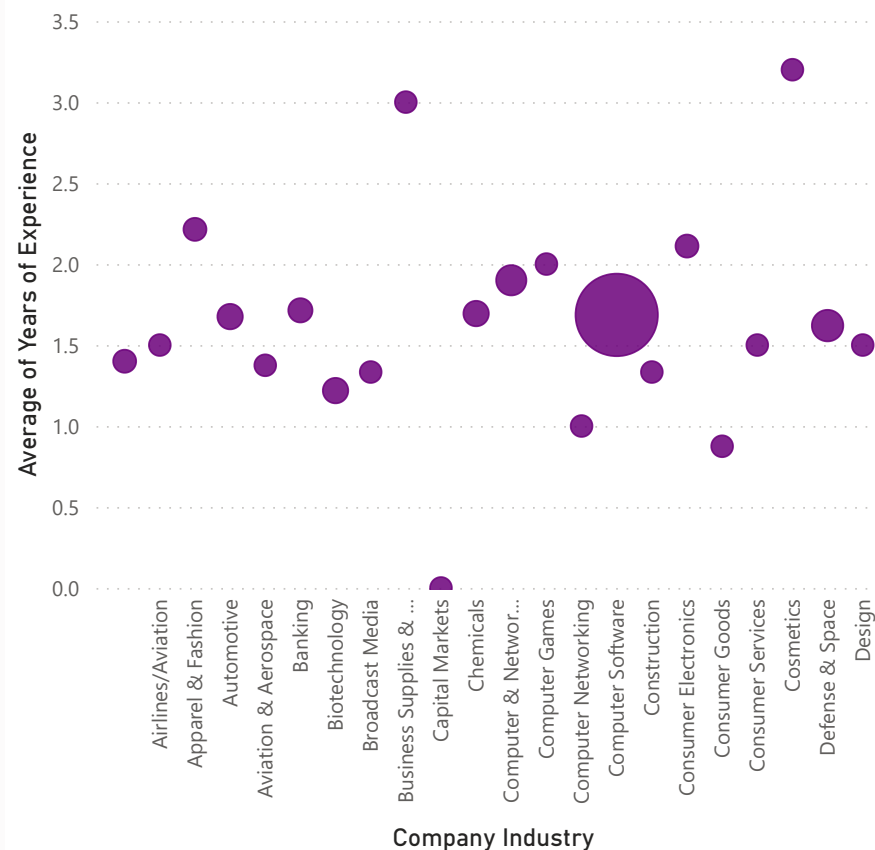
Company Overview

Average of Average Pay, Average of Minimum Pay and Average of Maximum Pay



Home

Average of Years of Experience, Posting Count and First Company Name by Job Position Level and Company Industry



Company Industry	Company Name	Posting Count	Job Position Level
Health, Wellness & Fitness		1	Entry level
Hospital & Health Care		1	Entry level
Information Technology & Services		3	Entry level
Insurance		8	Entry level
Staffing & Recruiting		20	Entry level
Staffing & Recruiting	#twiceasnice Recruiting	4	Entry level
Hospital & Health Care	°Nomad Health	1	Entry level
Information Technology & Services	0x Labs	1	Entry level
Information Technology & Services	1010data	1	Entry level
Computer & Network Security	1Password	1	Entry level
Information Services	211 LA COUNTY	2	Entry level
Staffing & Recruiting	24 Seven Talent	1	Entry level
Total		4133	