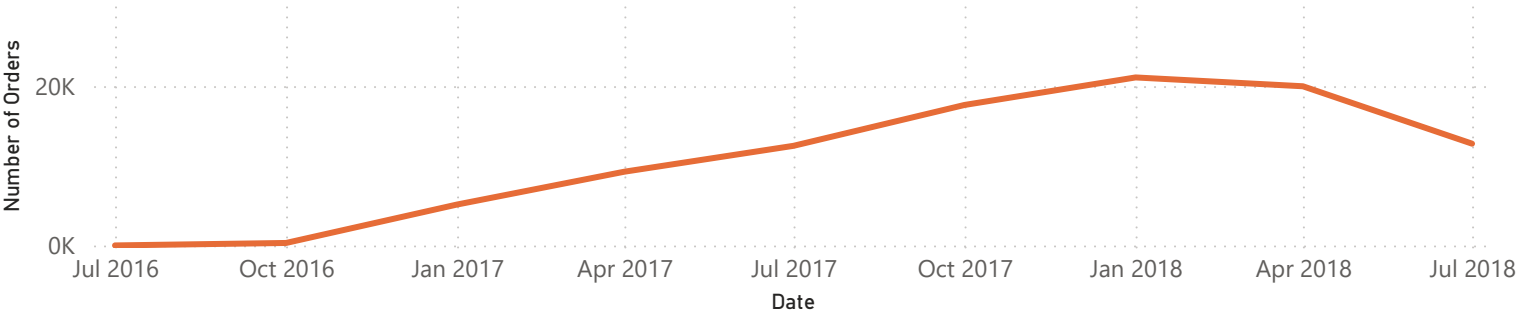


Number of Orders per Quarter



Pick a City

- ☐ abadia de goias
- ☐ afonso claudio
- ☐ aguas claras df
- ☐ alambari
- ☐ alfenas
- ☐ almirante tamandare

Number of Sellers

3095

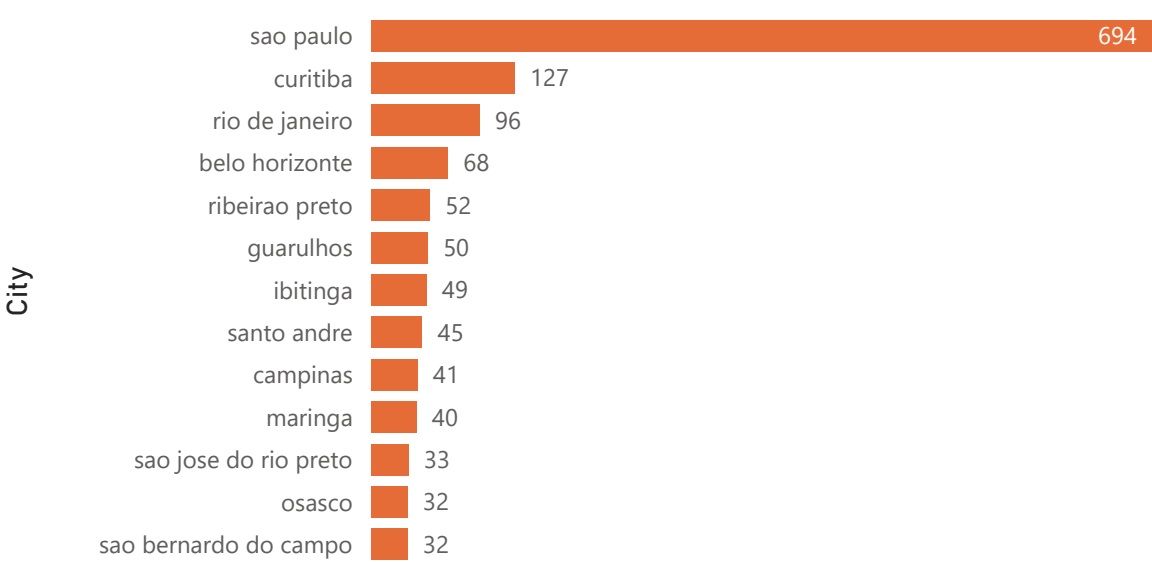
Number of Orders

98.67K

Average Delivery Days

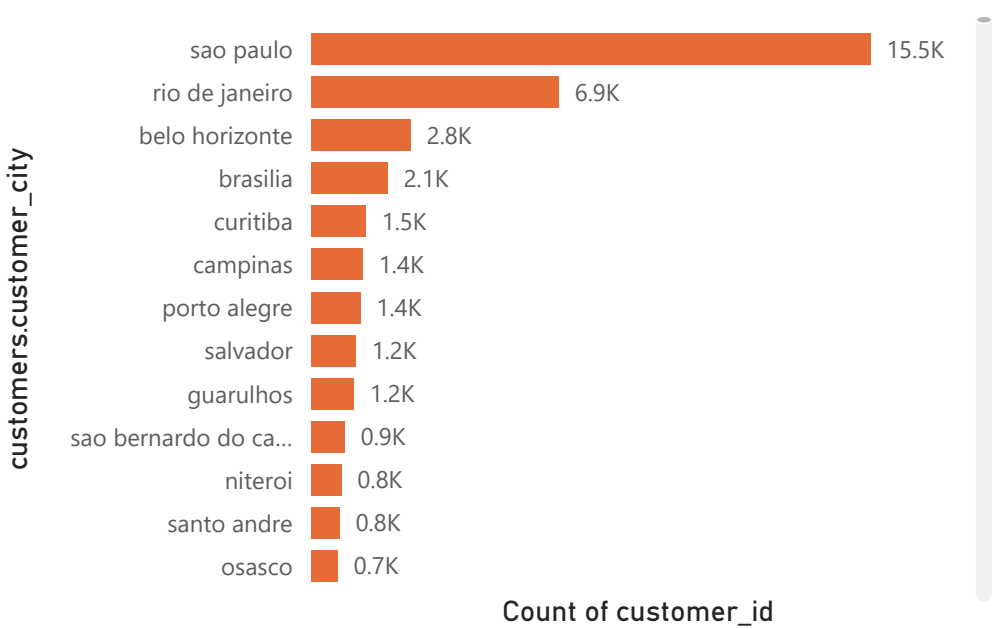
12.48

Number of Sellers Per City



product_category	Average of price	Average of freight_price
agro_industry_and_commerce	342.12	27.56
air_conditioning	185.27	22.72
art	115.80	19.35
arts_and_craftmanship	75.58	15.42
audio	139.25	15.69
auto	139.96	21.88
baby	134.34	22.30
bed_bath_table	93.30	18.42
books_general_interest	84.73	16.63
books_imported	77.33	12.83
books_technical	71.52	16.04
cds_dvds_musicals	52.14	16.07
christmas_supplies	57.52	21.11
cine_photo	96.30	17.45
computers	1,098.34	48.45
computers_accessories	116.51	18.82
consoles_games	138.49	17.44
construction_tools_construction	155.73	22.23
construction_tools_lights	135.13	24.95
construction_tools_safety	208.99	20.20

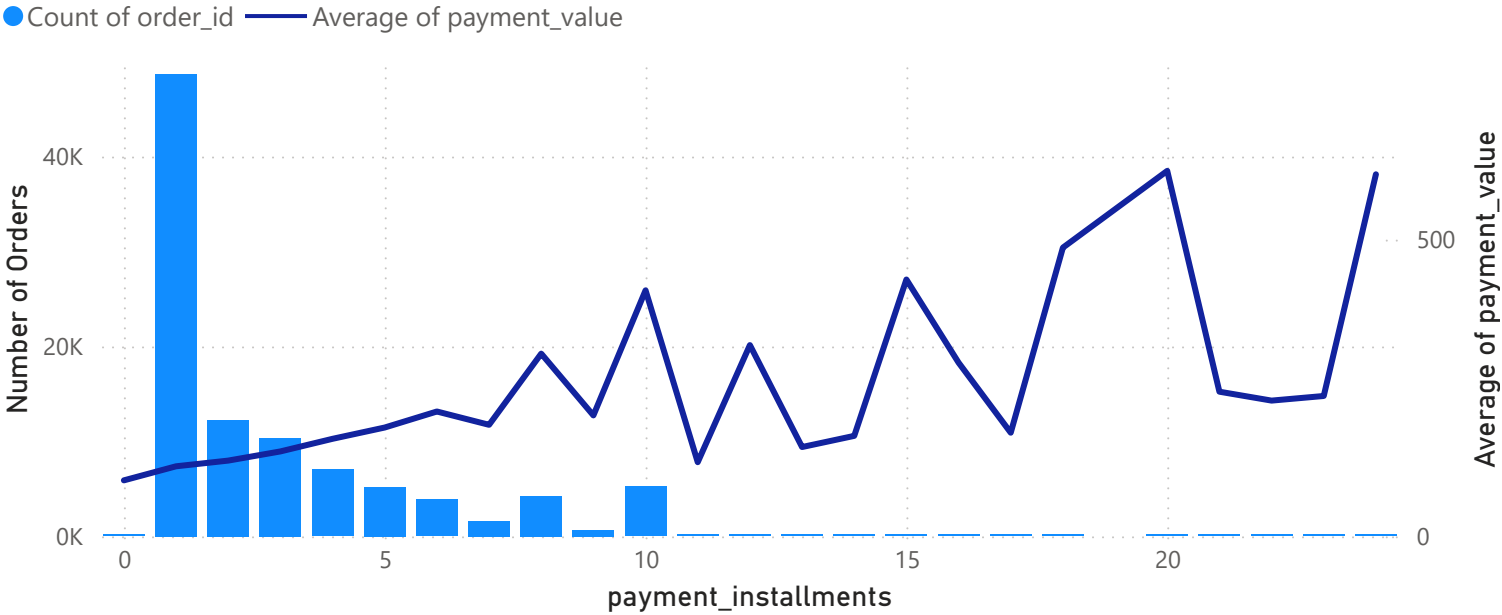
Customers by City



Pick a Category

- ☐ agro_industry_and_commerce
- ☐ air_conditioning
- ☐ art
- ☐ arts_and_craftmanship
- ☐ audio
- ☐ auto
- ☐ baby
- ☐ bed_bath_table
- ☐ books_general_interest
- ☐ books_imported
- ☐ books_technical

Average Payment Value per Each Payment Installment



Payment Type Distribution

