

Executed: 2024-11-21 || 11:44

Y

Q

M

W

D

Month

Jan 2011 - Feb 2014

2011

2012

2013

2014

2011

Q1

Q2

Q3

Q4

2012

Q1

Q2

Q3

Q4

2013

Q1

Q2

Q3

Jan

Feb

Mar

Apr

May

Jun

Jul

Aug

Sep

Oct

Nov

Dec

Jan

Feb

Mar

Apr

May

Jun

Jul

Aug

Sep

Oct

Nov

Dec

Jan

Feb

Mar

Apr

May

Jun

Jul

Aug

Sep

Sales Per _____ converted to USD

No Cueerncy...

Total Sales Amount Last Month converted to USD

26.25M

Total Sales Amount converted to USD

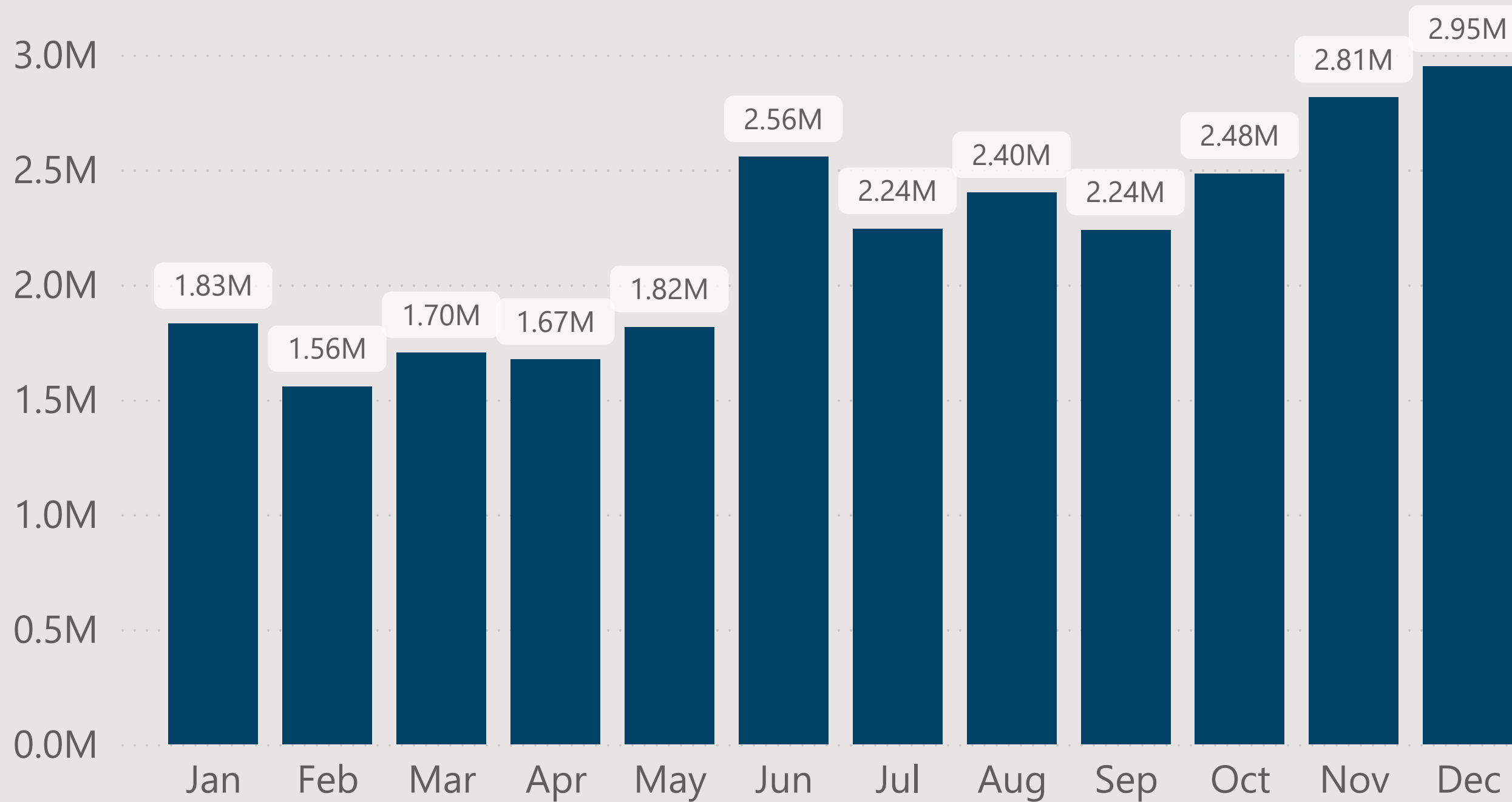
26.26M

Sales Achieved Previous Month converted to USD

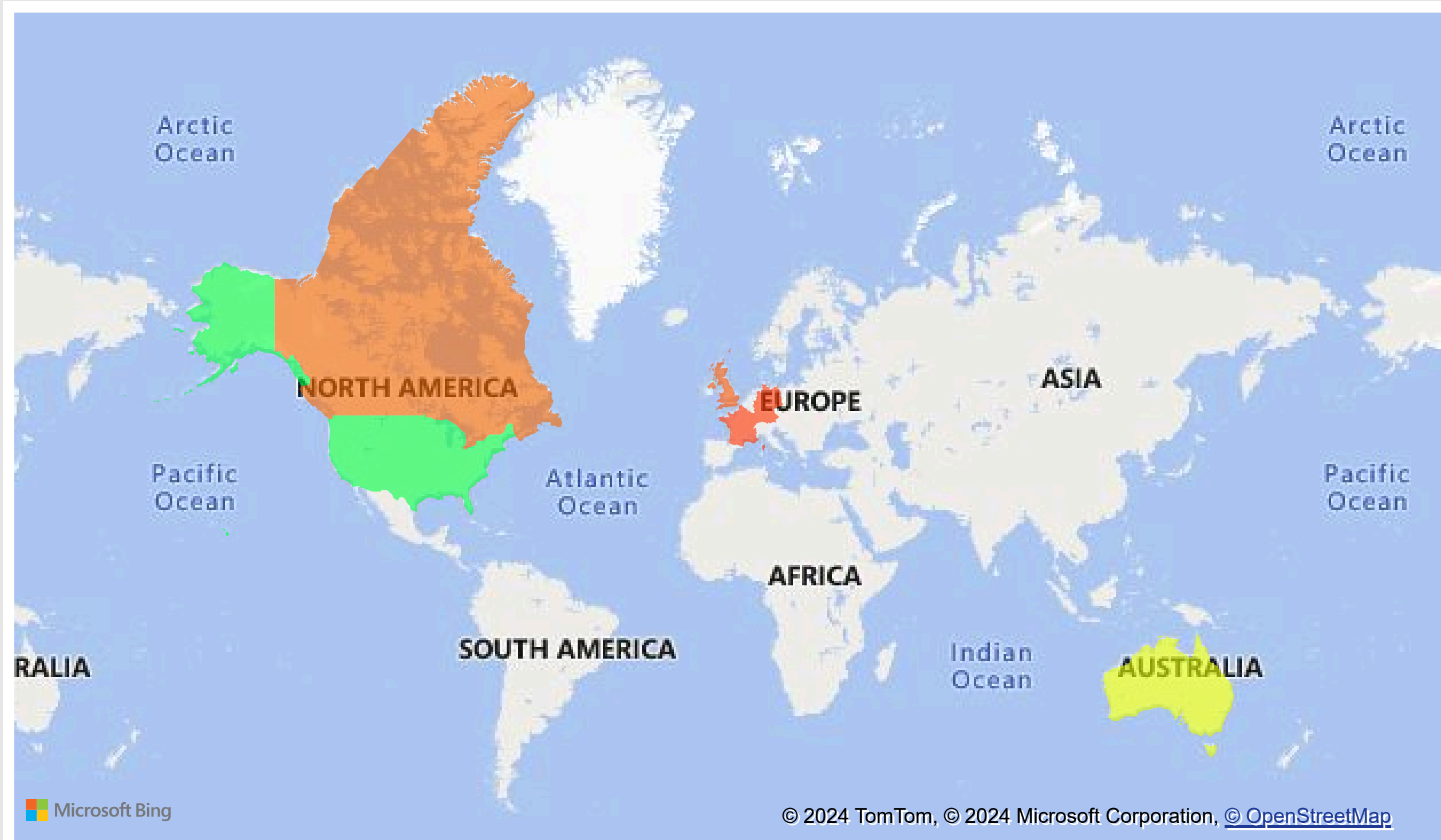
7.72K

Please, Select Currency from Dropdown Menu

● Total Sales Amount of ALL Currencies converted to USD ● Sales Amount Per Selected Currency



Total Products Sold in Worldwide



Sales Per Country through Time

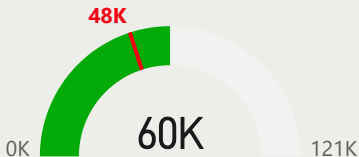
ALL Currencies converted to USD

COUNTRY	%Sales	TOTAL SALES AMOUNT	SALES 1 MONTH AGO	SALES 3 MONTH AGO	SALES 6 MONTH AGO
Australia	22.31%	5,858,061.40	5,856,821.58	5,491,623.82	4,677,774.38
Canada	5.54%	1,453,611.88	1,451,662.29	1,330,736.64	1,105,980.21
France	9.49%	2,492,750.16	2,492,265.28	2,271,574.90	1,833,478.35
Germany	10.60%	2,784,692.60	2,783,946.61	2,529,143.01	1,982,007.37
United Kingdom	16.31%	4,281,945.16	4,281,364.29	3,910,240.76	3,162,272.61
United States	35.76%	9,389,541.41	9,386,826.21	8,593,649.25	6,889,448.20
Total	100.00%	26,260,602.62	26,252,886.27	24,126,968.39	19,650,961.12

Australia

Number of Products sold

Actual vs Target



Number of products sold / Qrt

On Target ?

2915✓

Goal: 2.33K (+25%)

Total Sales Amount USD

26,260,603

% YoY Growth

110.09%

● Total Sales Amount USD ● % YoY Growth

