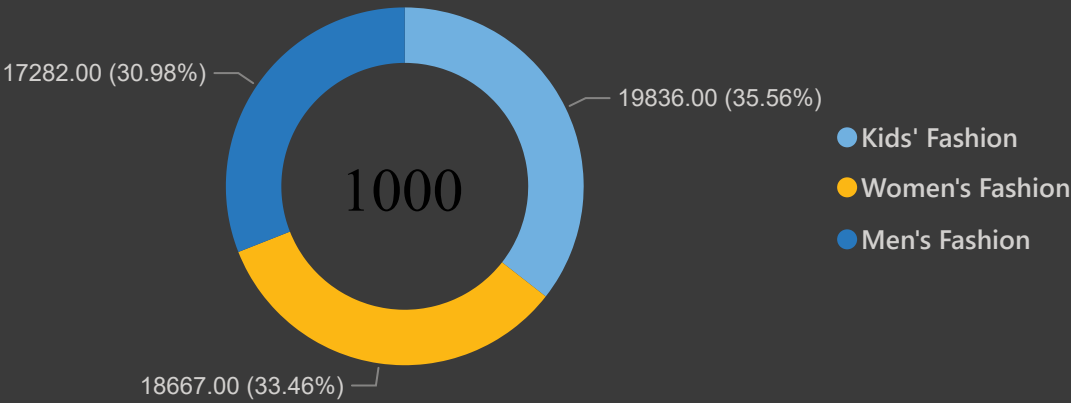




Products

Brands

Total Income by Category



All

36K

Total Incomes

20K

Total Incomes

638

Above 2.5/5

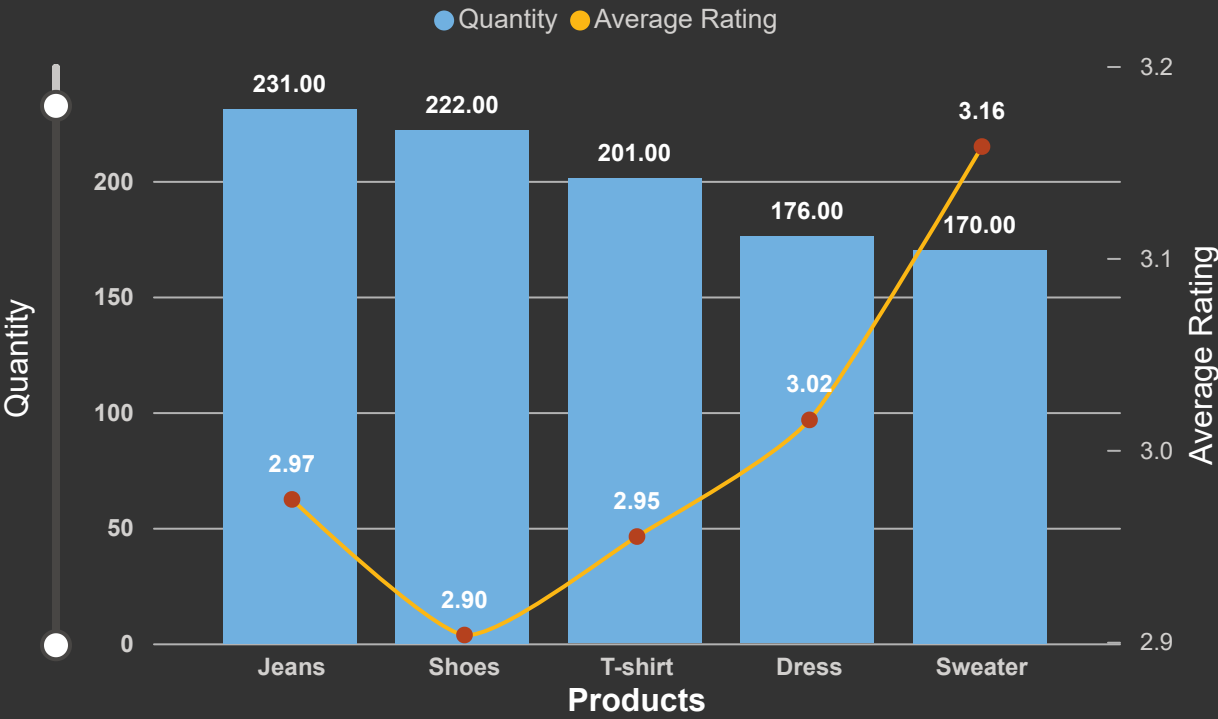
362

Below 2.5/5

Products Below Average Rating

Product ID	Average of Rating	Total Income	User ID
92	1.85	100	6
738	1.03	100	30
869	1.84	100	98
560	1.00	99	31
586	2.28	99	38
589	1.02	99	71
863	1.43	99	49
903	2.19	99	27
169	1.09	98	62
214	1.79	98	59
217	1.44	98	7
219	1.97	97	78
591	2.04	97	61
600	1.50	97	40
619	1.29	97	10
Total	1.72	19911	

Product Sold (Quantities and Average Rating)



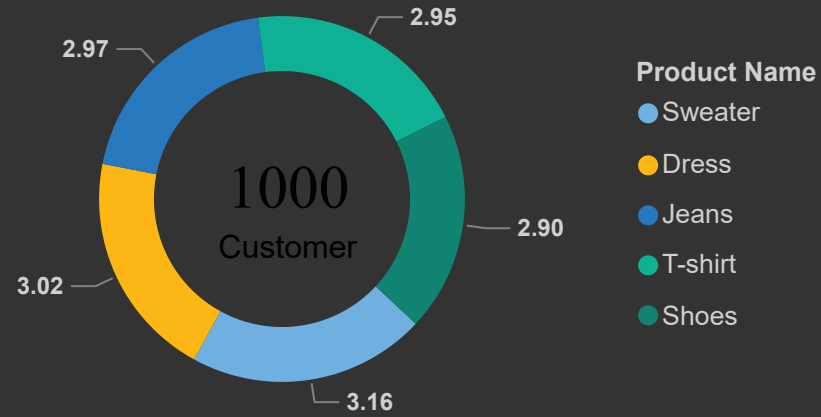


Online Store

Products

Brands

Customers and Rating



Total Income



Ask a question about your data



Try one of these to get started

total rating

maximum price

average price

show fashion products

count fashion products

Total Income and Sold per Brand

Total Income Product Sold

