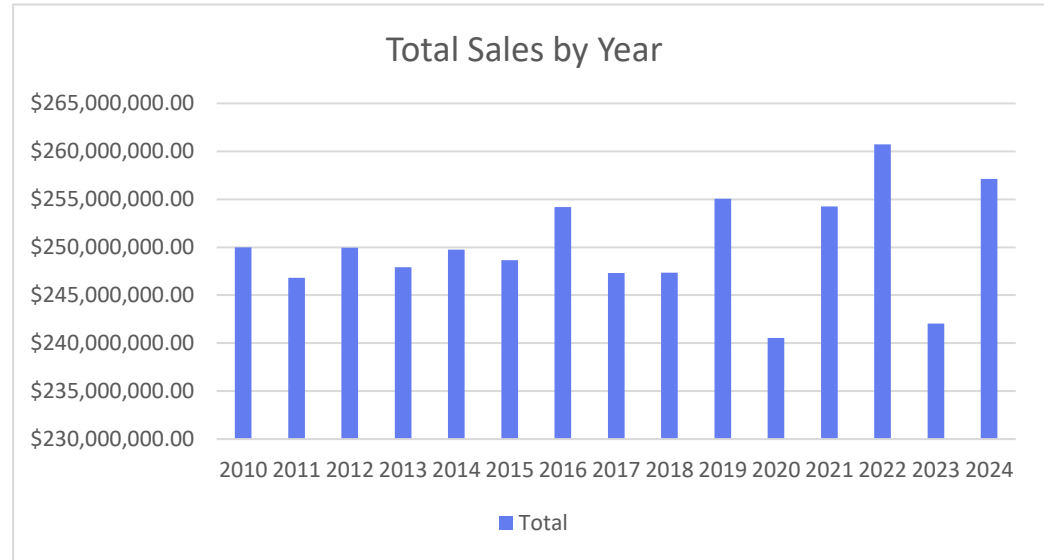


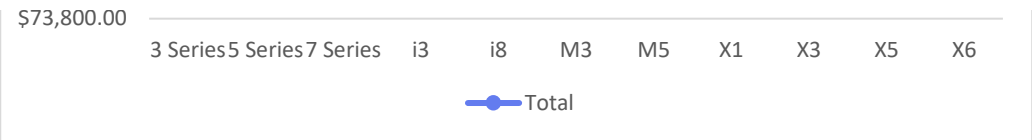
Year	Total Sales
2010	\$249,990,479.00
2011	\$246,811,360.00
2012	\$249,965,198.00
2013	\$247,906,431.00
2014	\$249,764,393.00
2015	\$248,658,398.00
2016	\$254,204,015.00
2017	\$247,319,655.00
2018	\$247,343,066.00
2019	\$255,059,493.00
2020	\$240,559,823.00
2021	\$254,246,364.00
2022	\$260,738,271.00
2023	\$242,049,501.00
2024	\$257,113,598.00
Grand Total	\$3,751,730,045.00



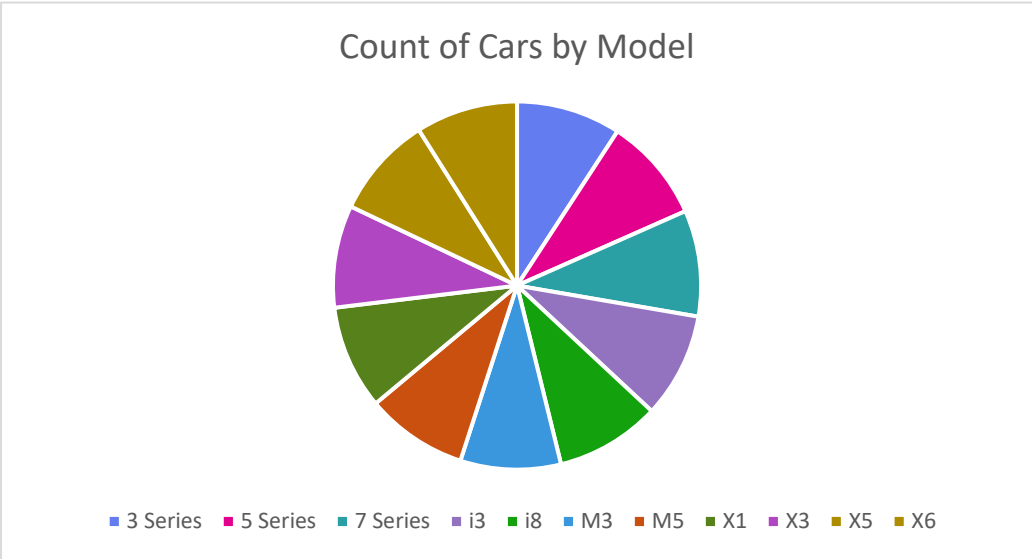
Model	Average Price
3 Series	\$75,566.23
5 Series	\$75,287.84
7 Series	\$75,570.20
i3	\$74,800.27
i8	\$75,366.27
M3	\$74,841.59
M5	\$74,474.93
X1	\$75,262.22
X3	\$75,016.62
X5	\$74,708.12



X6	\$74,434.60
Grand Total	\$75,034.60



Model	Count of Model
3 Series	4595
5 Series	4592
7 Series	4666
i3	4618
i8	4606
M3	4413
M5	4478
X1	4570
X3	4497
X5	4487
X6	4478
Grand Total	50000



Fuel_Type
Diesel
Electric
Hybrid
Petrol

Year
2014
2015
2016
2017
2018
2019
2020
2021

Model
3 Series
5 Series
7 Series
i3
i8
M3
M5
X1

2021

2022

▼

X1

X2

▼