

# Cucumber Report

29-Sep-2022, 8:27:42 pm

**Start : Sep 29, 8:26:28.758 pm**

**End : Sep 29, 8:27:41.042 pm**

**Duration : 1 m 12.284 s**

*Features*

*Scenarios*

*Steps*

**PASSED - 1**

**FAILED - 1**

**SKIPPED - 1**

**PASSED - 10**

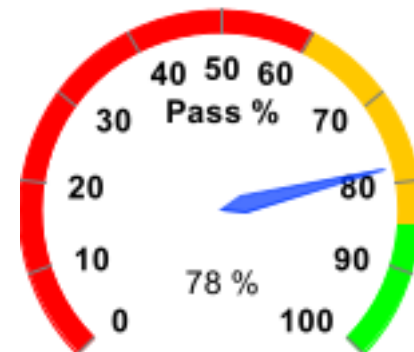
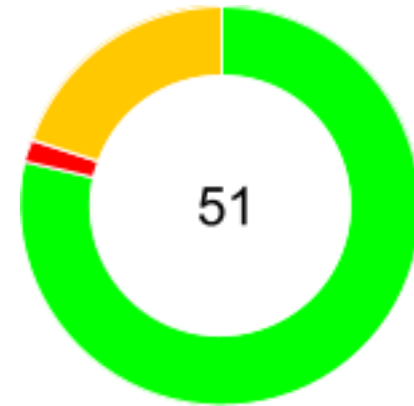
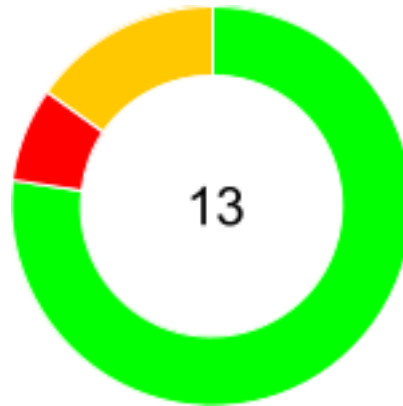
**FAILED - 1**

**SKIPPED - 2**

**PASSED - 40**

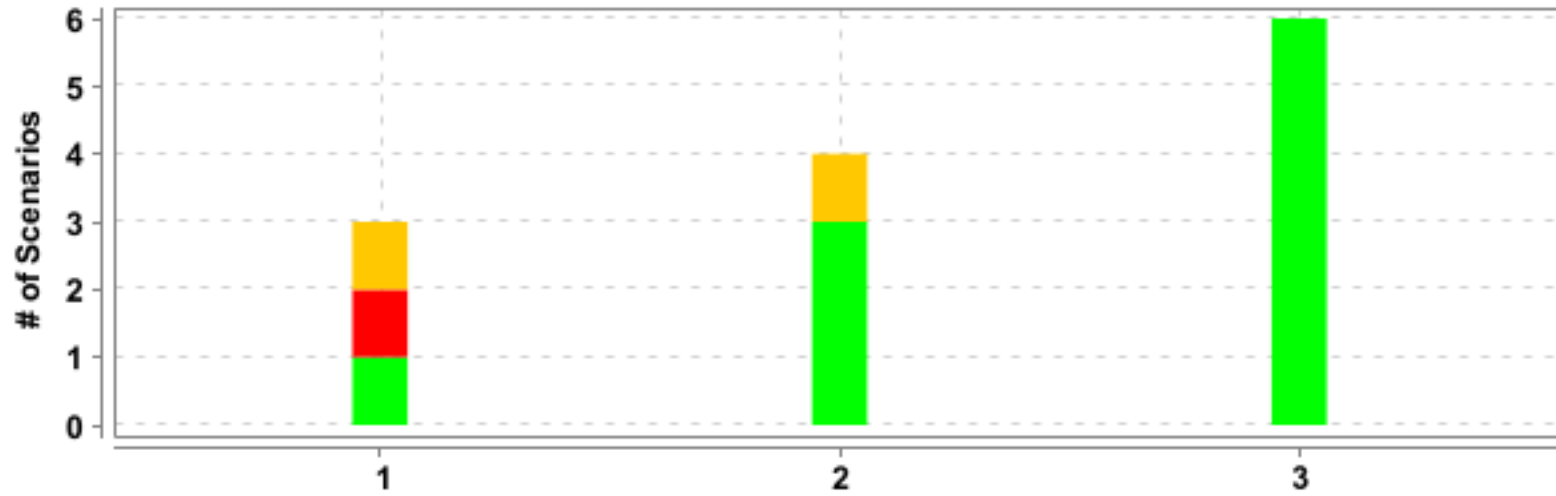
**FAILED - 1**

**SKIPPED - 10**

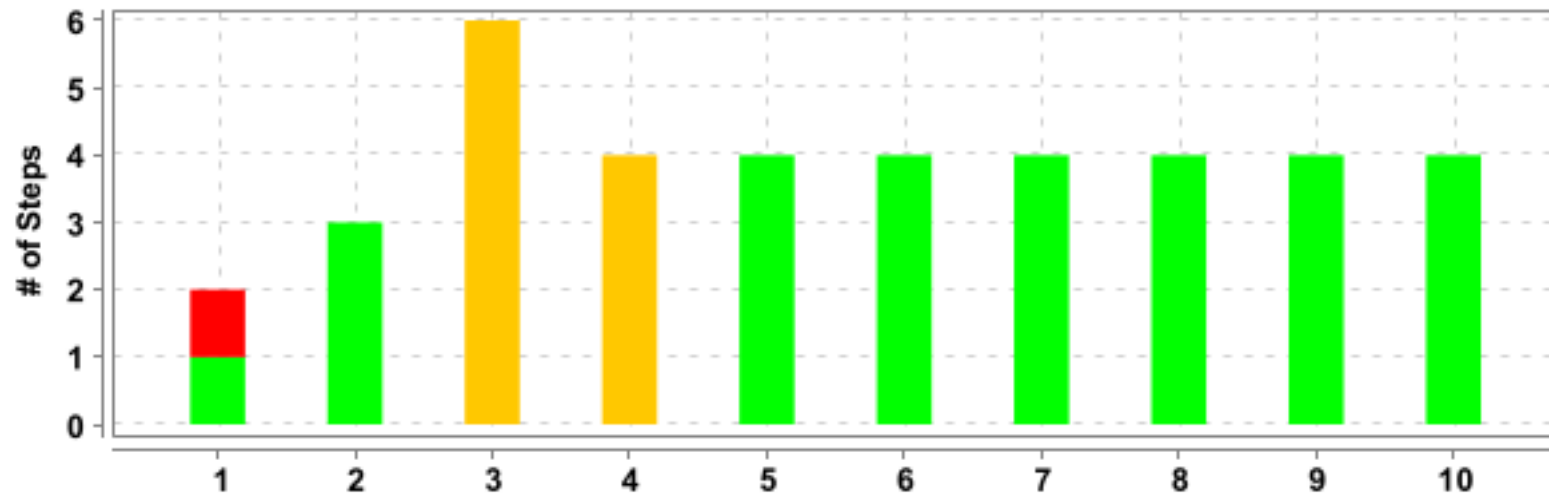


Feature		Scenario				Step			
Name	Duration	T	P	F	S	T	P	F	S
<u>Login page feature</u>	50.794 s	3	1	1	1	11	4	1	6
<u>Account Page Feature</u>	58.968 s	4	3	0	1	16	12	0	4
<u>Contact Us Feature</u>	1 m 12.251 s	6	6	0	0	24	24	0	0

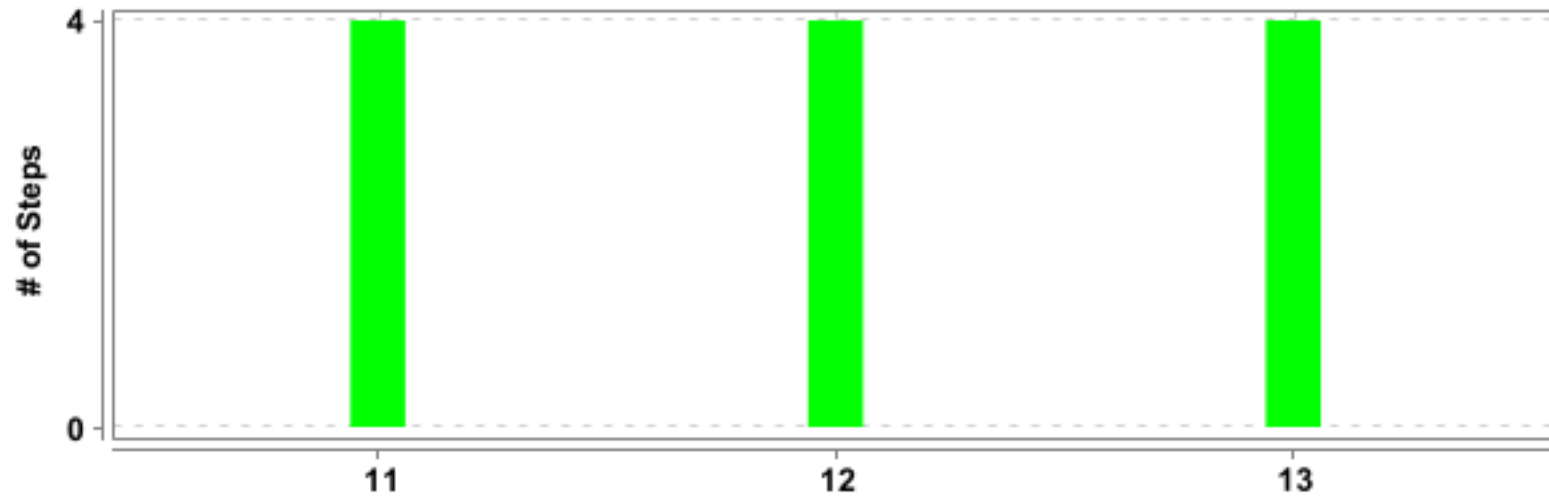
<b>Tag</b>	<b>Scenario</b>				<b>Feature</b>			
<b>Name</b>	<b>T</b>	<b>P</b>	<b>F</b>	<b>S</b>	<b>T</b>	<b>P</b>	<b>F</b>	<b>S</b>
@Smoke	2	1	1	0	1	0	1	0
@Login	3	1	1	1	1	0	1	0
@Skip	2	0	0	2	2	0	1	1
@Regression	2	0	0	2	2	0	1	1



#	Feature Name	T	P	F	S	Duration
1	Login page feature	3	1	1	1	50.794 s
2	Account Page Feature	4	3	0	1	58.968 s
3	Contact Us Feature	6	6	0	0	1 m 12.251 s





#	Feature Name	Scenario Name	T	P	F	S	Duration
1	<u>Login page feature</u>	<u>Forgot Password link</u>	2	1	1	0	50.789 s
2	<u>Login page feature</u>	<u>Login page title</u>	3	3	0	0	34.281 s
3	<u>Login page feature</u>	<u>Login with correct credentials</u>	6	0	0	6	9.469 s
4	<u>Account Page Feature</u>	<u>Accounts section count</u>	4	0	0	4	9.480 s
5	<u>Account Page Feature</u>	<u>Accounts page title</u>	4	4	0	0	47.746 s
6	<u>Account Page Feature</u>	<u>Accounts page title</u>	4	4	0	0	58.951 s
7	<u>Account Page Feature</u>	<u>Accounts section count</u>	4	4	0	0	50.329 s
8	<u>Contact Us Feature</u>	<u>Contact Us scenario with different set of data</u>	4	4	0	0	58.134 s
9	<u>Contact Us Feature</u>	<u>Contact Us scenario with different set of data</u>	4	4	0	0	58.803 s
10	<u>Contact Us Feature</u>	<u>Contact Us scenario with different set of data</u>	4	4	0	0	58.632 s

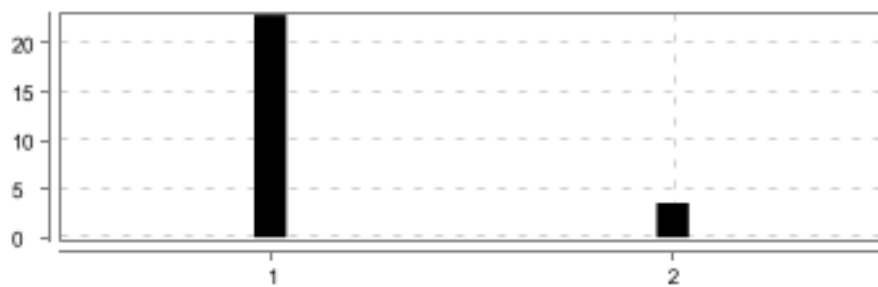



#	Feature Name	Scenario Name	T	P	F	S	Duration
11	<u>Contact Us Feature</u>	<u>Contact Us scenario with different set of data</u>	4	4	0	0	41.301 s
12	<u>Contact Us Feature</u>	<u>Contact Us scenario with different set of data</u>	4	4	0	0	45.643 s
13	<u>Contact Us Feature</u>	<u>Contact Us scenario with different set of data</u>	4	4	0	0	37.945 s

## Login page feature

<b>FAILED</b>	DURATION - 50.794 s	Scenarios		Steps	
/ 8:26:28.758 pm // 8:27:19.552 pm /		Total - 3		Total - 11	
		Pass - 1		Pass - 4	
		Fail - 1		Fail - 1	
		Skip - 1		Skip - 6	

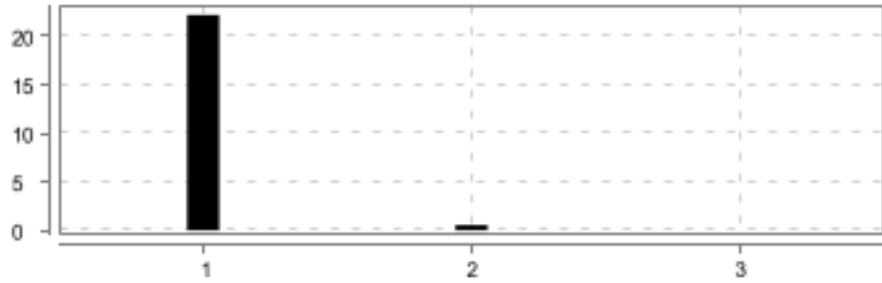

## Forgot Password link

<div>FAILED</div> <div>DURATION - 50.789 s</div>			<div>Steps</div> <div>Total - 2</div> <div>Pass - 1</div> <div>Fail - 1</div> <div>Skip - 0</div>	
/ 8:26:28.763 pm // 8:27:19.552 pm /				
Login page feature				
@Smoke @Login				

#	Step / Hook Details	Status	Duration
1	Given user is on login page	PASSED	22.929 s
2	Then forgot your password link should be displayed  org.openqa.selenium.NoSuchElementException: no such element: Unable to locate element: {"method":"link text","selector":"Forgot your password12?"} (Session info: chrome=105.0.5195.127) For documentation on this error, please visit: https://www.seleniumhq.org/exceptions/no_such_element.html Build info: version: '3.141.59', revision: 'e82be7d358', time: '2018-11-14T08:17:03' System info: host: 'LAPTOP-KJ05BKS0', ip: '192.168.1.6', os.name: 'Windows 10', os.arch: 'amd64', os.version: '10.0', java.version: '17.0.1' Driver info: org.openqa.selenium.chrome.ChromeDriver Capabilities {acceptInsecureCerts: false, browserName: chrome, browserVersion: 105.0.5195.127, chrome: {chromedriverVersion: 105.0.5195.52 (412c95e51883..., userDataDir: C:\Users\WASEEM~1\AppData\L..., goog:chromeOptions: {debuggerAddress: localhost:58468}, javascriptEnabled: true, networkConnectionEnabled: false, pageLoadStrategy: normal, platform: WINDOWS, platformName: WINDOWS, proxy: Proxy(), setWindowRect: true, strictFileInteractability: false, timeouts: {implicit: 0, pageLoad: 300000, script: 30000}, unhandledPromptBehavior: dismiss and notify, webauthn:extension:credBlob: true, webauthn:extension:largeBlob: true, webauthn:virtualAuthenticators: true} Session ID: 51b61e81477e5142392f09c7caeea621 *** Element info: {Using=link text, value=Forgot your password12?}  at java.base/jdk.internal.reflect.NativeConstructorAccessorImpl.newInstance0(Native Method) at java.base/jdk.internal.reflect.NativeConstructorAccessorImpl.newInstance(NativeConstructorAccessorImpl.java:77) at java.base/jdk.internal.reflect.DelegatingConstructorAccessorImpl.newInstance(DelegatingConstructorAccessorImpl.java:45) at java.base/java.lang.reflect.Constructor.newInstanceWithCaller(Constructor.java:499) at java.base/java.lang.reflect.Constructor.newInstance(Constructor.java:480) at org.openqa.selenium.remote.http.W3CHttpResponseCodec.createException(W3CHttpResponseCodec.java:187)	FAILED	3.556 s

#	Step / Hook Details	Status	Duration
	<pre> at org.openqa.selenium.remote.http.W3CHttpResponseCodec.decode(W3CHttpResponseCodec.java:122) at org.openqa.selenium.remote.http.W3CHttpResponseCodec.decode(W3CHttpResponseCodec.java:49) at org.openqa.selenium.remote.HttpCommandExecutor.execute(HttpCommandExecutor.java:158) at org.openqa.selenium.remote.service.DriverCommandExecutor.execute(DriverCommandExecutor.java:83) at org.openqa.selenium.remote.RemoteWebDriver.execute(RemoteWebDriver.java:552) at org.openqa.selenium.remote.RemoteWebDriver.findElement(RemoteWebDriver.java:323) at org.openqa.selenium.remote.RemoteWebDriver.findElementByLinkText(RemoteWebDriver.java:380) at org.openqa.selenium.By\$ByLinkText.findElement(By.java:220) at org.openqa.selenium.remote.RemoteWebDriver.findElement(RemoteWebDriver.java:315) at com.pages.LoginPage.isForgotpasswordlinkExist(LoginPage.java:30) at parallel.LoginPageSteps.forgot_your_password_link_should_be_displayed(LoginPageSteps.java:34) at ?.forgot your password link should be displayed(file:///C:/Users/Waseem%20Akram/eclipse-workspace/CucumberPOMSeries/src/test/resources/parallel/LoginPage.feature:13) * Not displayable characters are replaced by '?'. </pre>		
	AFTER - parallel.ApplicationHooks.tearDown(io.cucumber.java.Scenario)	PASSED	2.181 s
	Forgot_Password_link		
			

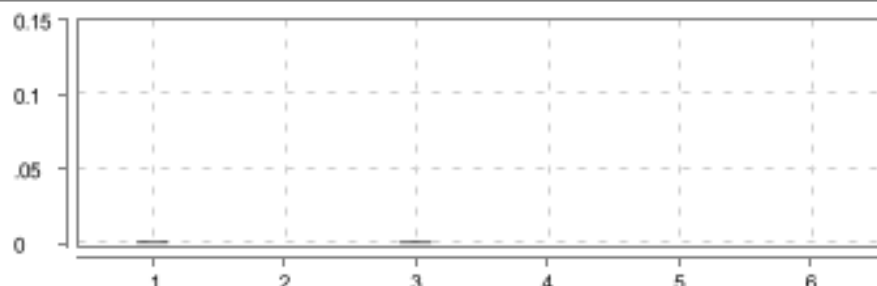
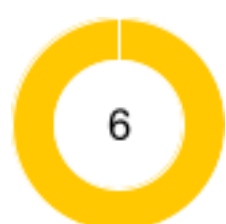
## Login page title

PASSED		DURATION - 34.281 s			Steps Total - 3 Pass - 3 Fail - 0 Skip - 0		
/ 8:26:28.787 pm // 8:27:03.068 pm /							
Login page feature							
@Smoke @Login							

#	Step / Hook Details	Status	Duration
1	Given user is on login page	PASSED	22.184 s
2	When user gets the title of the page	PASSED	0.530 s
3	Then page title should be "Login - My Store"	PASSED	0.006 s

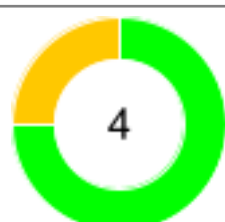
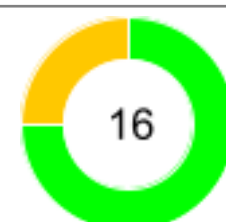


**Login with correct credentials**

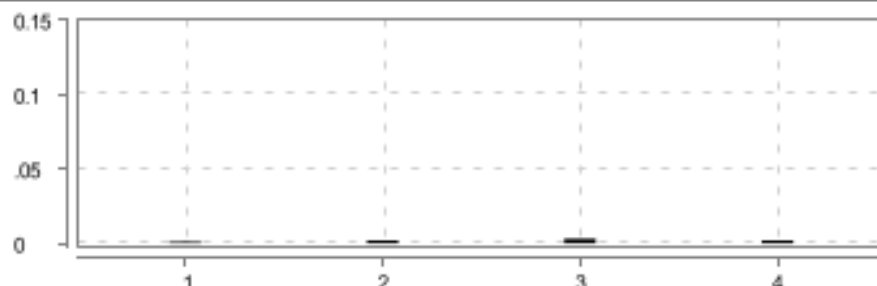

SKIPPED	DURATION - 9.469 s		Steps Total - 6 Pass - 0 Fail - 0 Skip - 6	
/ 8:26:28.798 pm // 8:26:38.267 pm /				
Login page feature				
@Skip @Regression @Login				

#	Step / Hook Details	Status	Duration
1	Given user is on login page	SKIPPED	0.001 s
2	When user enters username "sep292022@gmail.com"	SKIPPED	0.000 s
3	And user enters password "Dummy@12345"	SKIPPED	0.001 s
4	And user clicks on Login button	SKIPPED	0.000 s
5	Then user gets the title of the page	SKIPPED	0.000 s
6	And page title should be "My account - My Store"	SKIPPED	0.000 s

**Account Page Feature**

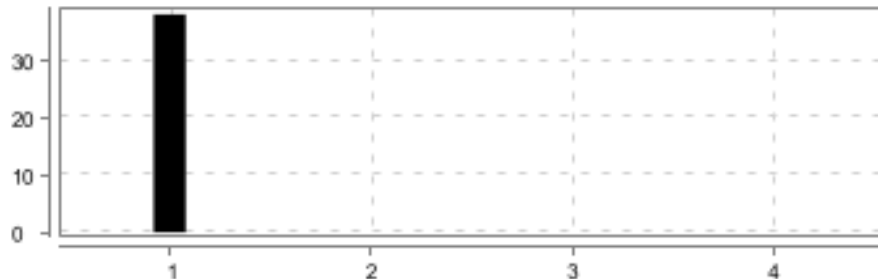

SKIPPED	DURATION - 58.968 s	Scenarios Total - 4 Pass - 3 Fail - 0 Skip - 1		Steps Total - 16 Pass - 12 Fail - 0 Skip - 4	
/ 8:26:28.786 pm // 8:27:27.754 pm /					

**Accounts section count**

SKIPPED	DURATION - 9.480 s		Steps Total - 4 Pass - 0 Fail - 0 Skip - 4	
/ 8:26:28.786 pm // 8:26:38.266 pm /				
Account Page Feature				
@Skip @Regression				

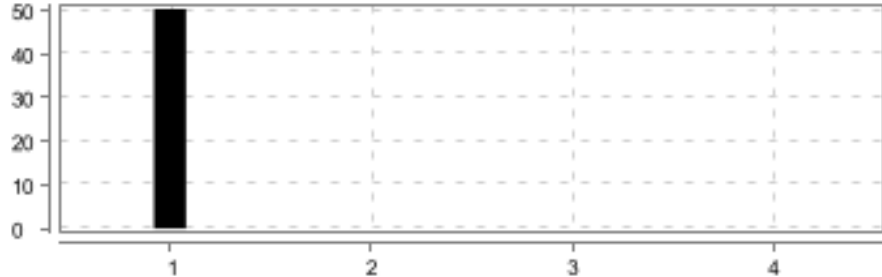

#	Step / Hook Details	Status	Duration	
1	Given user has already logged into application	SKIPPED	0.001 s	
	username			password
	sep292022@gmail.com			Dummy@12345
2	Given user is on Accounts page	SKIPPED	0.002 s	
3	Then user gets accounts section	SKIPPED	0.003 s	
	ORDER HISTORY AND DETAILS			
	MY CREDIT SLIPS			
	MY ADDRESSES			
	MY PERSONAL INFORMATION			
	MY WISHLISTS			
	Home			
4	And Accounts section count should be 6	SKIPPED	0.002 s	

### Accounts page title

PASSED	DURATION - 47.746 s		Steps Total - 4 Pass - 4 Fail - 0 Skip - 0	
/ 8:26:28.802 pm // 8:27:16.548 pm /				
Account Page Feature				

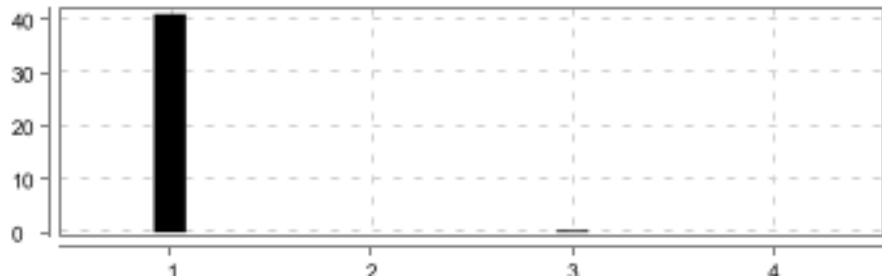

#	Step / Hook Details		Status	Duration
1	Given user has already logged into application		PASSED	38.081 s
	username	password		
	sep292022@gmail.com	Dummy@12345		
2	Given user is on Accounts page		PASSED	0.012 s
3	When user gets the title of the page		PASSED	0.009 s
4	Then page title should be "My account - My Store"		PASSED	0.000 s

### Accounts page title

<div>PASSED</div>	<div>DURATION - 58.951 s</div>		<div>Steps</div> <div>Total - 4</div> <div>Pass - 4</div> <div>Fail - 0</div> <div>Skip - 0</div>	
/ 8:26:28.803 pm // 8:27:27.754 pm /				
Account Page Feature				

#	Step / Hook Details	Status	Duration	
1	Given user has already logged into application	PASSED	50.338 s	
	username			password
	sep292022@gmail.com			Dummy@12345
2	Given user is on Accounts page	PASSED	0.011 s	
3	When user gets the title of the page	PASSED	0.007 s	
4	Then page title should be "My account - My Store"	PASSED	0.000 s	

### Accounts section count

<div>PASSED</div>	<div>DURATION - 50.329 s</div>		<div>Steps</div> <div>Total - 4</div> <div>Pass - 4</div> <div>Fail - 0</div> <div>Skip - 0</div>	
/ 8:26:28.808 pm // 8:27:19.137 pm /				
Account Page Feature				

#	Step / Hook Details	Status	Duration	
1	Given user has already logged into application	PASSED	41.098 s	
	username			password
	sep292022@gmail.com			Dummy@12345
2	Given user is on Accounts page	PASSED	0.013 s	
3	Then user gets accounts section	PASSED	0.376 s	
	ORDER HISTORY AND DETAILS			
	MY CREDIT SLIPS			

#	Step / Hook Details	Status	Duration
	<div>MY ADDRESSES</div> <div>MY PERSONAL INFORMATION</div> <div>MY WISHLISTS</div> <div>Home</div>		
4	And Accounts section count should be 6	PASSED	0.031 s

## Contact Us Feature

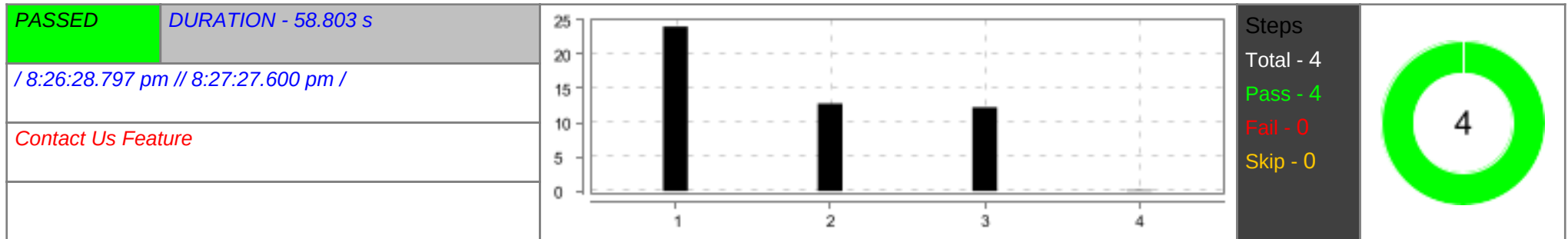
PASSED	DURATION - 1 m 12.251 s	Scenarios		Steps	
/ 8:26:28.791 pm // 8:27:41.042 pm /		Total - 6		Total - 24	
		Pass - 6		Pass - 24	
		Fail - 0		Fail - 0	
		Skip - 0		Skip - 0	

## Contact Us scenario with different set of data

PASSED	DURATION - 58.134 s			Steps	
/ 8:26:28.796 pm // 8:27:26.930 pm /				Total - 4	
Contact Us Feature				Pass - 4	
				Fail - 0	
				Skip - 0	

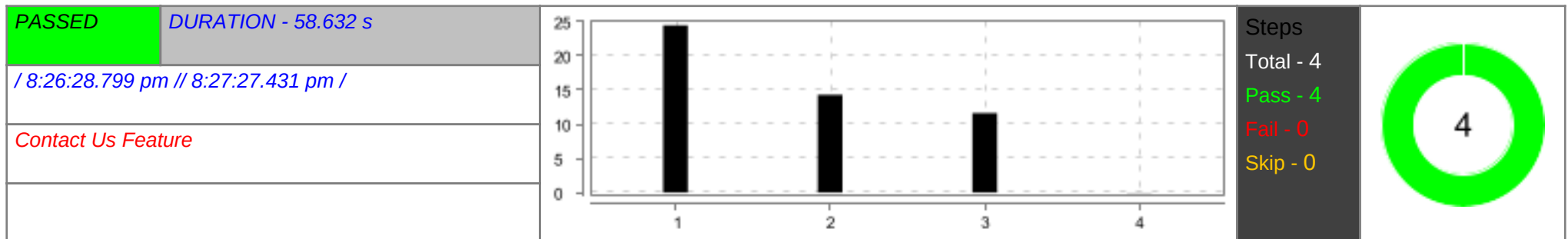
#	Step / Hook Details	Status	Duration
1	Given user navigates to contact us page	PASSED	21.397 s
2	When user fills the form from given sheet name "contactus" and rownumber 0	PASSED	15.103 s
3	And user clicks on Send button	PASSED	11.966 s
4	Then it shows successfull message "Your message has been successfully sent to our team."	PASSED	0.047 s

## Contact Us scenario with different set of data



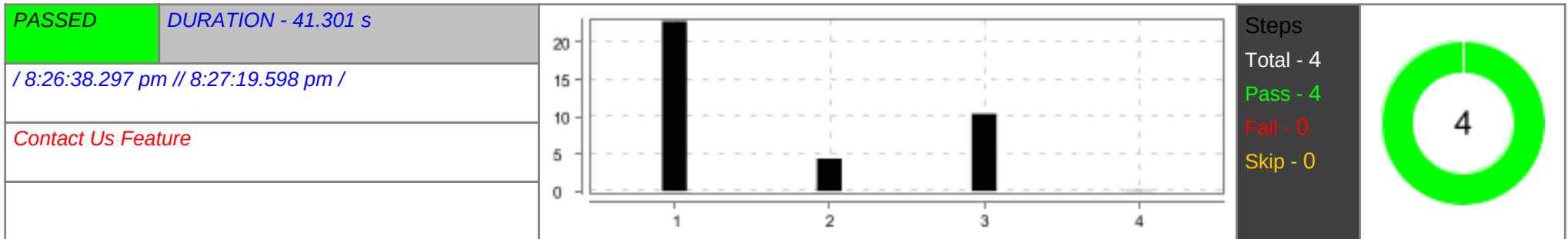
#	Step / Hook Details	Status	Duration
1	Given user navigates to contact us page	PASSED	24.035 s
2	When user fills the form from given sheet name "contactus" and rownumber 1	PASSED	12.798 s
3	And user clicks on Send button	PASSED	12.236 s
4	Then it shows successfull message "Your message has been successfully sent to our team."	PASSED	0.129 s

### Contact Us scenario with different set of data



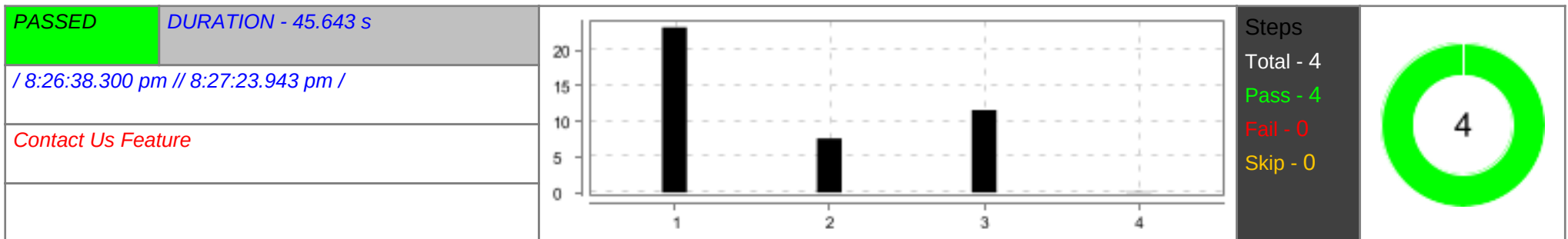
#	Step / Hook Details	Status	Duration
1	Given user navigates to contact us page	PASSED	24.450 s
2	When user fills the form from given sheet name "contactus" and rownumber 2	PASSED	14.278 s
3	And user clicks on Send button	PASSED	11.623 s
4	Then it shows successfull message "Your message has been successfully sent to our team."	PASSED	0.052 s

### Contact Us scenario with different set of data



#	Step / Hook Details	Status	Duration
1	Given user navigates to contact us page	PASSED	22.825 s
2	When user fills the form from given sheet name "contactus" and rownumber 4	PASSED	4.342 s
3	And user clicks on Send button	PASSED	10.381 s
4	Then it shows successfull message "Your message has been successfully sent to our team."	PASSED	0.064 s

### Contact Us scenario with different set of data



#	Step / Hook Details	Status	Duration
1	Given user navigates to contact us page	PASSED	23.180 s
2	When user fills the form from given sheet name "contactus" and rownumber 3	PASSED	7.596 s
3	And user clicks on Send button	PASSED	11.562 s
4	Then it shows successfull message "Your message has been successfully sent to our team."	PASSED	0.064 s

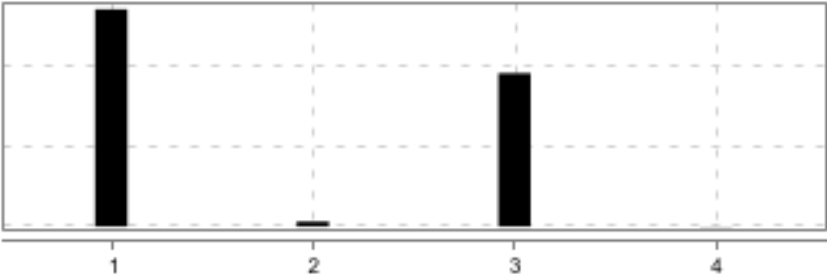
### Contact Us scenario with different set of data

PASSED

DURATION - 37.945 s

/ 8:27:03.097 pm // 8:27:41.042 pm /

Contact Us Feature



Step	Duration (s)
1	13.665
2	0.309
3	9.638
4	0.029


Steps

Total - 4

Pass - 4

Fail - 0

Skip - 0



#	Step / Hook Details	Status	Duration
1	Given user navigates to contact us page	PASSED	13.665 s
2	When user fills the form from given sheet name "contactus" and rownumber 5	PASSED	0.309 s
3	And user clicks on Send button	PASSED	9.638 s
4	Then it shows successfull message "Your message has been successfully sent to our team."	PASSED	0.029 s