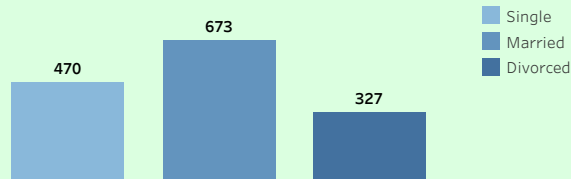


HR Analytics Dashboard

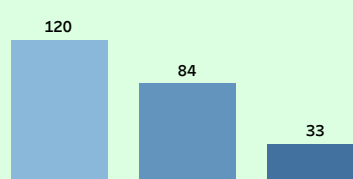
Education
All

Employee Count	Active Employees	Attrition Count	Attrition Rate
1,470	1,233	237	16.12%

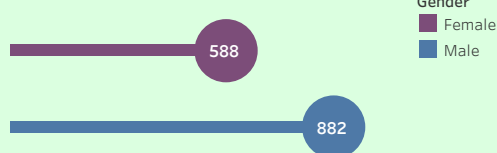
Marital Status wise Employee count



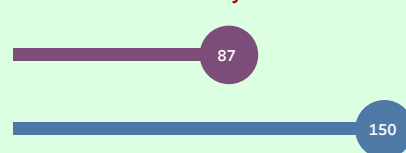
Marital Status wise Attrition



Employee count by Gender



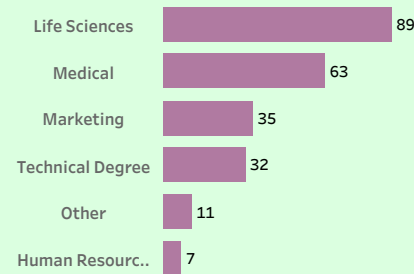
Attrition by Gender



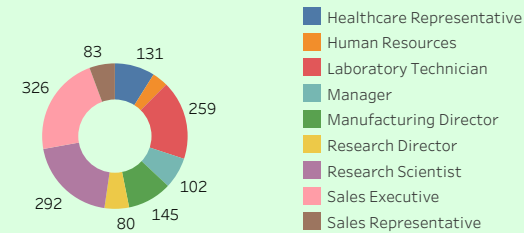
Job Satisfaction Rating

Job Role	1	2	3	4
Healthcare Representative	26	19	43	43
Human Resources	10	16	13	13
Laboratory Technician	56	48	75	80
Manager	21	21	27	33
Manufacturing Director	26	32	49	38
Research Director	15	16	27	22
Research Scientist	54	53	90	95
Sales Executive	69	54	91	112
Sales Representative	12	21	27	23
Grand Total	289	280	442	459

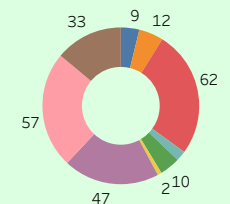
Education Field wise Attrition



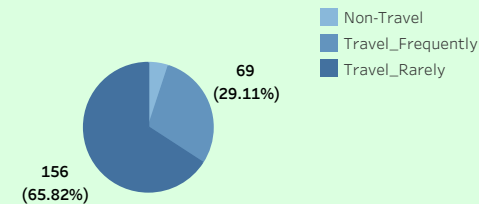
Job Role wise Employee Count



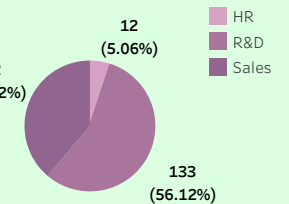
Job Role wise Attrition



Business Travel wise Attrition



Department wise Attrition



Attrition by Gender for different Age group

