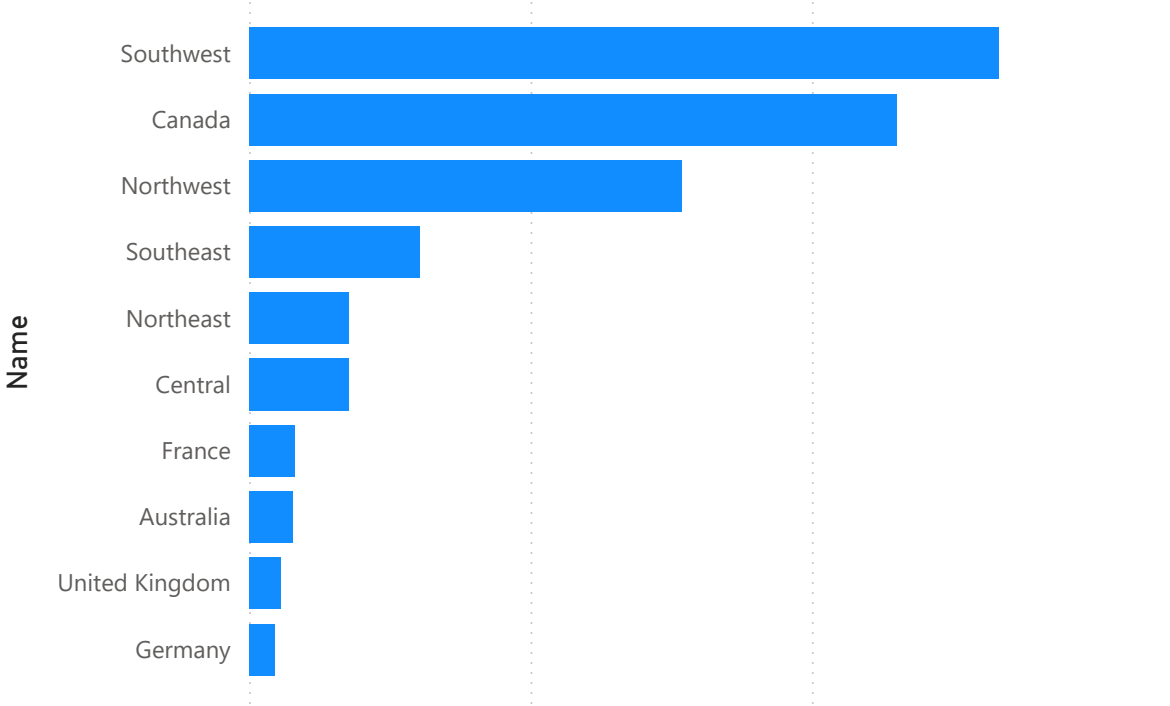


Sum of SalesLastYear by Name



Sum of SalesYTD by Name and Group

Group ● Europe ● North America ● Pacific



260,1500000000000000M₽

Sum of SalesQuota

Bonus

75 ₽

6 700 ₽

Group

☐ Europe

☐ North America

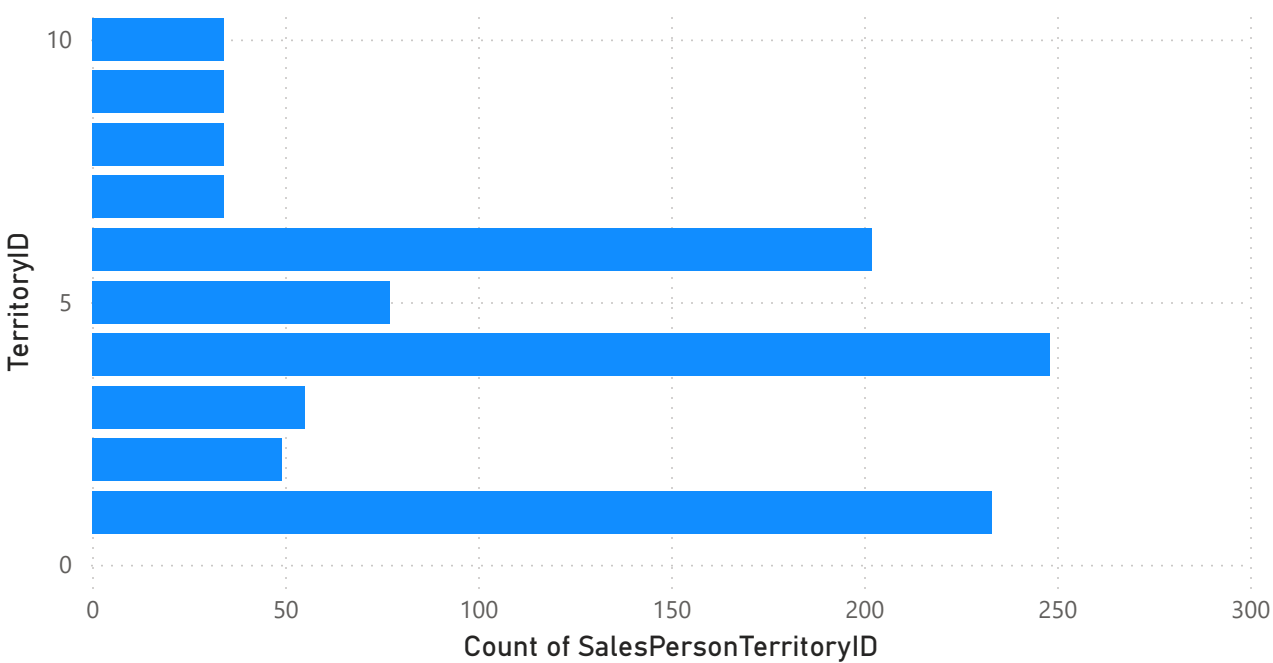
☐ Pacific

CustomerID

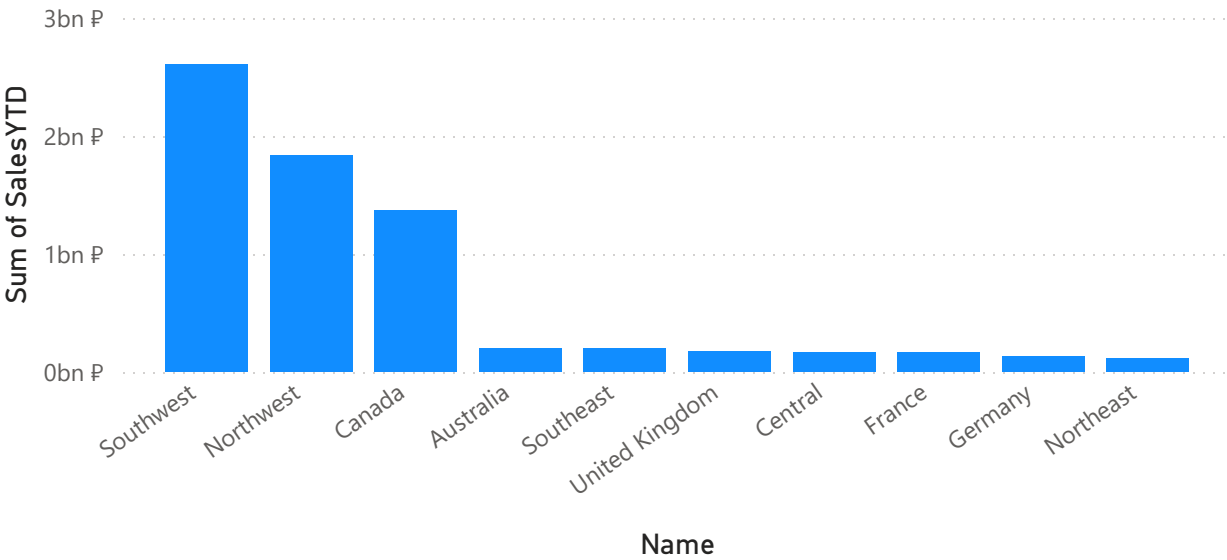
1

620

Count of SalesPersonTerritoryID by TerritoryID



Sum of SalesYTD by Name

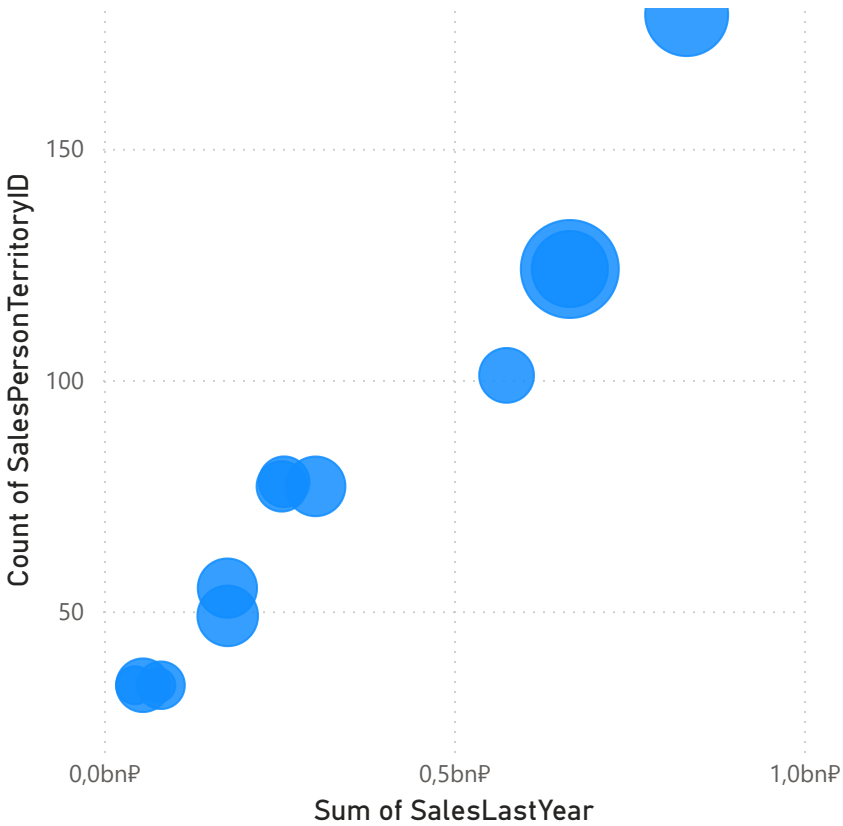


Name	Sum of SalesYTD	Sum of CostYTD	Sum of CostLastYear	Sum of Bonus	Sum of SalesLastYear
Australia	203 245 707,1236 ₺	0 ₺	0 ₺	192 100 ₺	77 470 665,2384 ₺
Canada	1 367 909 485,7952 ₺	0 ₺	0 ₺	555 500 ₺	1 150 185 749,72 ₺
Central	168 969 631,49 ₺	0 ₺	0 ₺	137 500 ₺	176 275 774,2185 ₺
France	162 261 542,4652 ₺	0 ₺	0 ₺	33 490 ₺	81 482 351,8434 ₺
Germany	129 376 879,8252 ₺	0 ₺	0 ₺	2 550 ₺	44 470 292,9178 ₺
Northeast	117 706 665,5324 ₺	0 ₺	0 ₺	200 900 ₺	176 750 297,9179 ₺
Northwest	1 837 714 521,6506 ₺	0 ₺	0 ₺	963 300 ₺	768 595 817,0554 ₺
Southeast	195 477 378,3655 ₺	0 ₺	0 ₺	515 900 ₺	302 230 500,2486 ₺
Southwest	2 606 691 760,7272 ₺	0 ₺	0 ₺	688 200 ₺	1 330 910 776,0304 ₺
United Kingdom	170 438 782,4304 ₺	0 ₺	0 ₺	175 100 ₺	55 617 995,4878 ₺
Total	6 959 792 355,4053 ₺	0 ₺	0 ₺	3 464 540 ₺	4 163 990 220,6782 ₺

Sum of SalesYTD and Sum of SalesQuota by Name

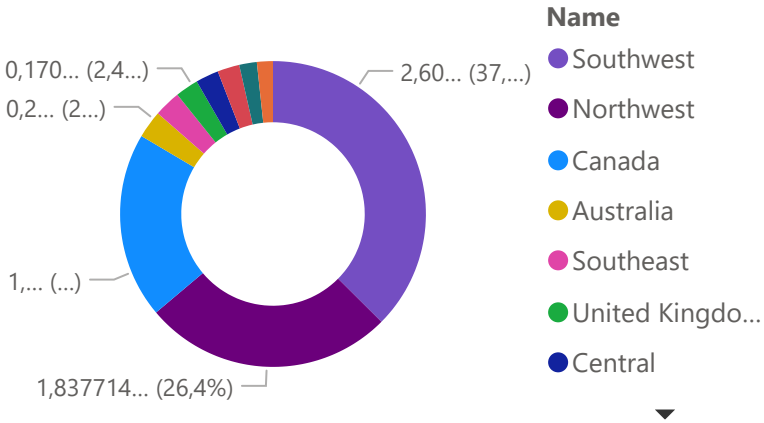


Sum of SalesLastYear, Count of SalesPersonTerritoryID and Sum of SalesPersonSalesYTD by Bonus



- Group
- Europe
 - North America
 - Pacific

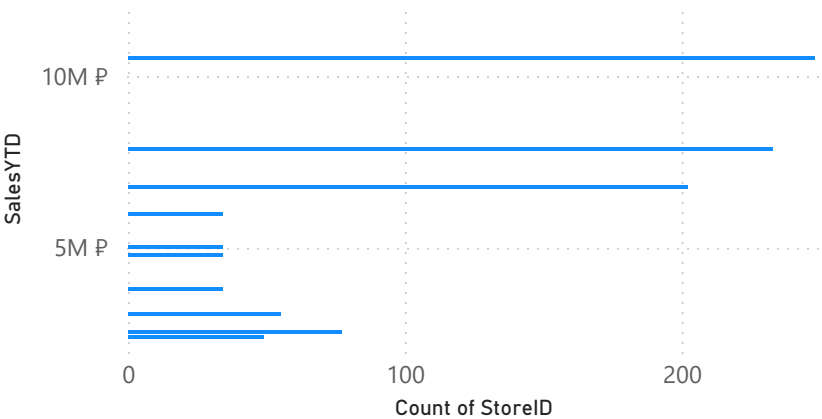
Sum of SalesYTD by Name



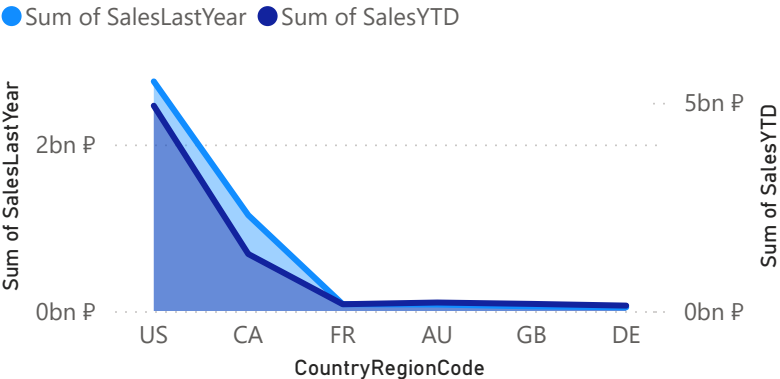
Sum of Bonus by Name and Group



Count of StoreID by SalesYTD



Sum of SalesLastYear and Sum of SalesYTD by CountryRegionCode



Sum of Bonus by Name

