

Navigation

Home

Details

Action

HR Dashboard

Full Insights

Total Employees

1,470



Male

882
60%



Female

588
40%

Due for Promotion

72
5%

Not Due

1,398
95%

Service Years



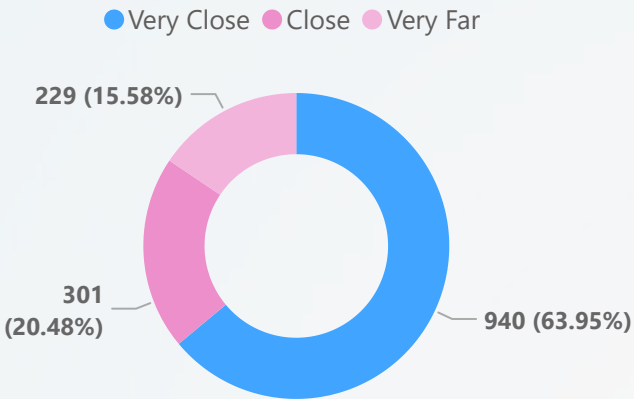
Next Retreachment

117
8%

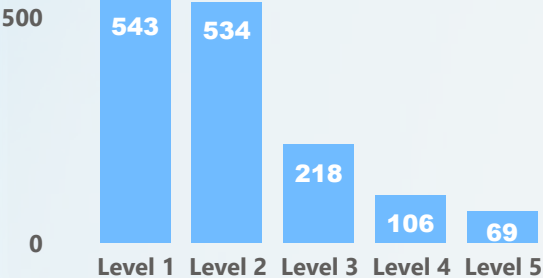
Active Workers

1353
92%

Total Emp by Distance Status



Job Levels



Navigation

Home

Details

Action

HR Dashboard
Full Insights

Total Employees

1,470



Male

882
60%

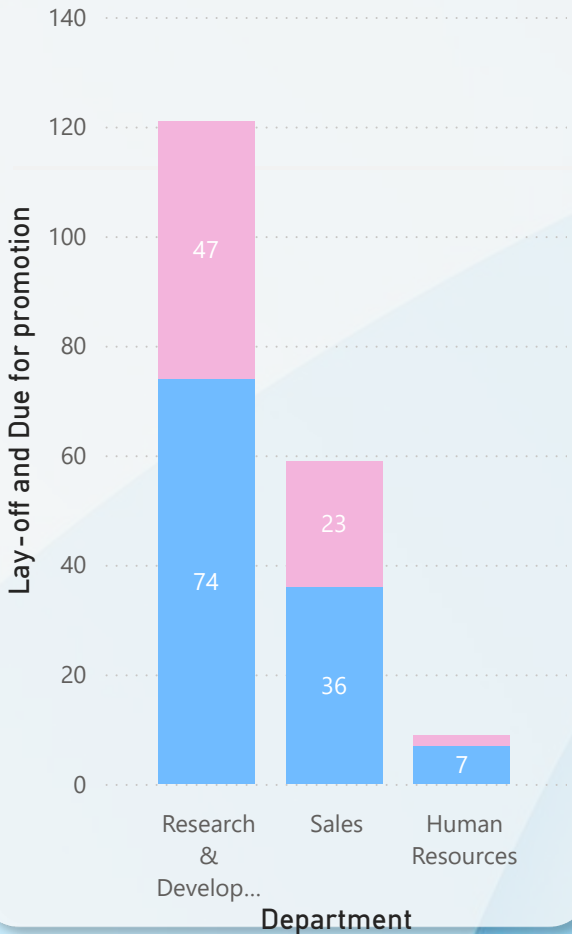


Female

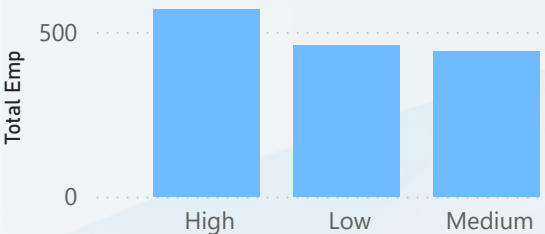
588
40%

Lay-off and Due for promotion by Department

Lay-off Due for promotion

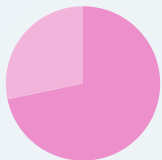


Total Emp by Job Satisfaction



Total Emp by OverTime

No Yes



High Rating

85%

Low Rating

15%

JobRole

Total Emp Lay-off Due for promotion

JobRole	Total Emp	Lay-off	Due for promotion
Healthcare Representative	131	13	16
Human Resources	52	1	
Laboratory Technician	259	5	3
Manager	102	44	22
Manufacturing Director	145	9	4
Research Director	80	20	8
Research Scientist	292	5	3
Sales Executive	326	20	16
Sales Representative	83		

Total

1,470

117

72

Navigation

Home

Details

Action

HR Dashboard
Full Insights

Total Employees

1,470



Male

882
60%



Female

588
40%

Employee name Due for promotion

Adelaide L Harrop	1
Aiko Blossom	1
Alexis Q Grose	1
Aliza X Sammons	1
America V Lobel	1
Amiee Z Chaffins	1
Andrew Detweiler	1
Brendon E Mone	1
Buck H Rancourt	1
Candelaria Zajicek	1
Carlotta T Ryles	1
Carmelia E Bergeron	1
Carolyn T Loya	1
Carolynn V Moynihan	1
Cecily D Houser	1
Celine Baskin	1
Christie Rodger	1
Clemente S Wiechmann	1
Deanna P Scoggin	1

Total 72

Employee name Lay-off

Adalberto W Creek	1
Adelaide L Harrop	1
Alexis Q Grose	1
Allyn O Farrior	1
America V Lobel	1
Amiee Z Chaffins	1
Andrew Detweiler	1
Asa E Kunze	1
August C Navarette	1
Bell N Molinaro	1
Bennie E Manfredi	1
Benny S Brinker	1
Bernie M Kish	1
Brendon E Mone	1
Bridget D Spadaro	1
Buck H Rancourt	1
Cameron A Chamberland	1
Candelaria Q Zajicek	1
Candelaria Zajicek	1

Total 117

Those are the set of employees that would either needed to be promoted or Layed-off.