

Superstore

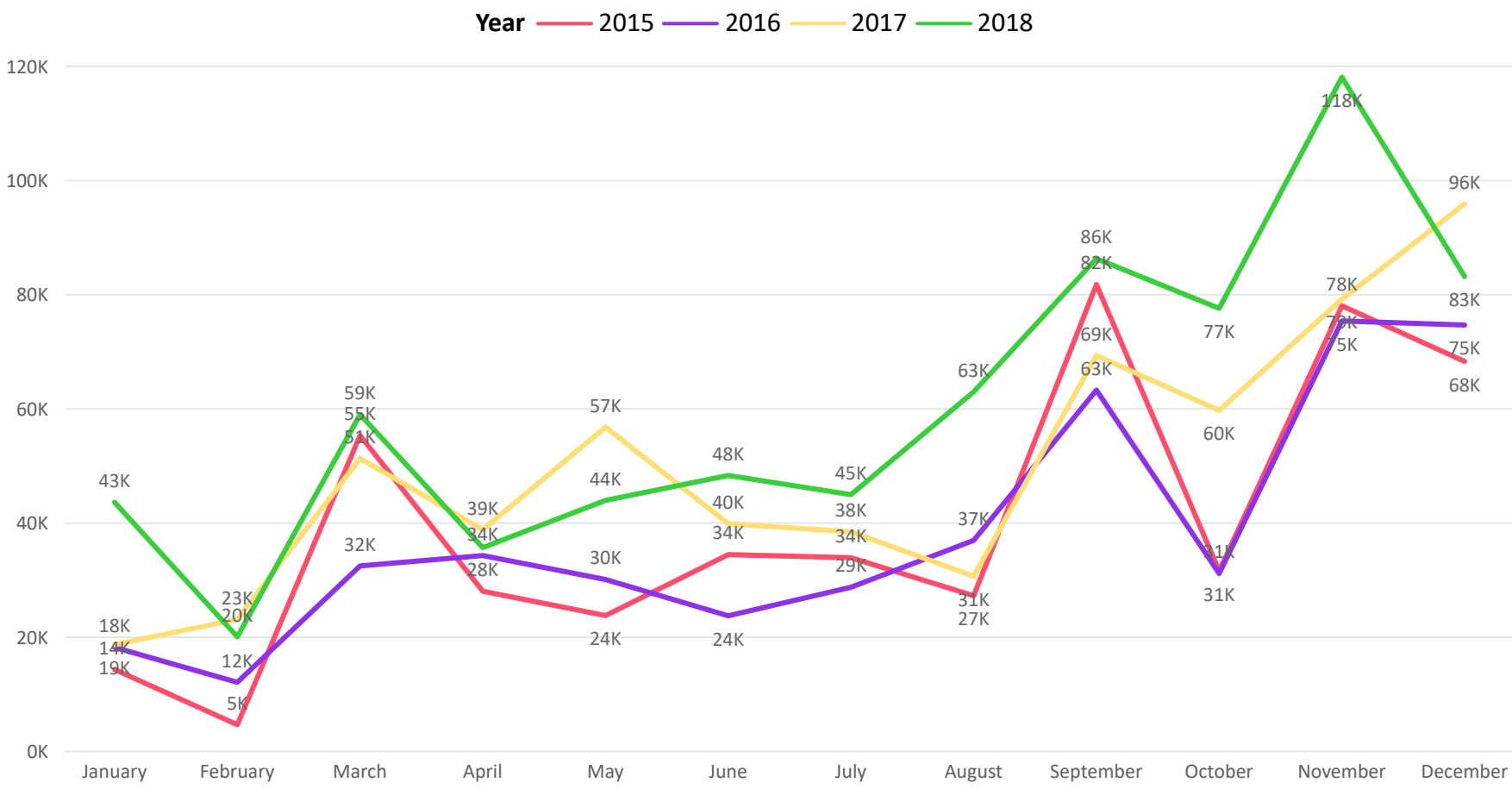
Dashboard for Retail Insights

Total Revenue  
2.26M

Total Products  
1861

Total Orders  
9800

Sales Trend Over Month & Years



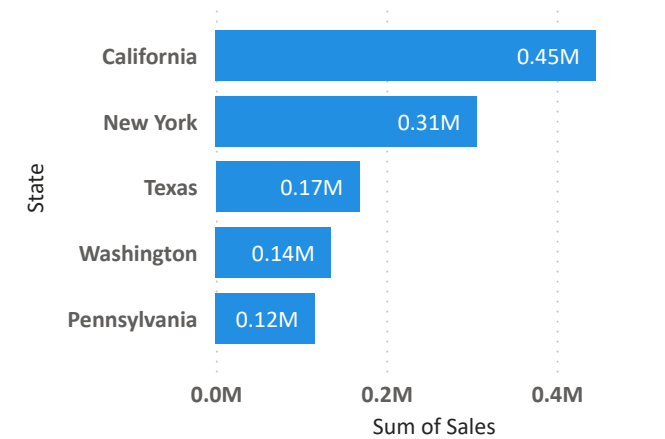
Yearly & Quaterly Report

All

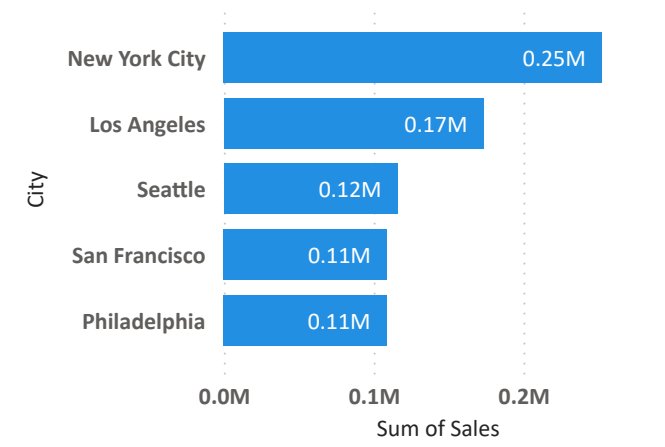
Regions

All

Top 5 States By Revenue



Top 5 City By Revenue





# Dashboard for Retail Insights

Total Revenue  
2.26M

Total Products  
1861

Total Orders  
9800

Yearly & Quaterly Report

All

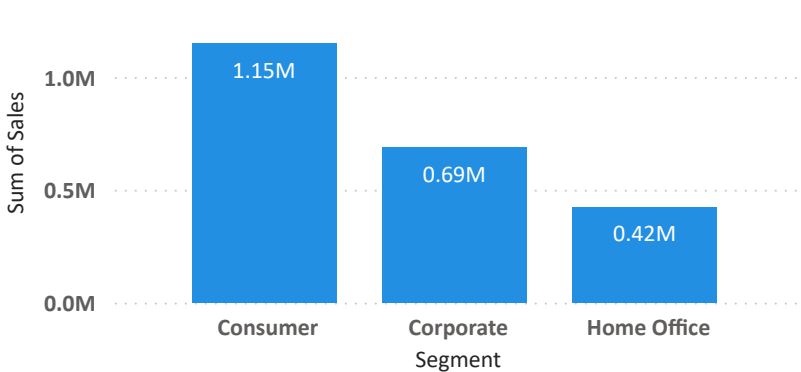


Regions

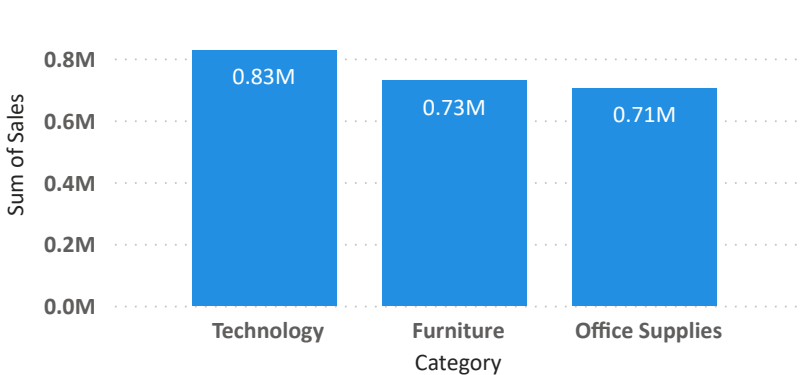
All



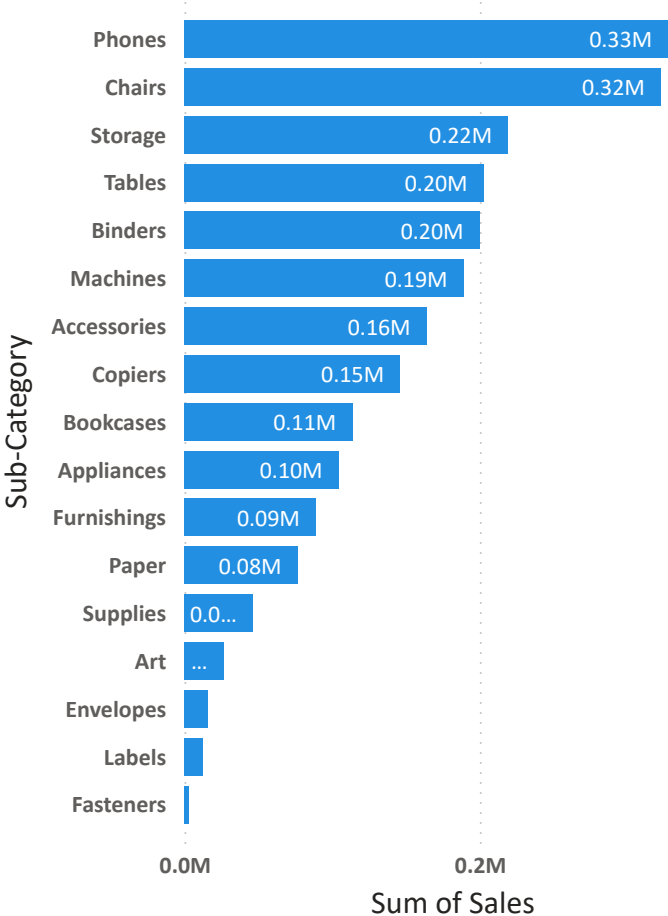
Revenue by Segment



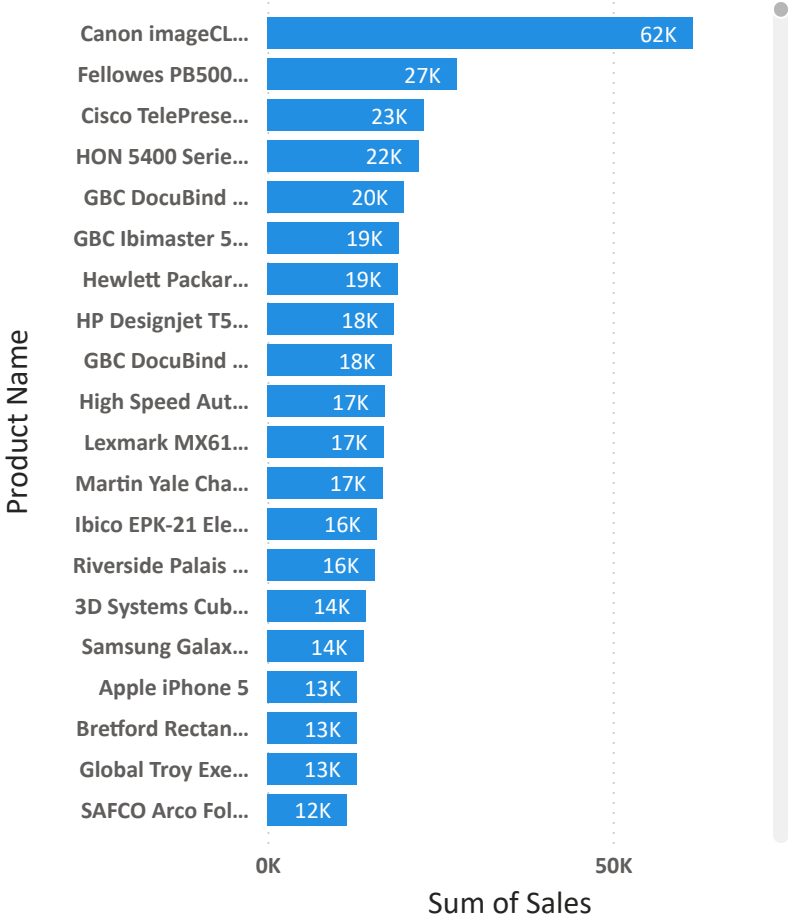
Revenue by Category



Revenue by Sub-Category



Revenue by Product



Superstore

Dashboard for Retail Insights

Month_Name▲	2015	2016	2017	2018	Total
January	14207	18065	18548	43481	94301
February	4518	11954	22979	19925	59376
March	55203	32345	51166	58871	197585
April	27906	34156	38686	35546	136294
May	23644	29963	56661	43822	154090
June	34325	23603	39732	48190	145850
July	33782	28609	38320	44828	145539
August	27116	36819	30546	62847	157328
September	81632	63138	69196	86172	300138
October	31448	31013	59587	77458	199506
November	77912	75256	79067	117945	350180
December	68166	74541	95749	83030	321486
Total	479859	459462	600237	722115	2261673

Region	State	Sum of Sales▼
West	California	446346
	Washington	135221
	Arizona	35274
	Colorado	31843
	Oregon	17284
	Nevada	16729
	Utah	11223
	Montana	5589
	New Mexico	4779
	Idaho	4380
	Wyoming	1603
	Total	710271
East		669565
Central		492659
South		389178
Total		2261673

Category	Sub-Category	Consumer	Corporate	Home Office	Total▼
Technology	Phones	169249	90356	68216	327821
	Machines	79545	60278	49419	189242
	Accessories	85707	46600	31899	164206
	Copiers	66540	46830	32880	146250
	Total	401041	244064	182414	827519
Furniture	Chairs	171180	95203	56444	322827
	Tables	99853	67129	35829	202811
	Bookcases	67951	34005	11857	113813
	Furnishings	48720	23975	16515	89210
	Total	387704	220312	120645	728661
Office Supplies	Storage	98794	77982	42584	219360
	Binders	117106	50009	32929	200044
	Appliances	52368	34171	18084	104623
	Paper	35601	23407	17816	76824
	Supplies	25535	19402	1489	46426
	Art	14069	8533	4120	26722
	Envelopes	7633	5800	2695	16128
	Labels	6620	4066	1679	12365
	Fasteners	1673	785	543	3001
	Total	359399	224155	121939	705493
Total		1148144	688531	424998	2261673