
























































company_ symbol	Avg_price Share		company_name	sector_name	Total_0 Price	256
2280	54	54	14Almarai Co.	Food & Beverages	750	
2380	11	10	77Rabigh Refining and Petrochemical Co.	Energy	756	
4003	77	74	10United Electronics Co.	Retailing	740	
4050	35	34	21Saudi Automotive Services Co.	Retailing	723	
4338	10	9	81AlAhli REIT Fund 1	REITs	751	
8150	11	11	71Allied Cooperative Insurance Group	Insurance	757	
6070	50	49	15Al-Jouf Agricultural Development Co.	Food & Beverages	730	
1030	16	16	47Saudi Investment Bank	Banks	752	
2050	28	27	28Savola Group	Food & Beverages	745	
8160	11	11	70Arabia Insurance Cooperative Co.	Insurance	756	
4130	13	13	60Al-Baha Investment and Development Co.	Diversified Financials	755	
4007	48	47	16Al Hammadi Holding	Health Care Equipment & Svc	748	
2220	18	17	43National Metal Manufacturing and Casting Co.	Materials	752	
4004	144	144	5Dallah Healthcare Co.	Health Care Equipment & Svc	718	
6002	35	32	23Herfy Food Services Co.	Consumer Services	739	
8210	156	154	4Bupa Arabia for Cooperative Insurance Co.	Insurance	616	
2082	141	139	5ACWA POWER Co.	Utilities	694	
2001	25	24	31Methanol Chemicals Co.	Materials	738	
4161	57	55	13BinDawood Holding Co.	Food & Staples Retailing	715	
8230	100	97	7Al-Rajhi Company for Cooperative Insurance	Insurance	680	
6060	57	56	13Ash-Sharqiyah Development Co.	Food & Beverages	733	
7202	245	243	3Arabian Internet and Communications Services Co.	Software & Services	729	
8030	9	8	96The Mediterranean and Gulf Insurance and Reinsurance Co.	Insurance	753	
4192	92	83	9AlSaif Stores for Development and Investment Co.	Retailing	745	
8180	16	15	51Al Sagr Cooperative Insurance Co.	Insurance	748	
4220	8	7	101Emaar The Economic City	Real Estate Mgmt & Dev't	752	
4336	7	7	103Mulkia Gulf Real Estate REIT	REITs	754	
4333	11	10	72Taleem REIT Fund	REITs	756	
2083	50	49	15The Power and Water Utility Company for Jubail and Yanbu	Utilities	739	
3080	42	40	18Eastern Province Cement Co.	Materials	720	
3060	35	34	22Yanbu Cement Co.	Materials	737	
4163	75	74	10Aldawaa Medical Services Co.	Food & Staples Retailing	741	
4346	5	5	157MEFIC REIT Fund	REITs	755	
1020	18	17	43Bank Aljazira	Banks	747	
2081	138	132	5Alkhorayef Water and Power Technologies Co.	Utilities	659	
1211	66	63	12Saudi Arabian Mining Co.	Materials	751	
1140	39	38	19Bank Albilad	Banks	732	
8120	9	9	87Gulf Union Alahlia Cooperative Insurance Co.	Insurance	751	
6020	24	24	32Al Gassim Investment Holding Co.	Food & Beverages	754	
8190	8	8	97United Cooperative Assurance Co.	Insurance	751	
3001	11	11	67Hail Cement Co.	Materials	749	
4340	10	10	79Al Rajhi REIT Fund	REITs	755	
4270	17	17	44Saudi Printing and Packaging Co.	Commercial & Professional Svc	744	
4334	9	8	89AL Maather REIT Fund	REITs	755	
8020	13	13	59Malath Cooperative Insurance Co.	Insurance	747	
1322	73	72	10Almasane Alkobra Mining Co.	Materials	724	
4180	30	29	26Fitaihi Holding Group	Consumer Durables & Apparel	746	
4331	16	15	49AlJazira REIT	REITs	751	
8100	12	12	65Saudi Arabian Cooperative Insurance Co.	Insurance	754	
4210	188	187	4Saudi Research and Media Group	Media and Entertainment	746	
2222	32	32	24Saudi Arabian Oil Co.	Energy	757	
2320	22	22	34Al-Babtain Power and Telecommunication Co.	Capital Goods	741	
2240	16	16	47Zamil Industrial Investment Co.	Materials	743	
3050	50	50	15Southern Province Cement Co.	Materials	747	
8012	17	16	46Aljazira Takaful Taawuni Co.	Insurance	746	

company_ symbol	Avg_price Share		company_name	sector_name	Total_0 Price	256
2060	12	12	65National Industrialization Co.	Materials	751	12
1201	9	8	97Takween Advanced Industries Co.	Materials	757	9
6050	27	26	28Saudi Fisheries Co.	Food & Beverages	732	27
4335	8	8	99Musharaka REIT Fund	REITs	752	8
1210	35	35	21Basic Chemical Industries Co.	Materials	729	35
4070	76	70	10Tihama Advertising and Public Relations Co.	Media and Entertainment	700	76
6014	152	151	5Alamar Foods Co.	Consumer Services	755	152
6015	4	4	203Americana Restaurants International PLC	Consumer Services	755	4
4240	16	15	51Fawaz Abdulaziz Alhokair Co.	Retailing	756	16
2350	12	12	64Saudi Kayan Petrochemical Co.	Materials	749	12
1183	20	20	37Saudi Home Loans Co.	Banks	748	20
8040	15	14	54Allianz Saudi Fransi Cooperative Insurance Co.	Insurance	751	15
4162	59	58	13Almunajem Foods Co.	Food & Staples Retailing	755	59
3090	15	15	51Tabuk Cement Co.	Materials	755	15
2360	40	39	19Saudi Vittrified Clay Pipes Co.	Capital Goods	737	40
8200	16	15	51Saudi Reinsurance Co.	Insurance	746	16
1302	29	27	27Bawan Co.	Capital Goods	732	29
4081	18	18	42Nayifat Finance Co.	Diversified Financials	740	18
4348	7	7	112Alkhabeer REIT Fund	REITs	756	7
8311	10	9	81Saudi Enaya Cooperative Insurance Co.	Insurance	752	10
2290	42	42	18Yanbu National Petrochemical Co.	Materials	747	42
4008	29	28	27Saudi Company for Hardware	Retailing	747	29
2090	22	22	35National Gypsum Co.	Materials	757	22
2040	30	30	25Saudi Ceramic Co.	Capital Goods	748	30
4080	10	10	75Sinad Holding Co.	Diversified Financials	750	10
4170	15	15	51Tourism Enterprise Co.	Consumer Services	757	15
3091	13	13	59Al Jouf Cement Co.	Materials	749	13
2030	79	78	9Saudi Arabia Refineries Co.	Energy	699	79
1304	22	21	35Al Yamamah Steel Industries Co.	Materials	742	22
4011	13	12	60Lazurde Company for Jewelry	Consumer Durables & Apparel	750	13
6013	158	152	4Development Works Food Co.	Consumer Services	608	158
3007	33	32	23Zahrat Al Waha for Trading Co.	Materials	731	33
4320	17	17	45Alandalus Property Co.	Real Estate Mgmt & Dev't	745	17
4230	26	26	29Red Sea International Co.	Real Estate Mgmt & Dev't	748	26
6001	54	52	14Halwani Bros. Co.	Food & Beverages	728	54
6090	13	13	57Jazan Energy and Development Co.	Food & Beverages	756	13
1120	75	74	10Al Rajhi Bank	Banks	741	75
8050	15	15	51Salama Cooperative Insurance Co.	Insurance	750	15
4061	21	20	37Anaam International Holding Group	Food & Staples Retailing	748	21
1180	47	46	16The Saudi National Bank	Banks	734	47
1050	36	36	21Banque Saudi Fransi	Banks	751	36
2160	39	39	19Saudi Arabian Amiantit Co.	Capital Goods	741	39
8070	16	16	48Arabian Shield Cooperative Insurance Co.	Insurance	744	16
4012	36	36	21Thob Al Aseel Co.	Consumer Durables & Apparel	756	36
7040	62	59	12Etihad Atheeb Telecommunication Co.	Telecommunication Services	709	62
8240	17	16	45CHUBB Arabia Cooperative Insurance Co.	Insurance	742	17
6040	17	17	45Tabuk Agricultural Development Co.	Food & Beverages	756	17
4337	6	5	139SICO Saudi REIT Fund	REITs	756	6
8280	13	12	63Al Alamiya for Cooperative Insurance Co.	Insurance	757	13
3008	51	45	16Al Kathiri Holding Co.	Materials	725	51
4164	182	182	4Nahdi Medical Co.	Food & Staples Retailing	729	182
4141	72	72	10Al-Omran Industrial Trading Co.	Capital Goods	720	72
4345	5	5	157Alinma Retail REIT Fund	REITs	754	5
8260	8	8	98Gulf General Cooperative Insurance Co.	Insurance	751	8
1111	150	142	5Saudi Tadawul Group Holding Co.	Diversified Financials	708	150
4051	60	60	12Baazeem Trading Co.	Retailing	718	60
3005	16	16	48Umm Al-Qura Cement Co.	Materials	750	16
8270	18	17	45Buruj Cooperative Insurance Co.	Insurance	752	18
2200	40	39	19Arabian Pipes Co.	Materials	741	40

company_ symbol	Avg_price Share		company_name	sector_name	Total_0 Price	256
2130	11	10	72Saudi Industrial Development Co.	Consumer Durables & Apparel	756	11
3004	11	11	68Northern Region Cement Co.	Materials	751	11
4332	7	6	117Jadwa REIT Al Haramain Fund	REITs	755	7
2370	10	10	76Middle East Specialized Cables Co.	Capital Goods	751	10
4110	23	21	35Batic Investments and Logistics Co.	Transportation	741	23
2150	33	32	23The National Company for Glass Industries	Materials	742	33
8310	10	9	79Amana Cooperative Insurance Co.	Insurance	749	10
2170	37	36	20Alujain Corp.	Materials	730	37
1301	25	24	30United Wire Factories Co.	Materials	734	25
8060	14	13	57Walaa Cooperative Insurance Co.	Insurance	750	14
2010	91	90	8Saudi Basic Industries Corp.	Materials	716	91
3040	67	66	11Qassim Cement Co.	Materials	727	67
2120	24	24	31Saudi Advanced Industries Co.	Diversified Financials	741	24
4322	124	119	6Retal Urban Development Co.	Real Estate Mgmt & Dev't	714	124
4020	12	12	63Saudi Real Estate Co.	Real Estate Mgmt & Dev't	756	12
1214	19	18	42Al Hassan Ghazi Ibrahim Shaker Co.	Retailing	748	19
1320	20	20	38Saudi Steel Pipe Co.	Materials	755	20