

Finance Dashboard

Aug-21

Deselect..

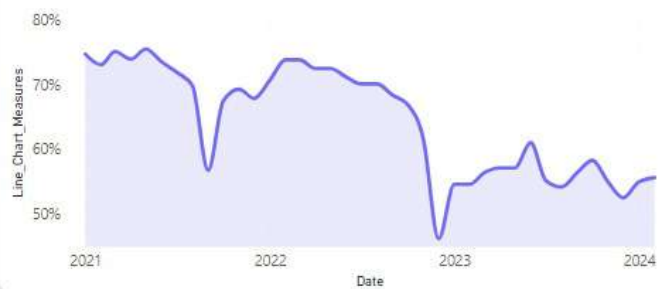
2021

2022

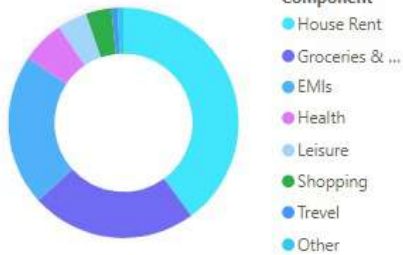
2023

2024

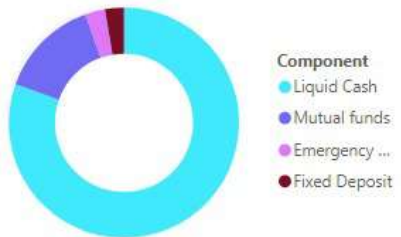
Expensesby Date Expenses Income Savings Target



Expenses



Savings



Type	2021	2022
Expense	\$303,333	\$364,318
EMIs	\$44,800	\$78,000
Groceries & Food	\$74,000	\$91,000
Health	\$12,000	\$22,000
House Rent	\$132,000	\$152,000
Leisure	\$17,600	\$12,600
Other	\$3,733	\$2,218
Shopping	\$13,000	\$5,000
Trevel	\$6,200	\$1,500
Income	\$771,000	\$896,000
Savings	\$544,400	\$610,900
Total	\$1,618,736	\$1,871,222