

Credit Card Transaction Report

Revenue

57M

Interest

7.98M

Amount

46M

Count

667K

card_category	Sum of Revenue	Sum of total_trans_amt	Sum of interest_earned
Blue	47188612	37840749	6,614,172.62
Gold	2533682	2091362	384,755.16
Platinum	1135608	953314	161,629.05
Silver	5659109	4647596	821,922.98
Total	56517011	45533021	7,982,479.81

Week #

- ☐ Sunday, January 01, 2023
- ☐ Sunday, January 08, 2023
- ☐ Sunday, January 15, 2023
- ☐ Sunday, January 22, 2023
- ☐ Sunday, January 29, 2023

Q4

Q3

Q2

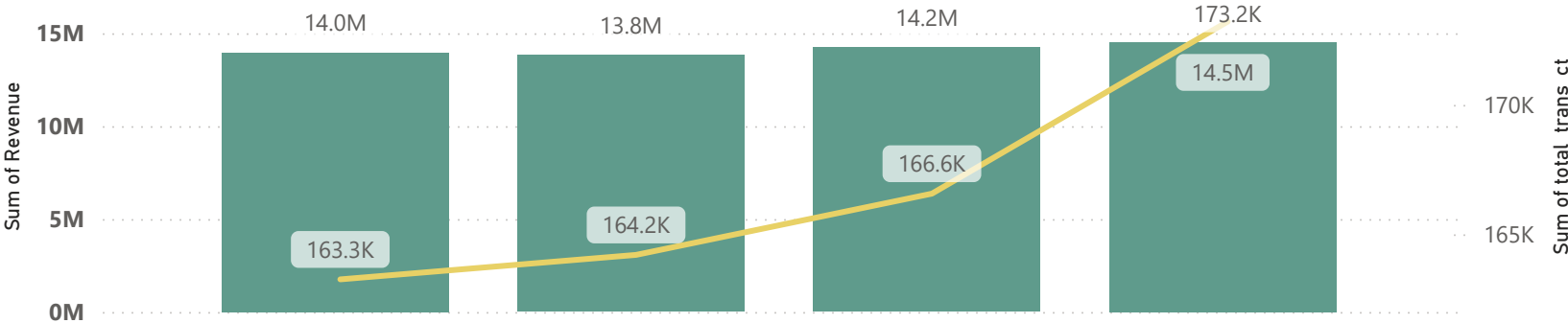
Q1

F

M

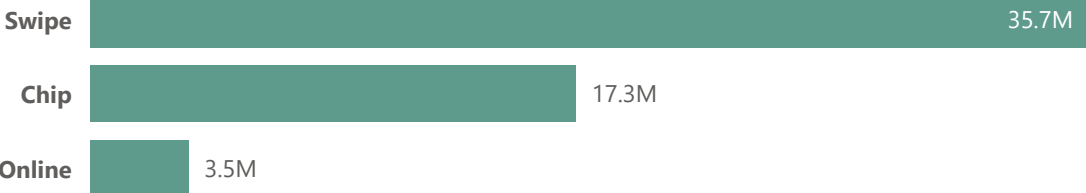
QTR Revenue & Transaction Count

● Sum of Revenue ● Sum of total_trans_ct

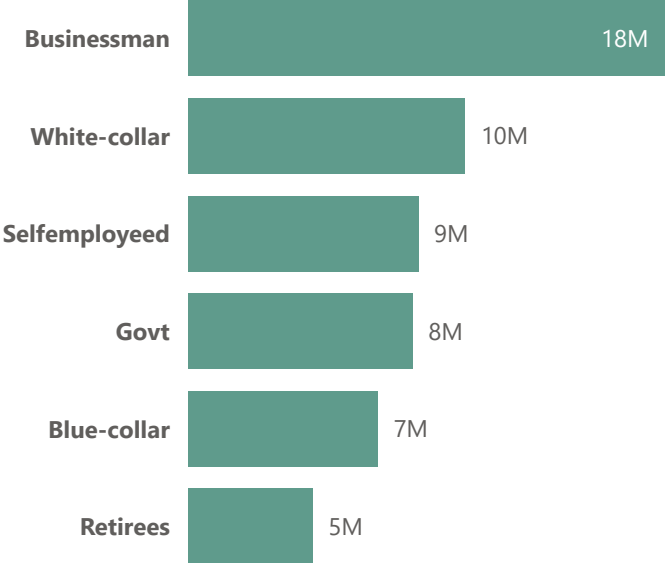


WEEK #	Previous Week Rev	Current Week Rev	Weekly Rev Difference
53	933134	1201601	28.8%
52	1070439	933134	-12.8%
51	1026549	1070439	4.3%
50	980152	1026549	4.7%
49	1008777	980152	-2.8%
48	1047120	1008777	-3.7%
47	1078915	1047120	-2.9%
46	1094927	1078915	-1.5%
45	1063063	1094927	3.0%
44	934631	1063063	13.7%

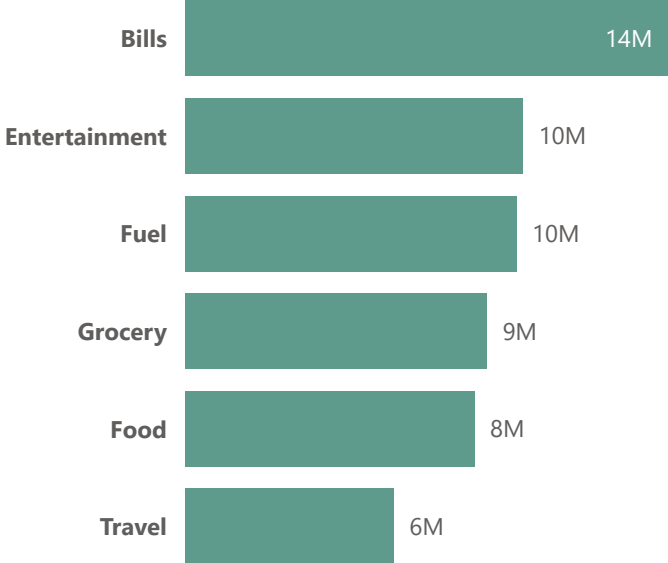
Revenue by Usage



Revenue by Job Type



Revenue by Expenditure Type



Revenue by Card Type

