

Analysis of Criminal Patterns in Baltimore (2010-2016)

For suggestions, please email me at:
abdullahjafri8@gmail.com

Thankyou for reading

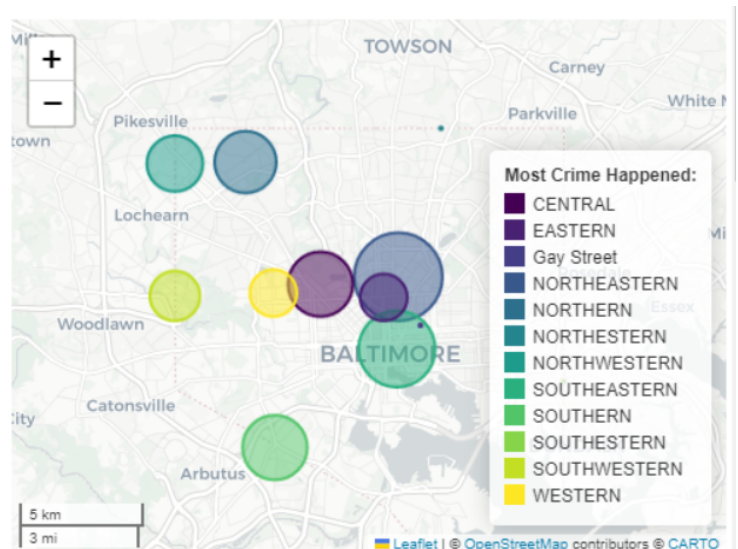
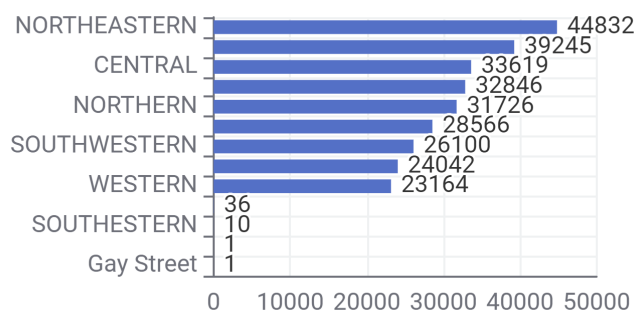
This article analyzes criminal patterns in Baltimore from 2010 to 2016. We analyzed records covering these 12 districts of Baltimore City:

Central, Eastern, Gay Street, Northeastern, Northern, Northeastern, Northwestern, Southeastern, Southern, Southwestern, and Western.

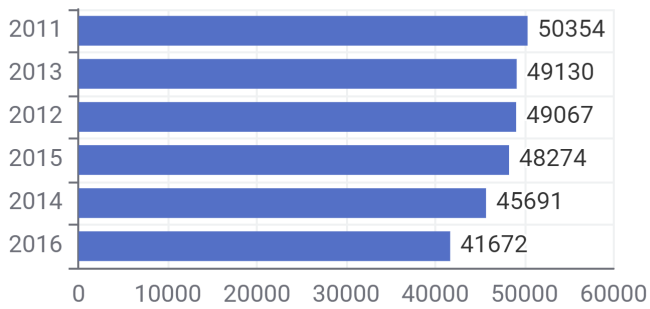
We collected crucial data that can help minimize the city's crime rate.

1. Our findings reveal that most criminal activities occurred in **2011**, followed by **2013**, **2012**, and the least number of crimes were reported in **2016**.
2. Among the months, **August** had the highest number of crimes reported with 26,560 incidents, followed closely by **July** with 26,473 incidents. **February** had the lowest number of reported crimes, with just 17,974 incidents.
3. Most of the crimes occurred between **Baltimore Pen Station** and **John Hopkins Hospital**.
4. In terms of days of the week, **Friday** had the highest number of crimes, while **Sunday** had the lowest.
5. **Downtown** was identified as the most dangerous neighborhood in the city, whereas **Oliver** was the safest with 2,400 crimes reported.
6. Regarding districts, the **Northeastern district had the worst record**, with 44,832 crimes reported throughout the years. In contrast, **Gay Street was the safest**.
7. The most frequently used criminal code was **4E**, followed by **6D**.
8. Additionally, our data shows that approximately **49%** of the reported cases were committed by **insiders**.

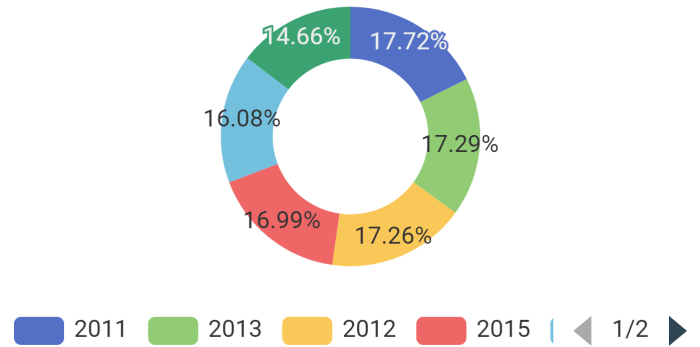
Most recorded criminal activities as per the distri



Crimes Reported per Year:



No of crimes recorded as per year:



Detailed Analysis to a Particular District:

Select the District:

CENTRAL

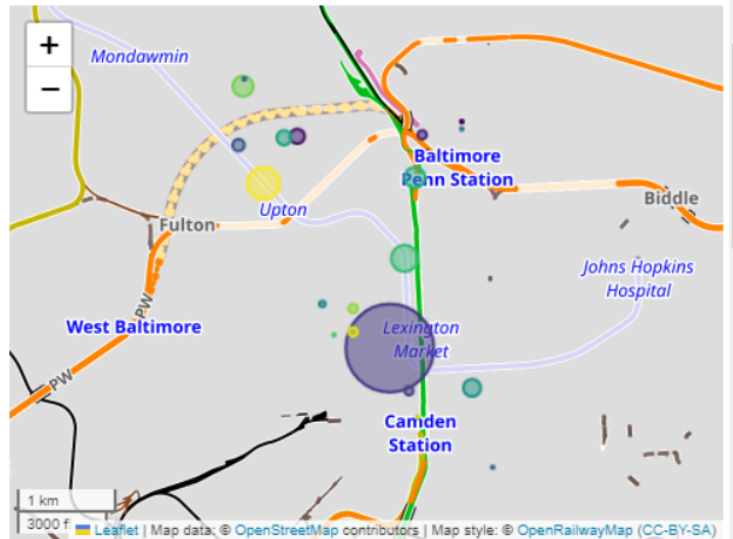
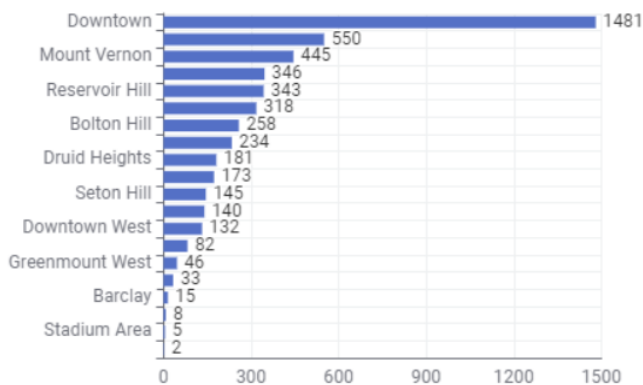
Submit District

Select a Year:

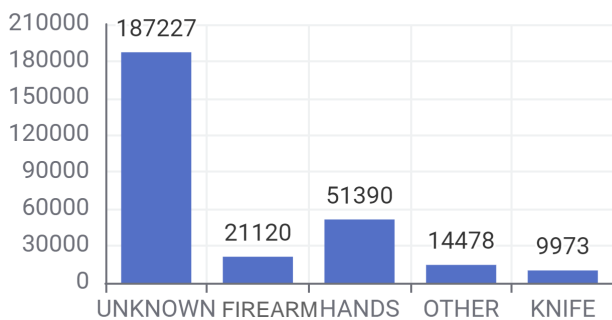
2016

Submit Year

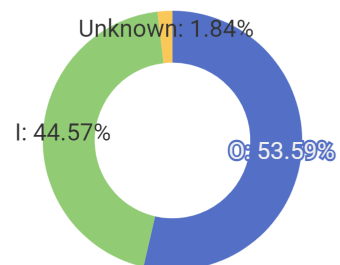
Top 20 most dangerous neighborhood where highest no of crimes



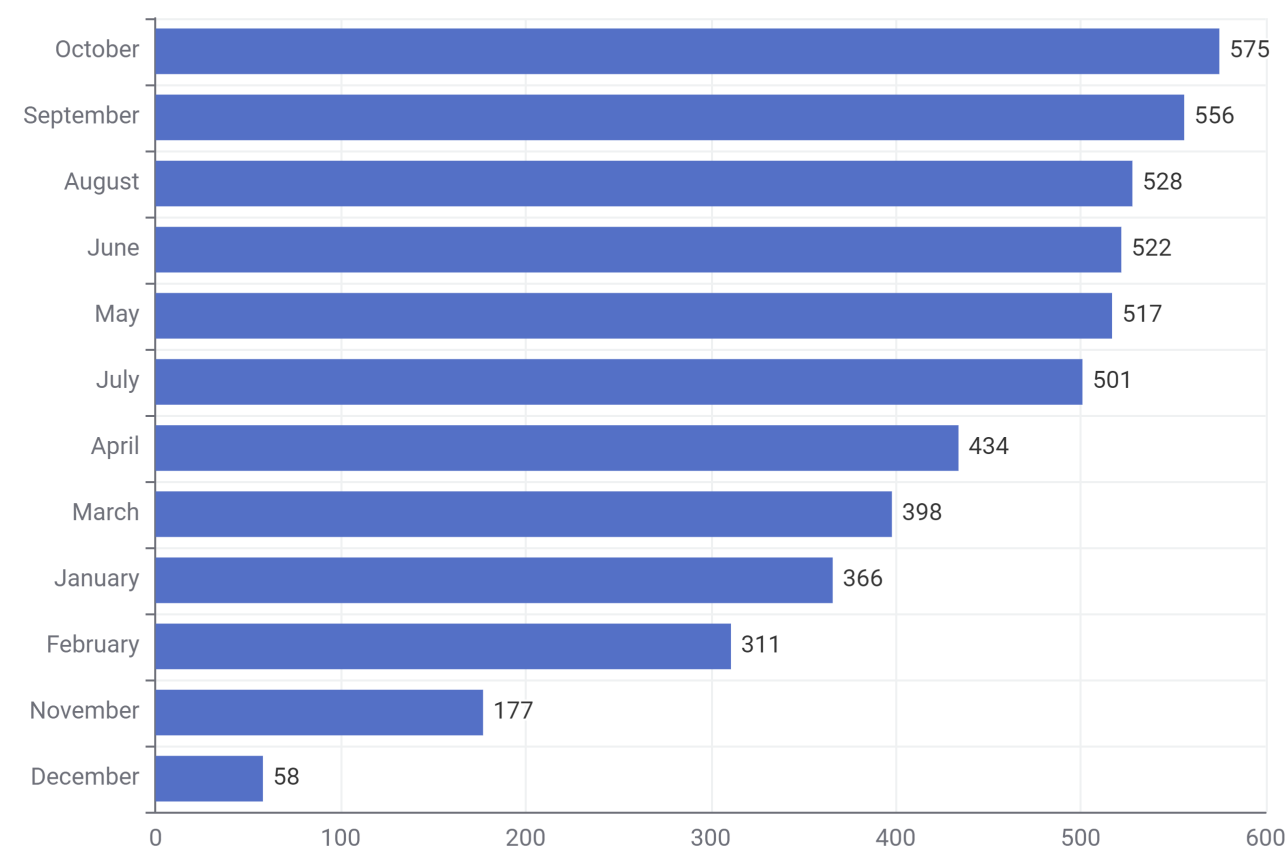
Weapon used:



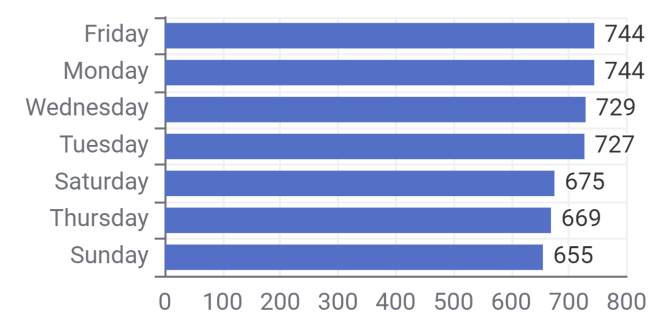
Crime committed by:



No of crimes recorded as per month:



No of crimes recorded as per days:



CrimeCode used:

