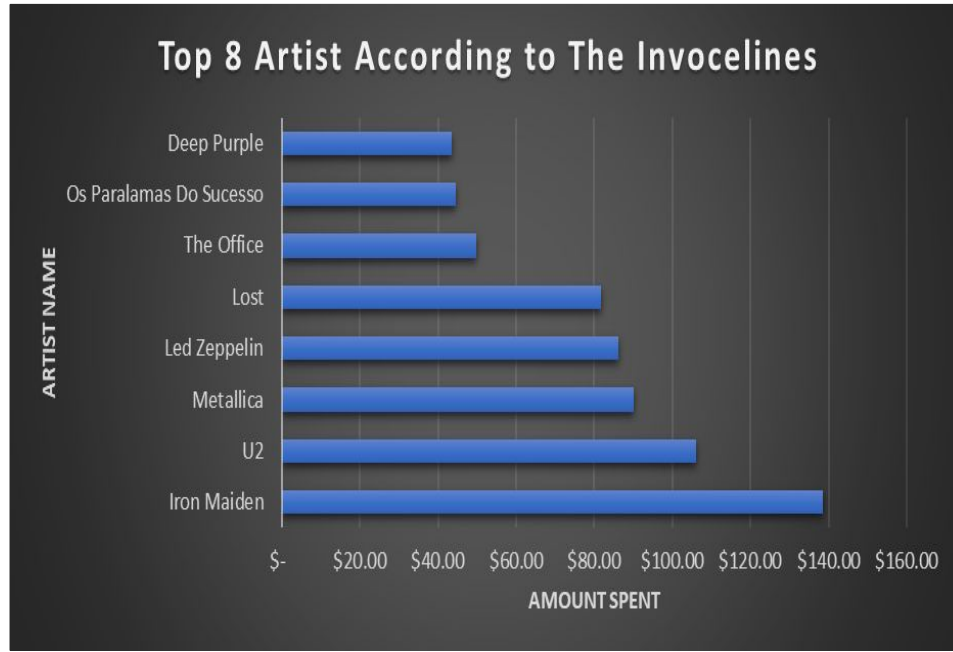


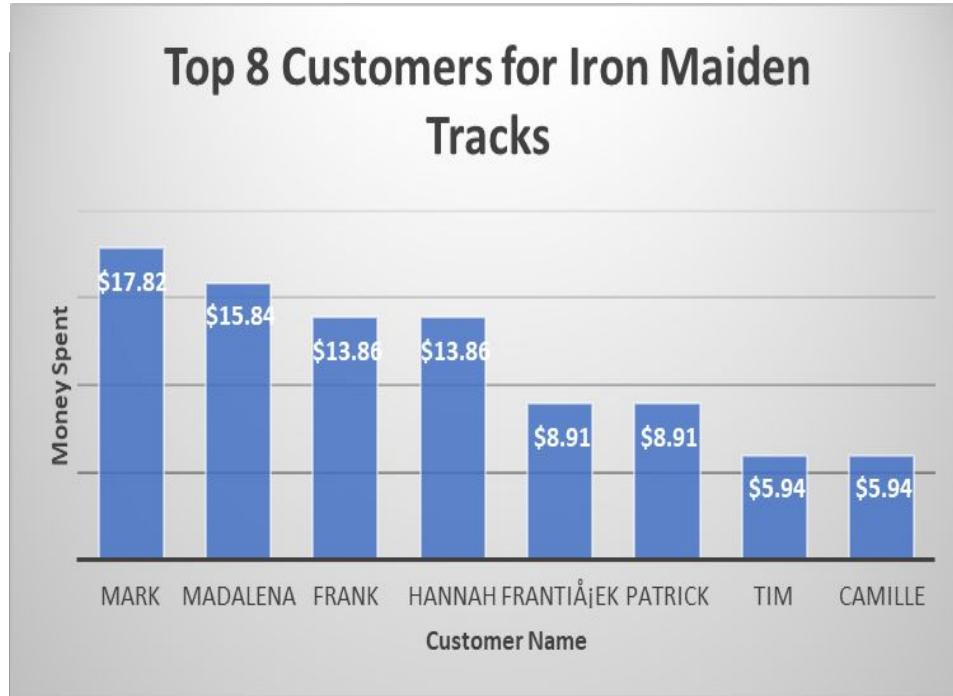
# Who Are The Top 8 artist that earned the most according to the InvoiceLines?



As you can see in the chart, the answer to this question is in first place with a big gap 'Iron Maiden' with around 140\$ amount spent and in the second place U2 with 105\$ amount spent and in the third place we have 'Metallica' with 90\$ amount spent.

As for the 8th place 'Deep Purple', The 8th place does significantly differ from the first place by a big amount (95\$ amount spent difference between the first place and the 8th place).

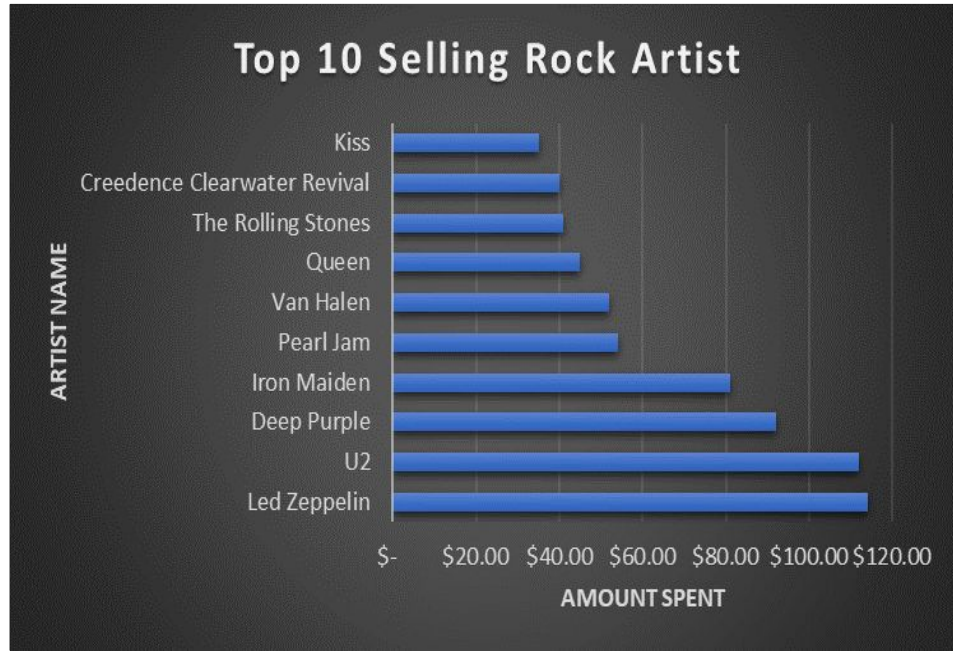
# Who Are The Top 8 Customers for the Top 1 Artist in the Previous Question?



As we can see from the bar chart we can notice the first customer 'mark' is in the lead with a big difference between him and the 8th place where 'Mark 'has spent 17.82\$ and 'Camille' has spent 5.94\$.

The average money spent for the top 8 is 11.38\$ and the median is the same as the average (11.38\$) and we have 13.86\$ for the mode.

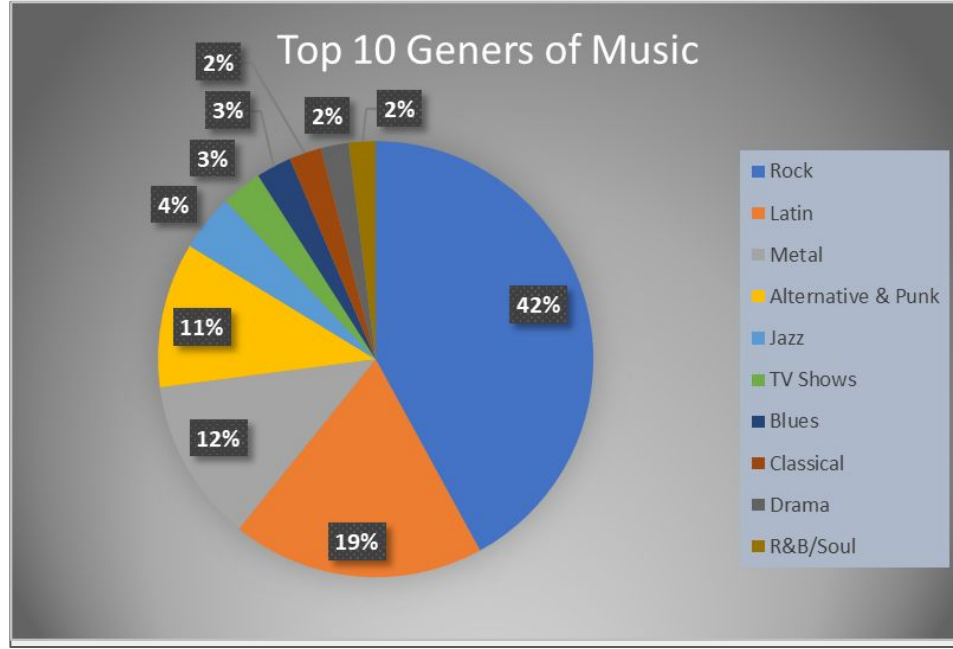
# Who Are The Top 10 Rock Artist on Selling ?



As we can see from the chart where the difference between the top 1 and the top 2 is barely noticeable since we have the top 1 with 114\$ amount spent and the top 2 with 112\$.

The Amount spent difference starts to get bigger from the top 4 where its dramatically fall from 81\$ to 54\$.

# What Are The Top 10 Genres of Music ?



As we can see from the chart we have the top 10 genres and the top 1 "Rock" is significantly bigger than the others where it's in the lead with 42% in sales and in the second place we have the "Latin" with 19% and Metal in the third place with 11%.

The amount of sales for the top 3 are bigger than the sum of the least 7 as you can see from the chart, that does mean there are a lot of request on those top 3 compare to the other Genres.