



Credit Card Transaction Report

Week Number

All

Q4

Q3

Q2

Q1

Gold

Silver

Blue

Platinum

Low

Mid

High

F

M

Revenue

57M

Interest

8.0M

Transaction

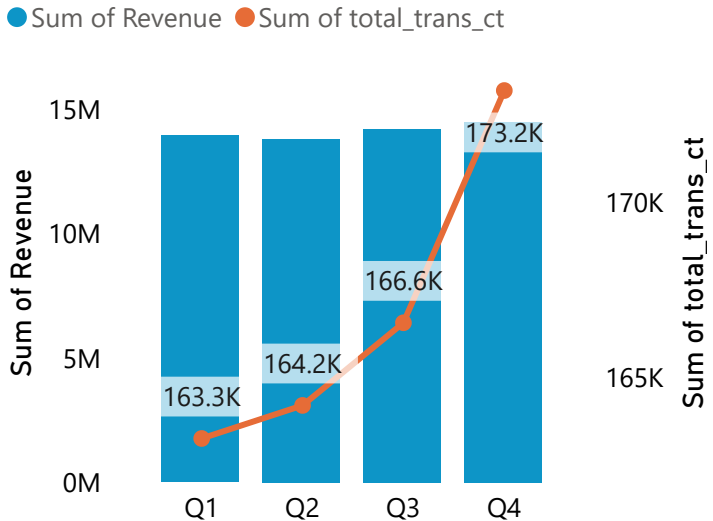
46M

Trans Count

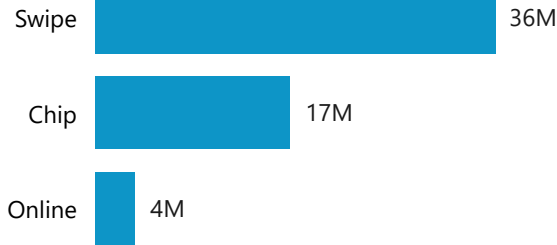
667K

card_category	Sum of Revenue	Sum of total_trans_amt	Sum of interest_earned
Blue	47188612	37840749	66,14,172.62
Gold	2533682	2091362	3,84,755.16
Platinum	1135608	953314	1,61,629.05
Silver	5659109	4647596	8,21,922.98
Total	56517011	45533021	79,82,479.81

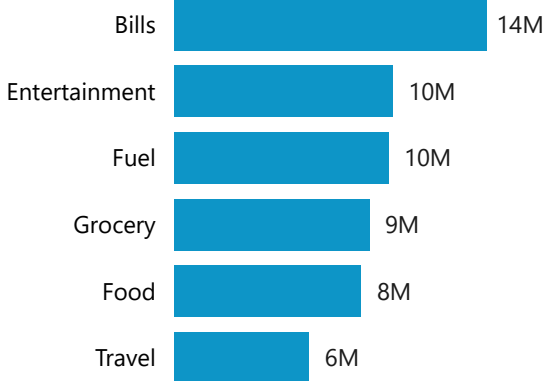
QTR Revenue and Total trans Count



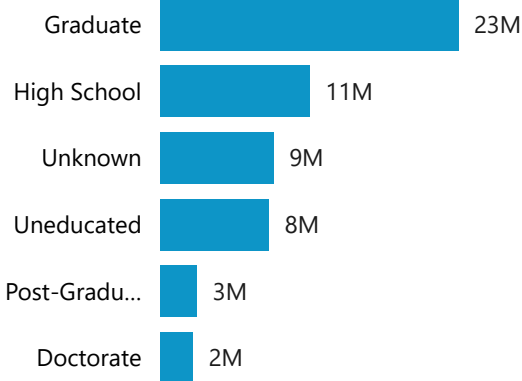
Revenue by Use chip



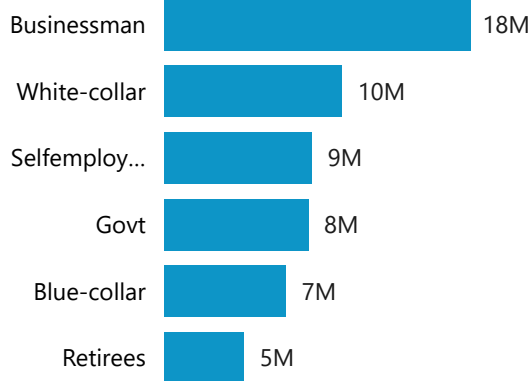
Revenue by Expenditure type



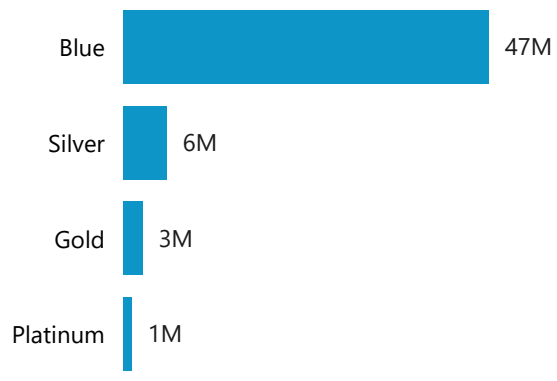
Revenue by Education type



Revenue by Job type



Revenue by Card Category



Credit Card Customer Report

Revenue

57M

Interest

8M

Income

588M

CSS

3.19

Q4

Q3

Q2

Q1

Week Number

All

Gold

Silver

Blue

Platinum

Swipe

Online

Chip

M

31M

F

26M

Revenue by Age Group


20-30

30-40

40-50

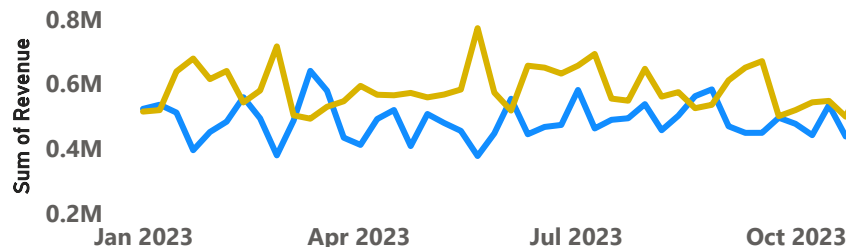
50-60

60+




Revenue by Week

gender F M



customer_job	Sum of Revenue	Sum of interest_earned	Sum of income
Blue-collar	7040606	9,67,751.42	73516911
Businessman	17697472	25,84,604.01	190350431
Govt	8335534	11,82,230.84	90834727
Retirees	4617448	6,41,692.22	49619308
Selfemployeed	8542826	11,41,510.40	77659931
Total	56517011	79,82,479.81	587599783

Revenue by Top 5 States




Revenue by Marital Status

Married

Single

Unknown

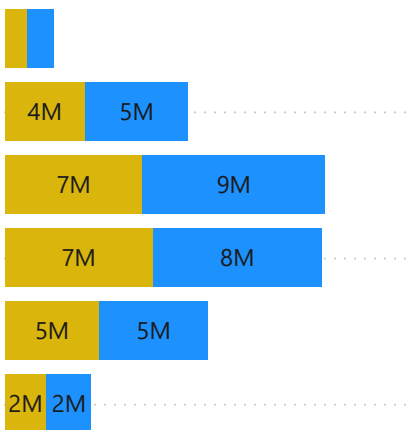


Revenue by Dependent Count

4

2

0

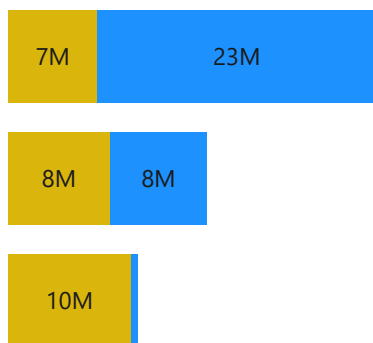


Revenue by Income Group

High

Mid

Low



Revenue by Education

Graduate

High Sc...

Unknown

Uneduc...

Post-Gr...

Doctorate

