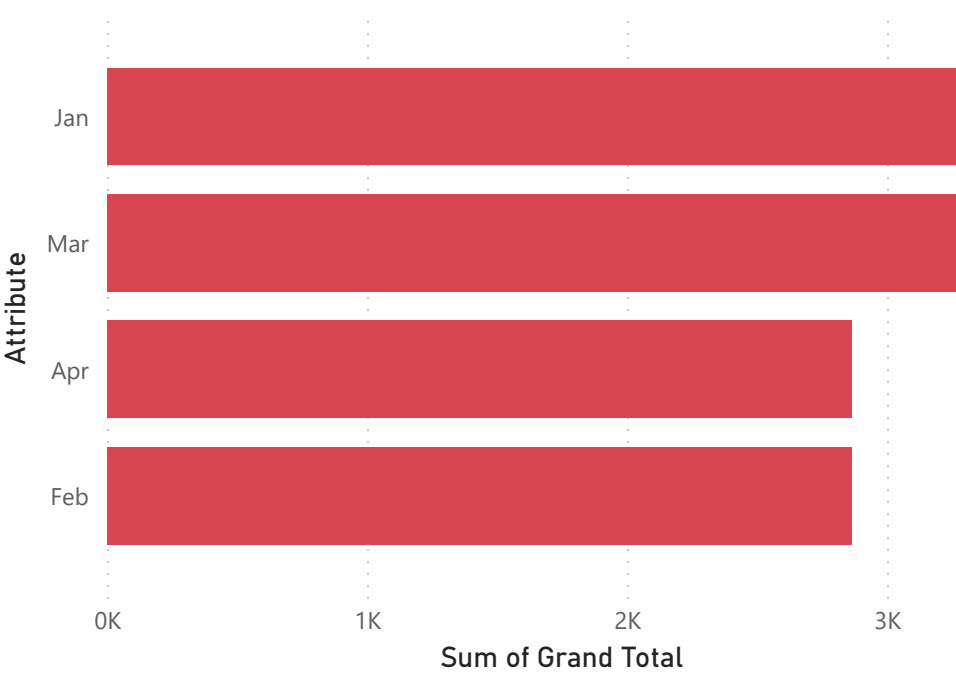


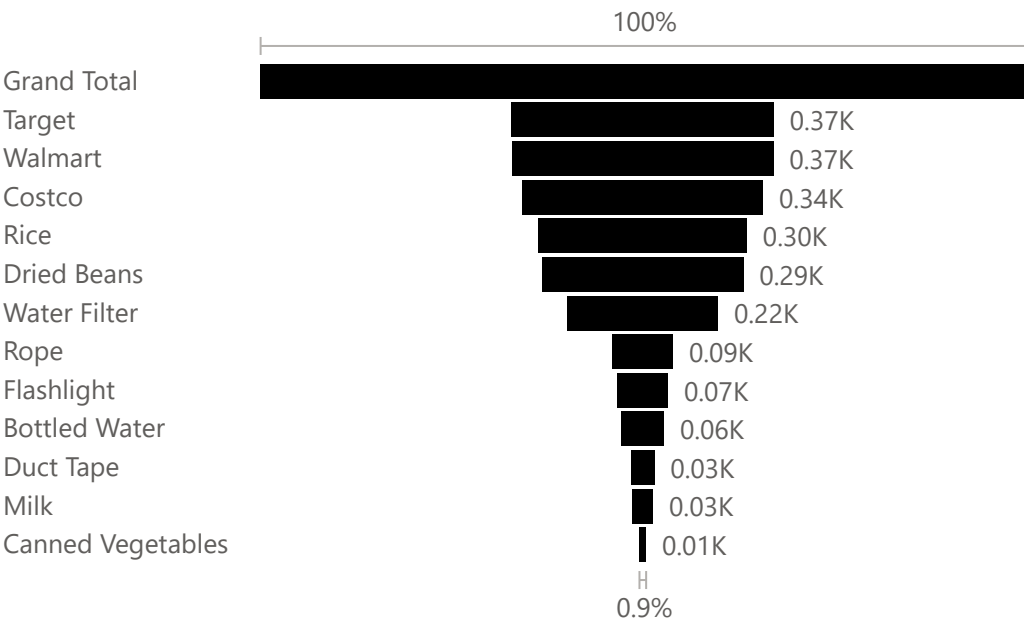
Products and Location



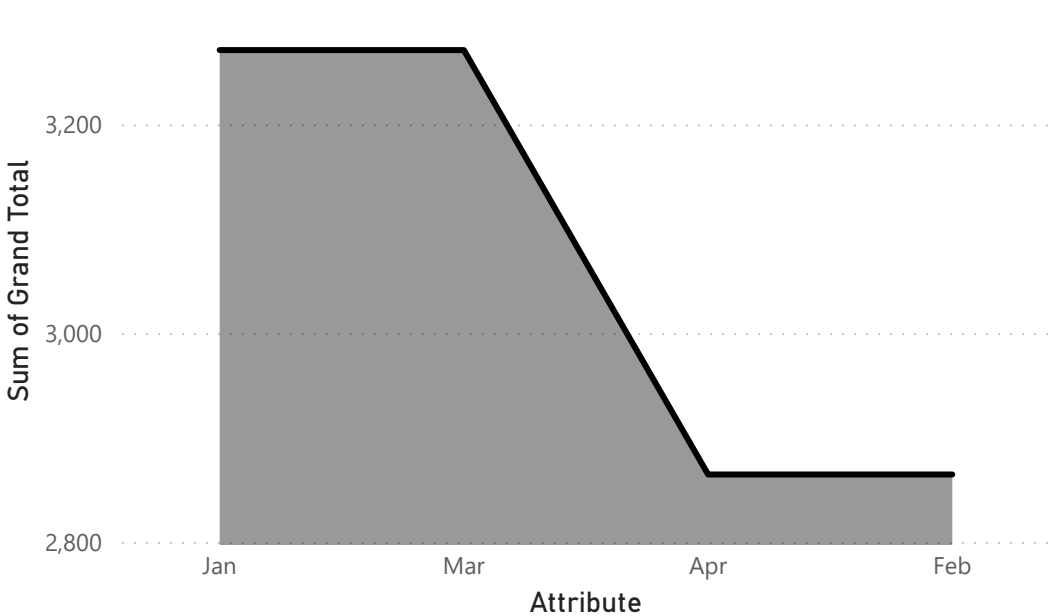
Sum of Grand Total by Attribute



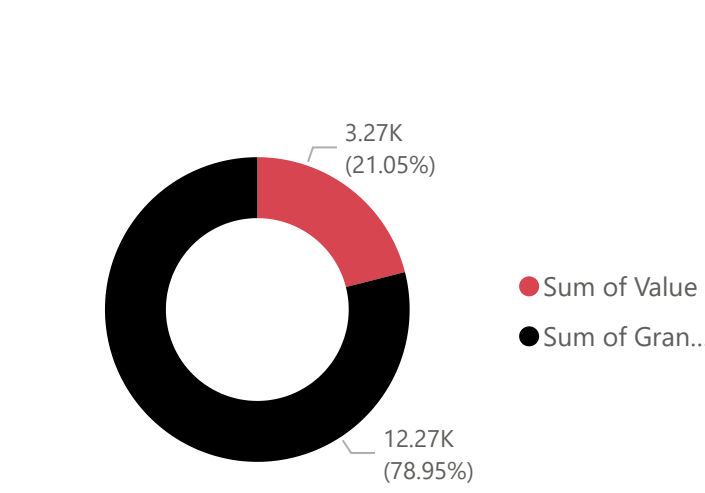
Sum of Value by Row Labels



Sum of Grand Total by Attribute



Sum of Value and Sum of Grand Total



Year	Quarter	Month	Day	Products
2022	Qtr 1	January	1	Bottled Water
2022	Qtr 1	January	1	Canned Vegetables
2022	Qtr 1	January	1	Dried Beans
2022	Qtr 1	January	1	Milk
2022	Qtr 1	January	1	Rice
2022	Qtr 1	February	1	Bottled Water
2022	Qtr 1	February	1	Canned Vegetables
2022	Qtr 1	February	1	Dried Beans
2022	Qtr 1	February	1	Milk
2022	Qtr 1	February	1	Rice
2022	Qtr 1	March	1	Bottled Water
2022	Qtr 1	March	1	Canned Vegetables
2022	Qtr 1	March	1	Dried Beans
2022	Qtr 1	March	1	Milk
2022	Qtr 1	March	1	Rice