

Hotel Data Analysis

1/2/2018 9/14/2020

hotel country

All All

\$29.12M

Revenue

\$104.47

Average of adr

368K

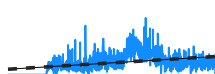
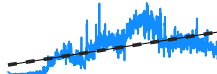
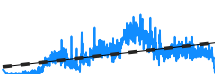
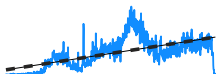
Total Nights

25.81%

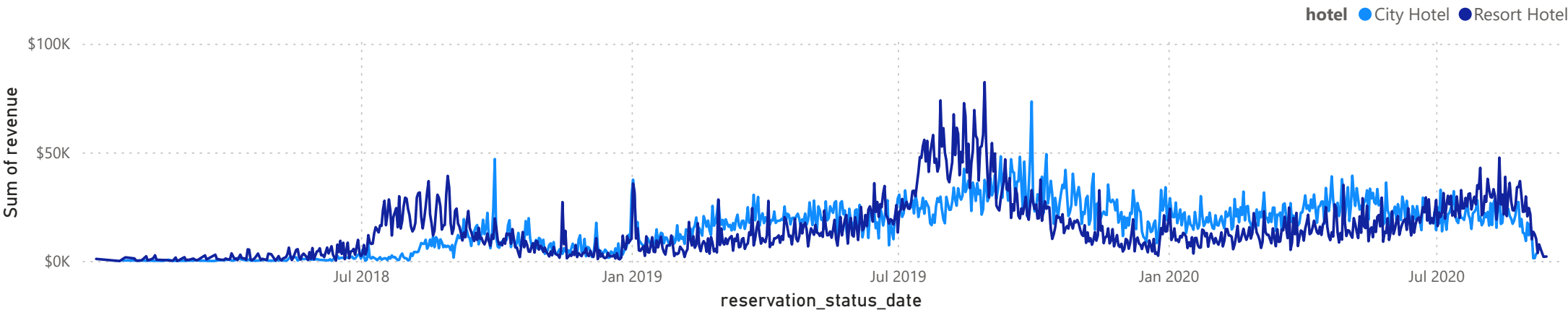
Average of Discount

8692

Car spaces



Sum of revenue by reservation_status_date and hotel



Year	Sum of revenue	Sum of required_car_parking_spaces	Parking Percentage
2018	\$3,725,019.55	1283	2.49%
2019	\$15,497,129.45	5161	2.50%
2020	\$9,896,131.05	2248	2.05%
Total	\$29,118,280.06	8692	2.36%

Sum of revenue by hotel

