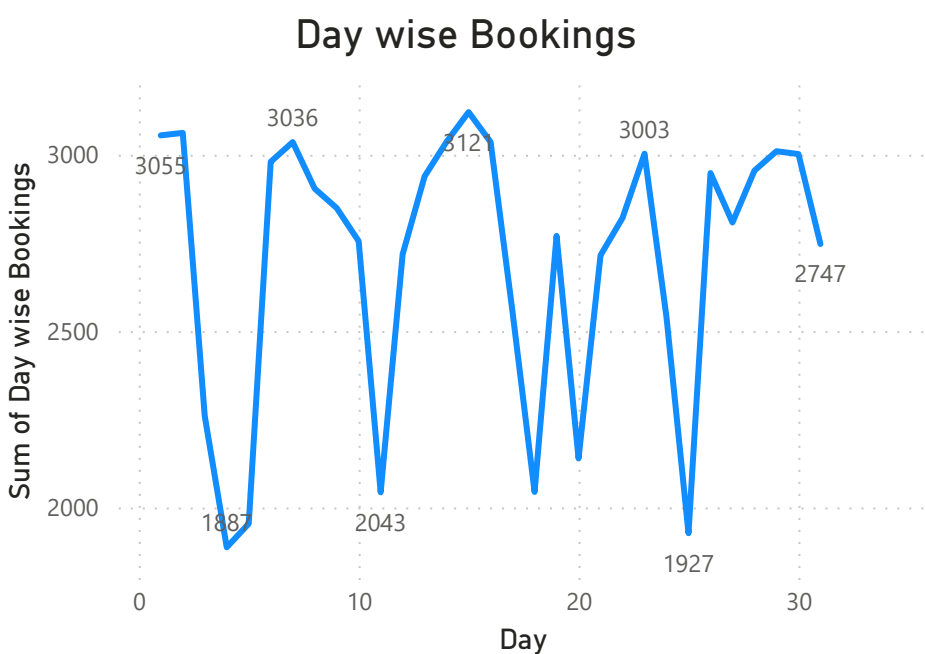
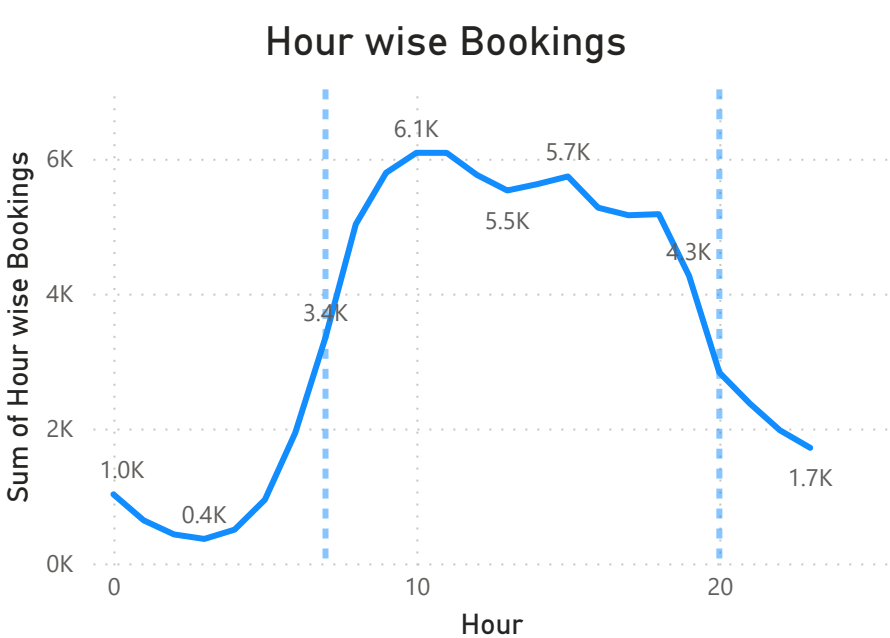
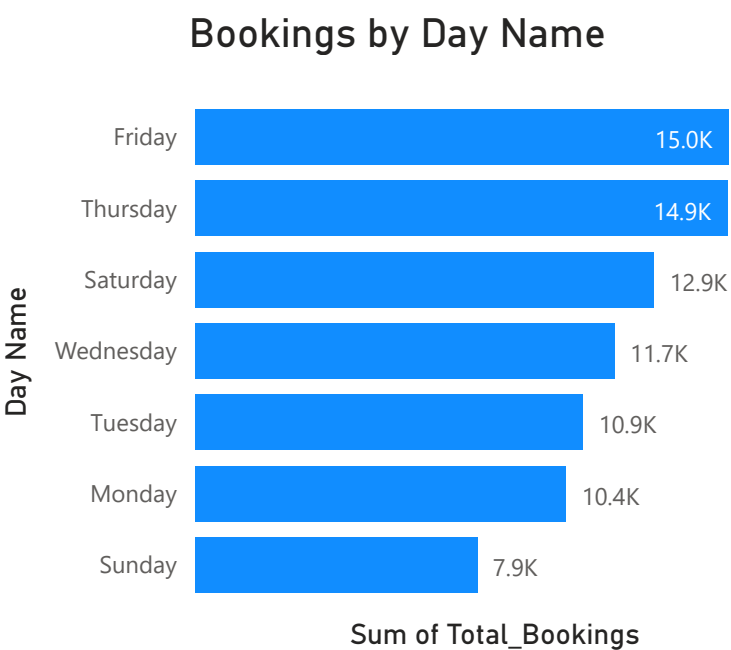
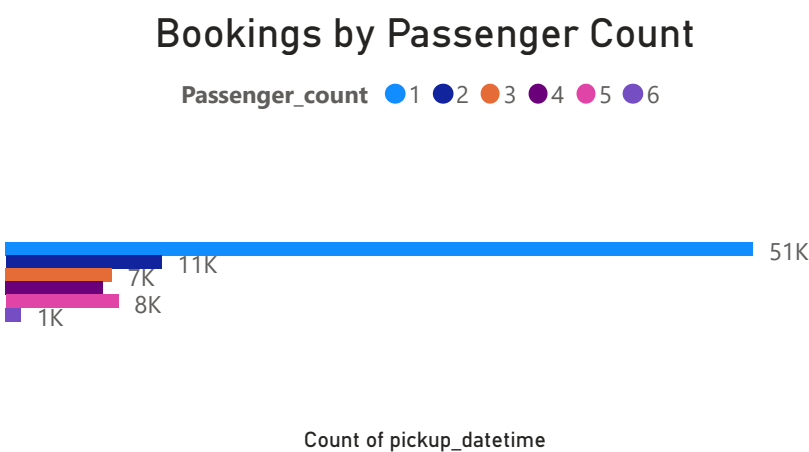
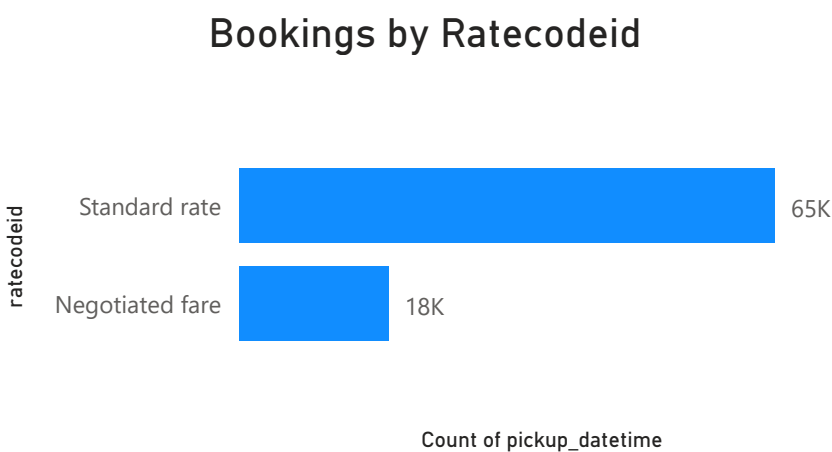
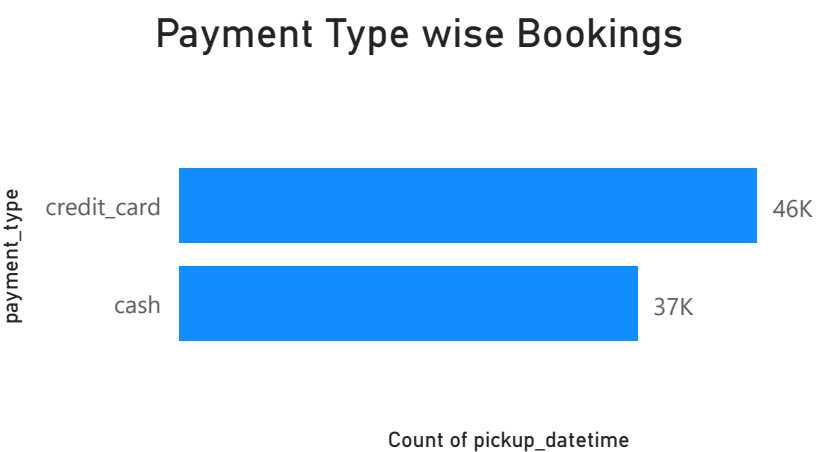


Yellow Taxi Trip Records From 2021-07-01 To 2021-07-31

Total Bookings	Total Revenue	Average Trip Distance	Bookings by Above Average Trip Distance	Bookings by Below Average Trip Distance	Month Average Bookings
84K	\$2.02M	194.52	227	83K	2697



Total Pickup Locations

253

Total Dropoff Locations

258

Total Locations in Dropoff
not in Pickup

5

Total Passengers
Travelled

164K

Top 20 Pickup Locations by
Average Fare

PULocationID	Sum of Average_Pickup_Fare
23	91
214	79
221	75
6	74
84	72
5	68
118	67
132	65
115	57
156	57
27	57
187	56
265	56
99	55
253	54
252	54
117	53
201	53
86	51
211	51

Bottom 20 Pickup Locations by
Average Fare

PULocationID	Sum of Bottom_10_Pickup_L
264	9
193	13
24	16
41	16
74	16
166	17
172	17
42	17
43	17
75	17
7	18
82	18
129	19
152	19
196	19
260	19
52	19
236	20
65	20
83	20
95	20

Top 20 Dropoff Locations by
Average Fare

DOLocationID	Sum of Top 20 Dropoff L
1	102
115	62
118	76
156	65
176	68
187	75
2	72
204	98
206	84
214	87
221	68
23	92
245	63
265	55
30	67
44	58
5	73
6	87
84	75
86	54

Bottom 20 Dropoff Locations by
Average Fare

DOLocationID	Sum of Bottom 20 Dropoff L
129	18
189	18
260	18
7	18
82	18
95	18
145	17
236	17
238	17
263	17
52	17
83	17
43	16
116	15
75	15
151	14
40	14
152	13
166	13
24	13
42	13
74	13
193	12
264	12
41	12