

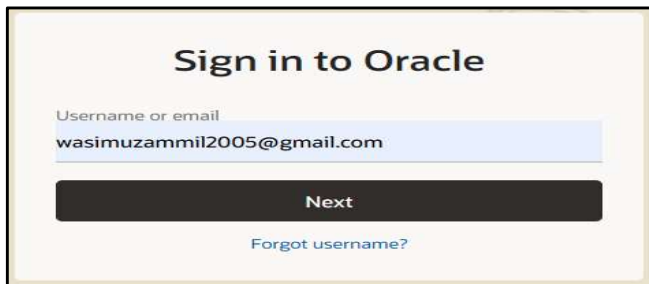
STEP 1: Download the file for your respective platform



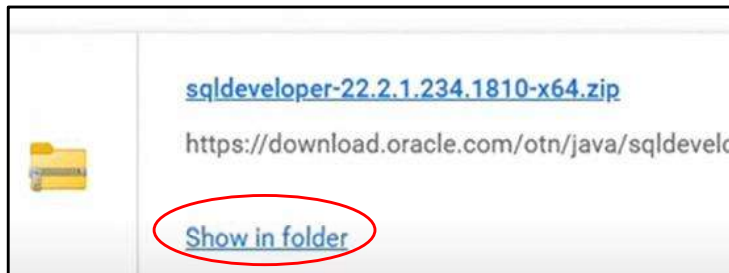
STEP 2: Accept terms and services to download zip file



STEP 3: Sign In to your Oracle account



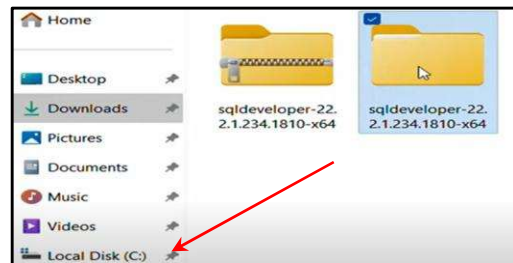
STEP 4: After Downloading select show in folder



STEP 5: Extract the zip file



STEP 6: Cut-Paste the respective folder in C drive



STEP 7: Go to the folder and click on sqldeveloper.exe



STEP 8: SQL Developer is installed successfully

