

Credit Card Transaction Report

Revenue

55M

Total Amount

45M

Intrest

7.84M

Total Transaction

656K

Q4

Q3

Q2

Q1

Week_Start_Date

All

MEDIUM

LOW

HIGH

F

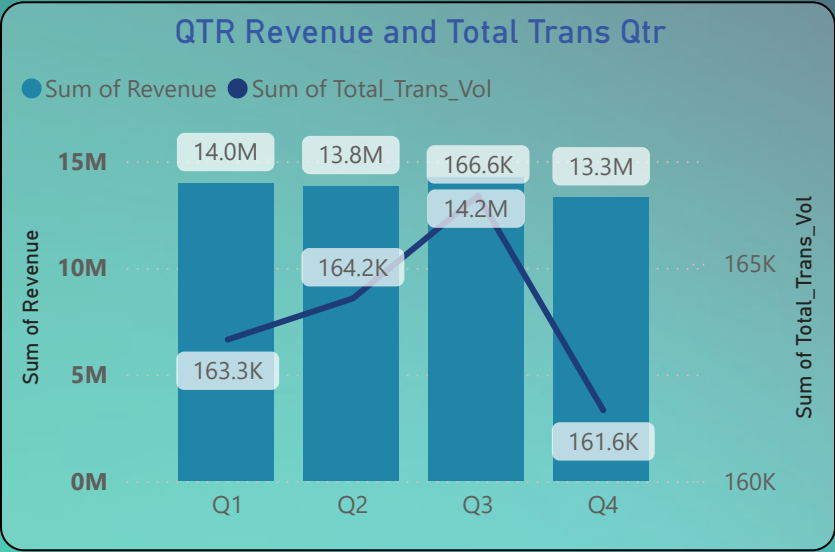
M

Silver

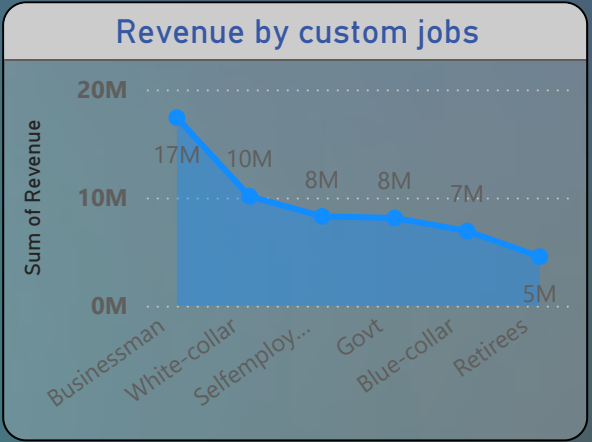
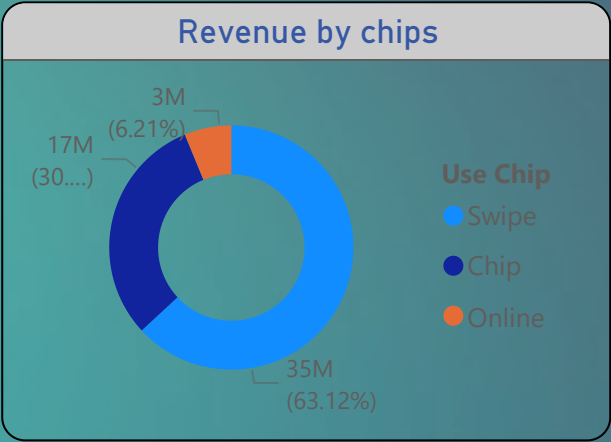
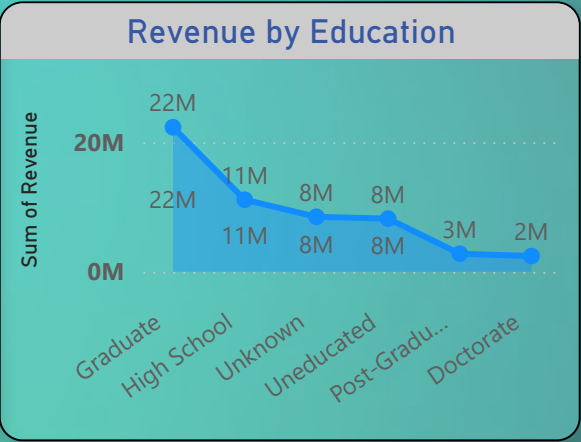
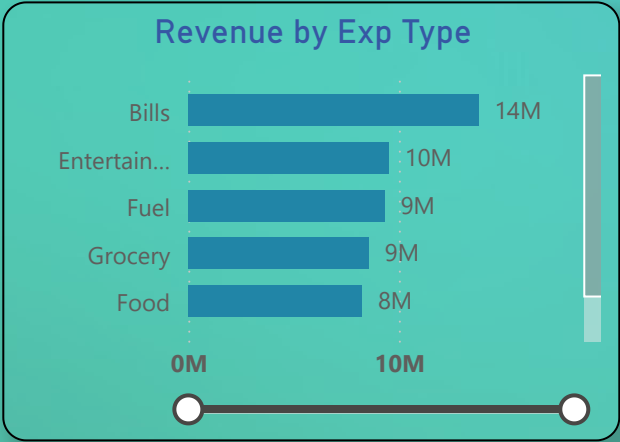
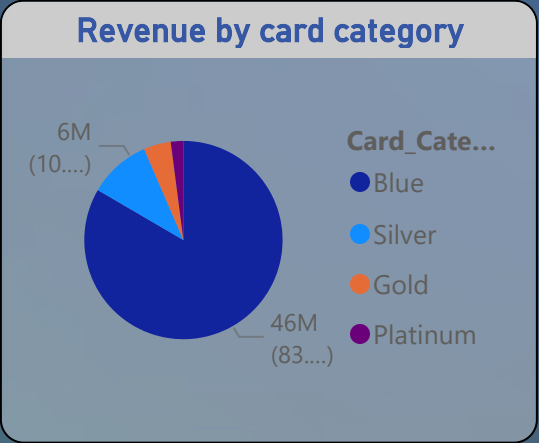
Blue

Gold

Platinum



Card_Category	Sum of Revenue	Sum of Total_Trans_Amt	Sum of Interest_Earned
Blue	46139398	36957875	64,95,887.74
Silver	5586332	4586746	8,12,081.28
Gold	2454072	2024078	3,73,784.16
Platinum	1135608	953314	1,61,629.05
Total	55315410	44522013	78,43,382.23



Credit Card customer Report

Revenue

55M

Income

576M

Intrest

7.84M

CSS

3.19

Q4

Q3

Q2

Q1

Week_Start_Date

All

M

F

30M

25M

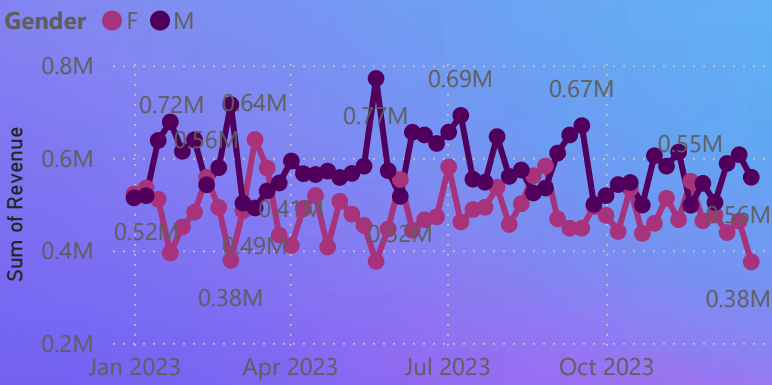
Swipe

Online

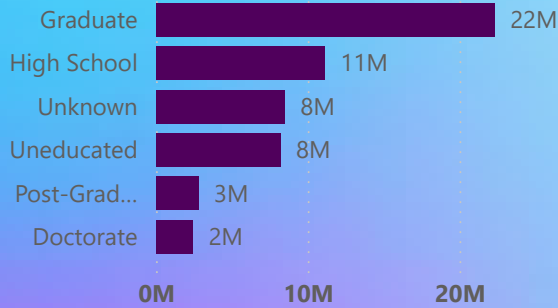
Chip

Customer_Job	Sum of Revenue	Sum of Interest_Earned	Sum of Income
Businessman	17387832	25,39,390.31	186959919
White-collar	10114656	14,41,073.93	103930055
Selfemployeed	8261758	11,19,741.81	75313288
Govt	8111701	11,60,016.37	88773989
Blue-collar	6904279	9,52,800.57	72262158
Retirees	4535184	6,30,359.24	48675030
Total	55315410	78,43,382.23	575914439

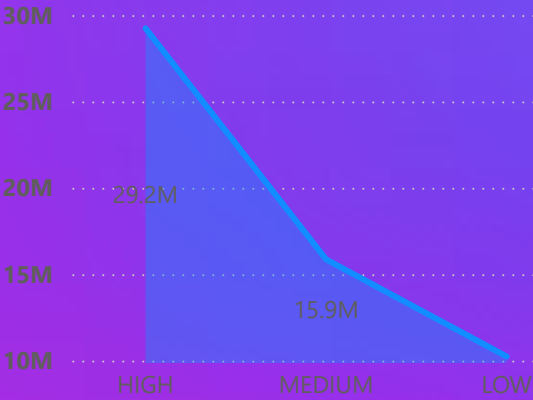
Revenue by Year, Month, Day and Gender



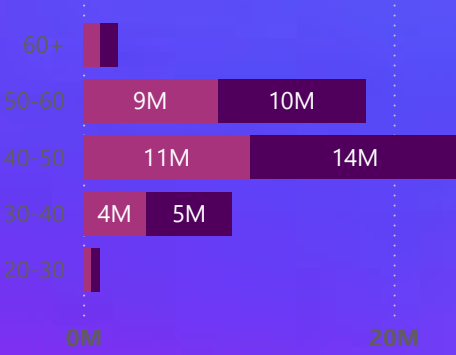
Revenue by Education



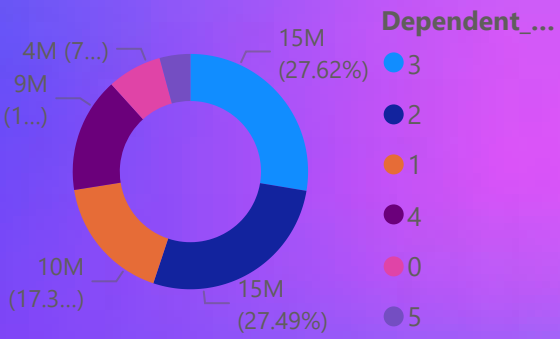
Income Group



Age Group and Gender



Department count



State by Revenue

