

HR Dashboard

Full insight

Total Employees

1470

Male



882

60%

Female



588

40%

Home

Action

Details

Not due for promotion

1398

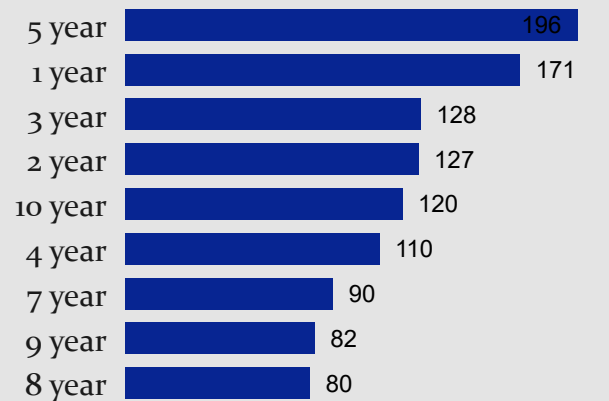
95.10%

Due for promotion

72

4.90%

Service years



0 100 200

Active Workers

1,353

92.0%

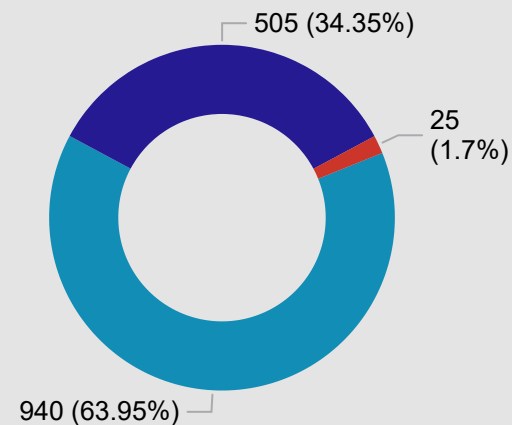
Next retreachment

117

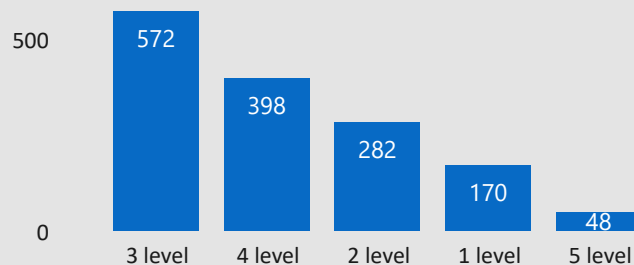
8.0%

Distance from Office

distance ● Very close ● Close ● Very far



Job Level View



HR Dashboard

Full insights

Total Employees

1470

Male



882

60%

Female



588

40%

Home

Action

Details

EmployeeNumber	Due for promotion
58	1
80	1
83	1
117	1
119	1
145	1
162	1
165	1
244	1
259	1
264	1
302	1
319	1
329	1
343	1
373	1
387	1
429	1
436	1
Total	72

EmployeeNumber	Will be retrenched
23	1
36	1
58	1
80	1
81	1
119	1
131	1
158	1
162	1
165	1
202	1
244	1
253	1
254	1
259	1
264	1
302	1
319	1
329	1
Total	117

Those are the set of employees that would either need to be promoted or retired



HR Dashboard

Full insights

Total Employees

1470



Male

882
60%



Female

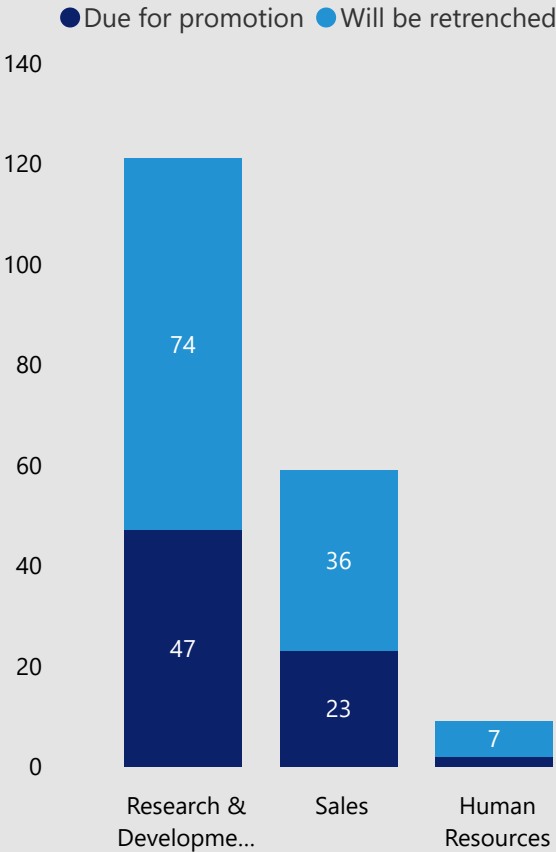
588
40%

Home

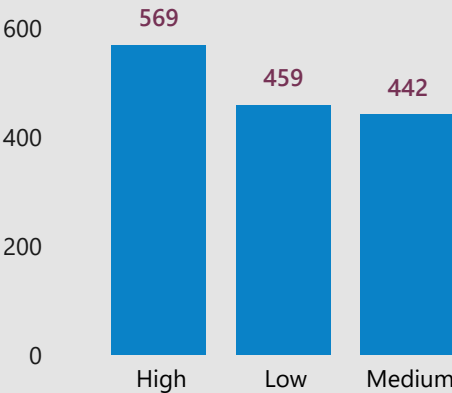
Action

Details

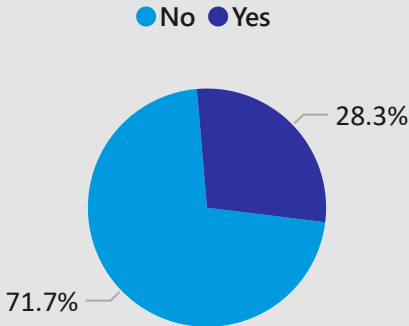
Due for promotion and due for retirement by Department



Total Emp by Job satisfaction



Emp by Over Time



High Rating

84.6%

Low Rating

15.4%

JobRole	total emp	Due for promotion	Will be retrenched
Healthcare Representative	131	16	13
Human Resources	52		1
Laboratory Technician	259	3	5
Manager	102	22	44
Manufacturing Director	145	4	9
Research Director	80	8	20
Research Scientist	292	3	5
Sales Executive	326	16	20
Sales Representative	83		
Total	1470	72	117