

Research Method

Module 4

Abhishek Kumar (18208)

DATASET :

The data refers to information about the Gross Capital Formation (GCF) in different segments of Industry mining, manufacturing and construction from 2004-05 to 2010-11 for the 12th Five-Year Plan (2012-17). The data has been sourced from the Economic Survey 201112.

URL of the dataset:

[https://data.gov.in/catalog/gross-capital-formation-gcf-industry?](https://data.gov.in/catalog/gross-capital-formation-gcf-industry?filters%5Bfield_catalog_reference%5D=88181&format=json&offset=0&limit=6&sort%5Bcreated%5D=desc)

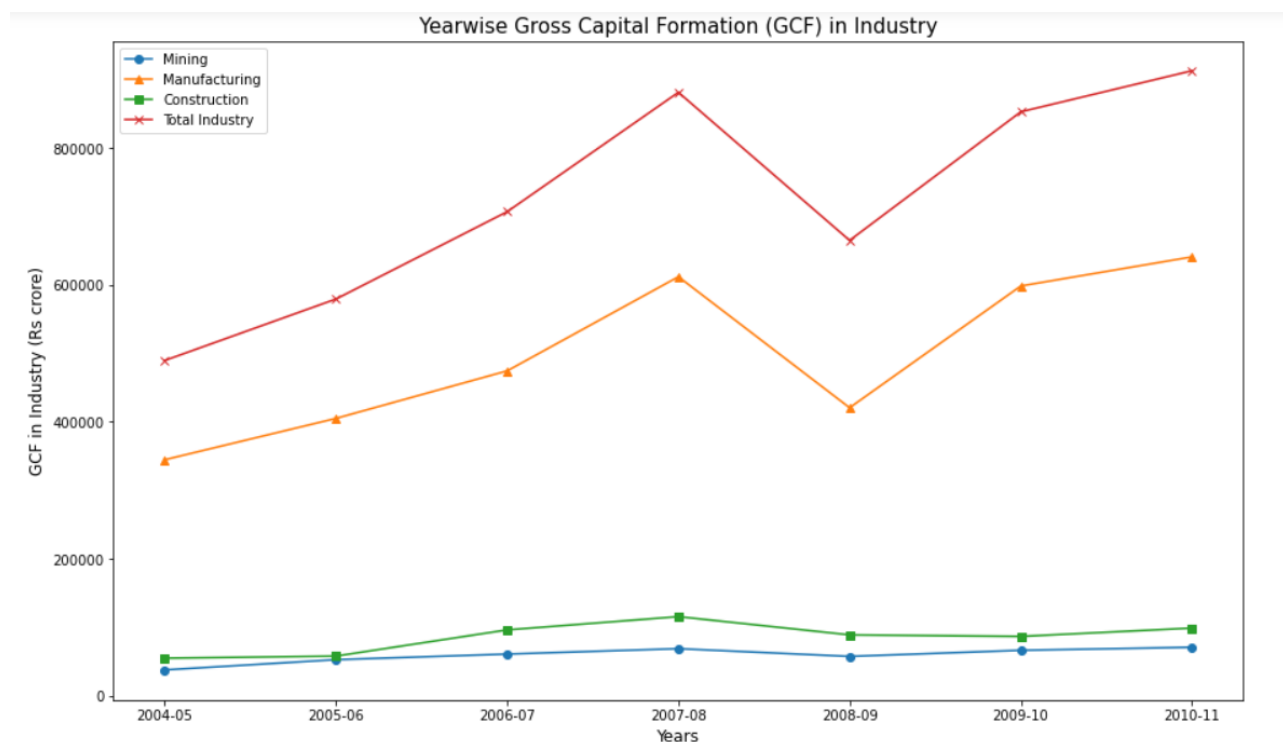
[filters%5Bfield_catalog_reference%5D=88181&format=json&offset=0&limit=6&sort%5Bcreated%5D=desc](https://data.gov.in/catalog/gross-capital-formation-gcf-industry?filters%5Bfield_catalog_reference%5D=88181&format=json&offset=0&limit=6&sort%5Bcreated%5D=desc)

OBSERVATIONS:

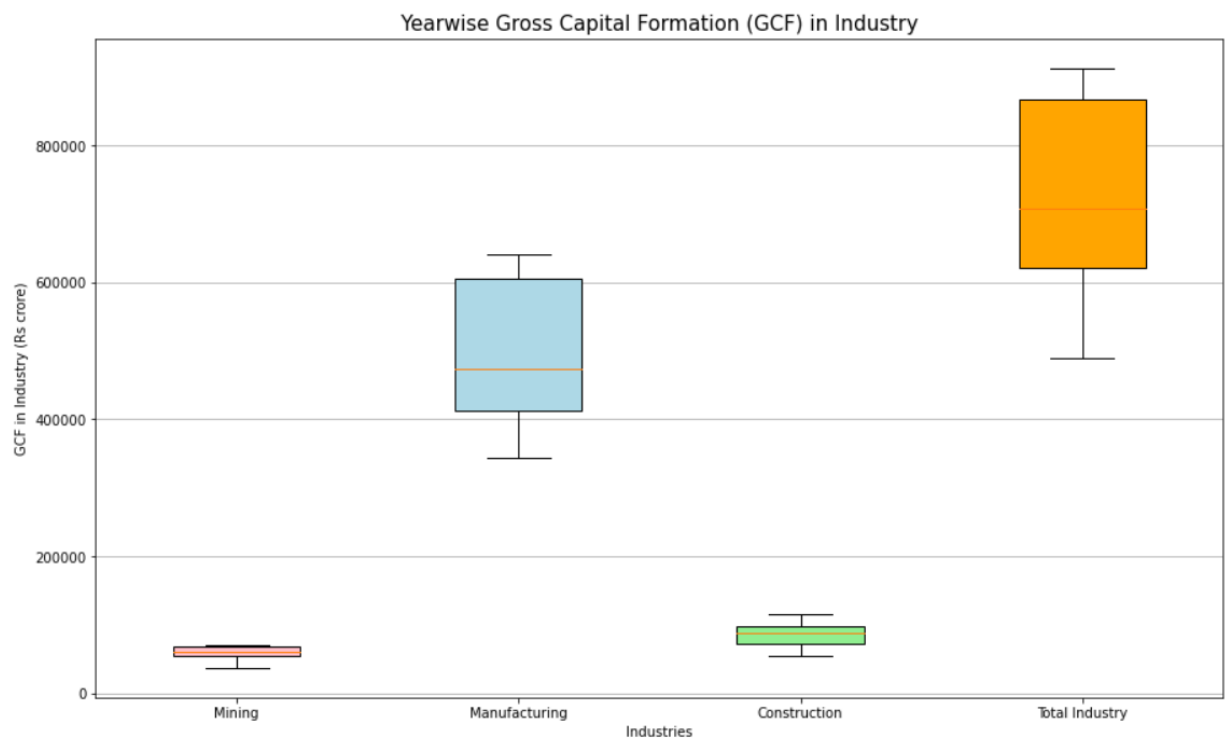
Above line plot shows that there was a growth in Gross Capital Formation (GCF) in Manufacturing, Construction and Mining between 2004- 2008. Then there is fall GCF, due to 2008 market crash and again growth in 2009-2011. Similar we can see in scatter plot.

Through box plot we can say, manufacturing sector was the main contributor of GCF in between 2004-2011.

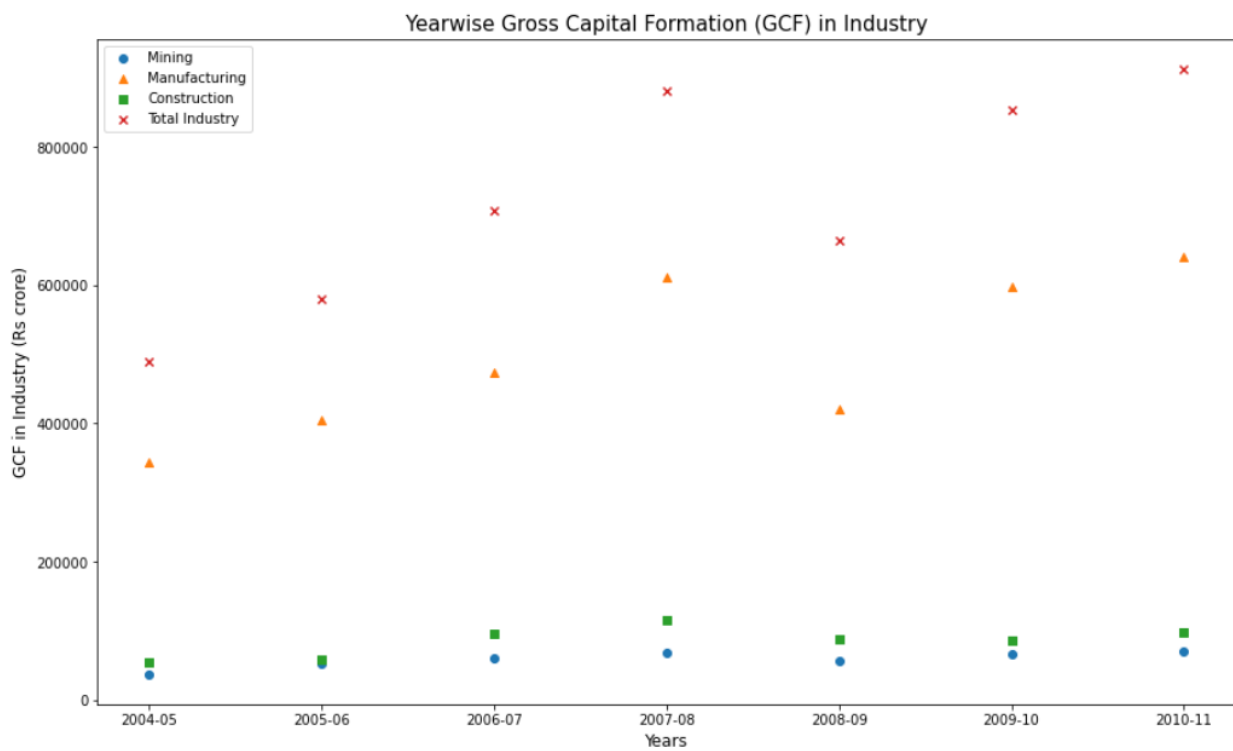
PLOTS :



Line Plot



Box Plot



Scatter Plot