

Credit Card transaction Report

Week days

All

Q1

Q2

Q3

Q4

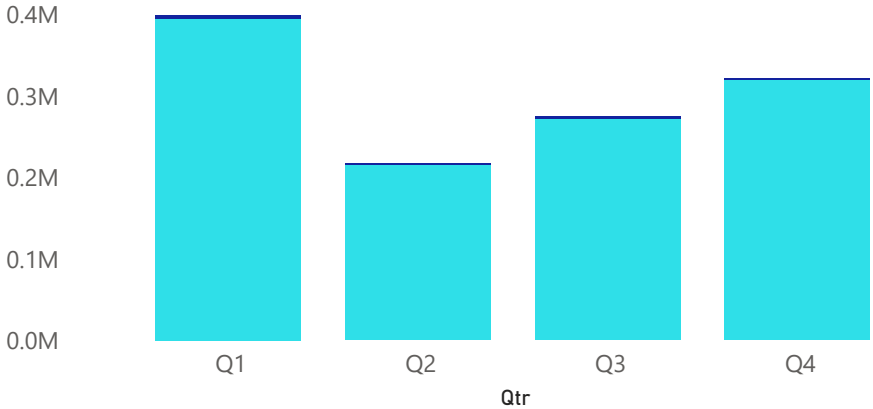
F

M

Blue

Sum of Revene and Sum of Total_Trans_Ct by Qtr

Sum of Revene Sum of Total_Trans_Ct



Total Intrest

139K

Transaction

1M

Count

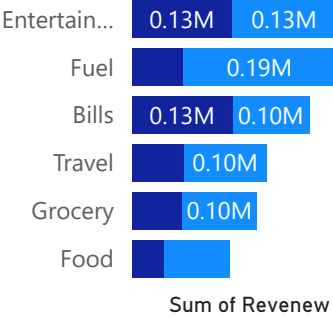
12K

Total revenew

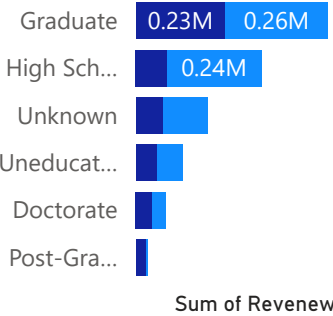
1M

Card_Category	Sum of Revenew	Sum of Interest_Earned	Sum of Total_Trans_Amt
Silver	72777	9842	60850
Gold	79610	10971	67284
Blue	1049214	118285	882874
Total	1201601	139098	1011008

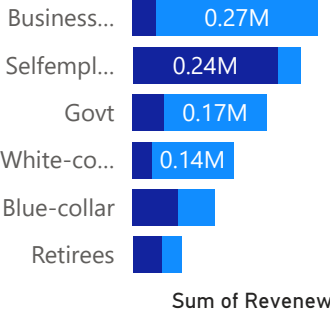
Revenew By expense



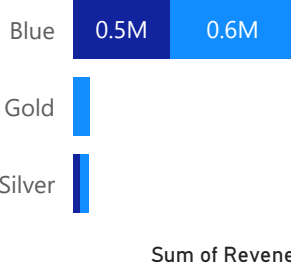
Revenew by education



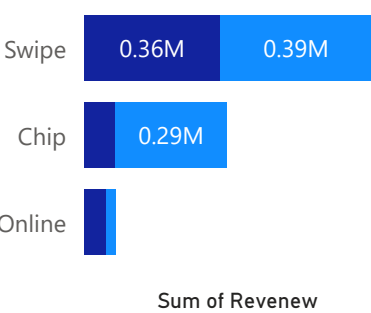
Revenew by Job



Revenew by Card_Category



Revenew by Use Chiip



Credit Card customer Report

Q1

Q2

Q3

Q4

F

M

Blue

Swipe

Chip

Total Intrest

139K

Total Car Owners

185

Income

12M

Age

46.0

Satisfaction
score

3.49

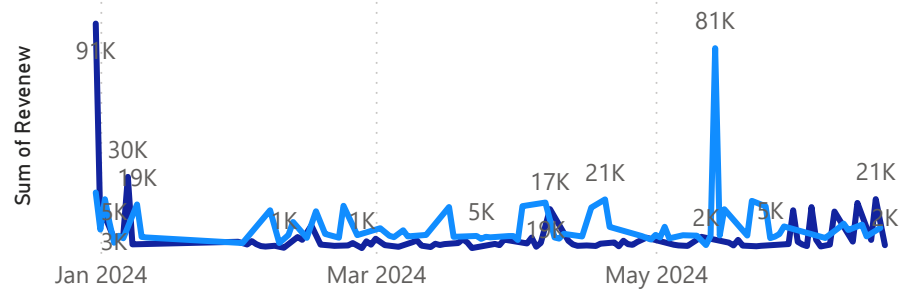
Week days

All



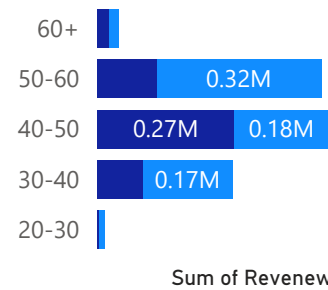
Revenew by week

Gender ● F ● M



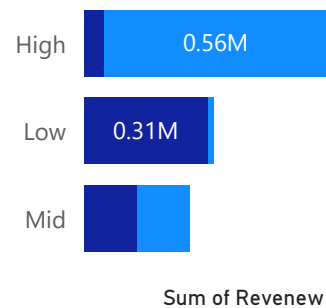
Customer age group

Gen... ● F ● M

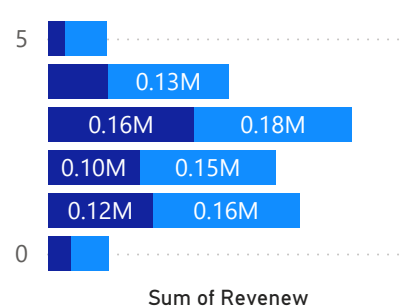


Customer_Job	Sum of Revenew	Sum of Interest_Earned	Sum of Income
Businessman	309640	45214	3390512
White-collar	168468	23617	1688420
Govt	223832	22214	2060738
Selfemployeed	281069	21769	2346643
Blue-collar	136328	14951	1254753
Retirees	82264	11333	944278
Total	1201601	139098	11685344

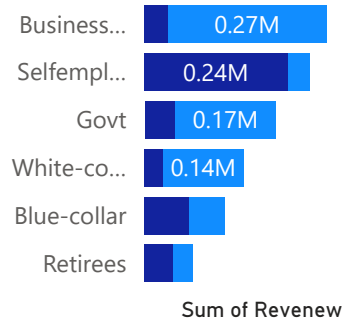
Revenew by Expanditure



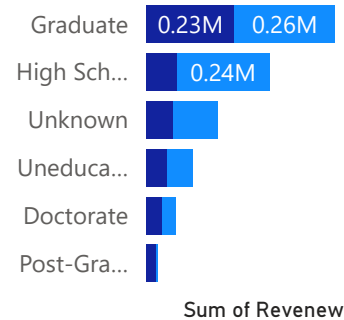
Revenew by dependent



Revenew By job



Revenew By Education



Top 5 states

