

# HR ANALYTICS DASHBOARD

Human Resources

Research & Development

Sales

Count of Employee

1413

Attrition

210

Attrition Rate

14.9%

Avg. Age

38

Avg.Salary

6.67K

Avg.Years

7.2

## Attrition By Age

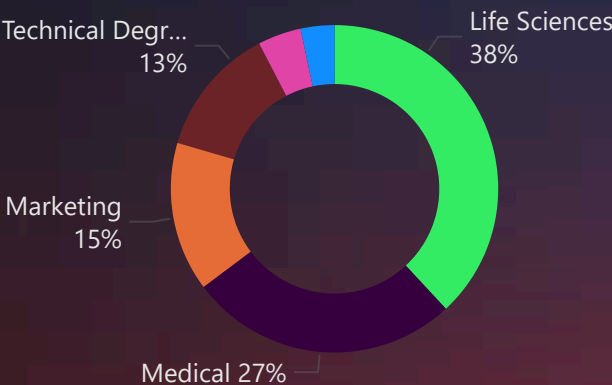
Male

130

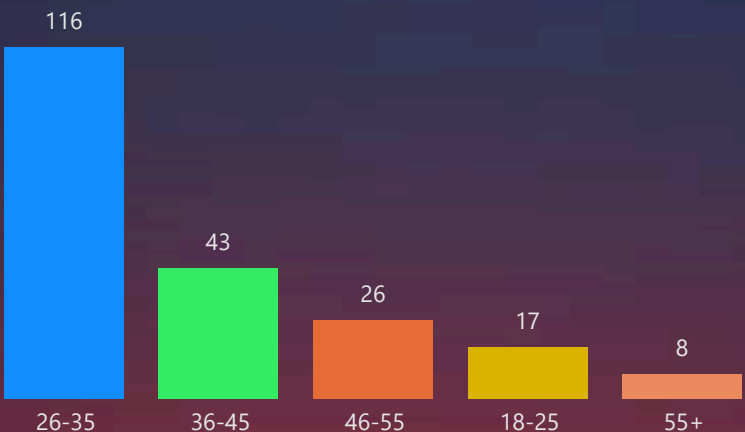
Female

66

## Attrition By Education



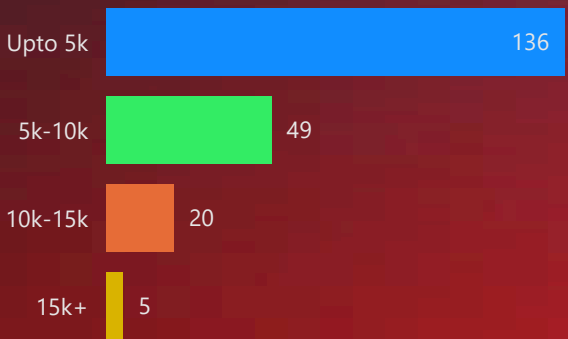
## Attrition By Age



## Job Satisfaction based on Job Role

JobRole	1	2	3	4	Total
Healthcare Representative	2	2	1	4	9
Human Resources	5	2	3	1	11
Laboratory Technician	17	8	17	11	53
Manager	1	2	1	1	5
Manufacturing Director	2	2	3	2	9
Research Director	0	1	1	0	2
Research Scientist	12	8	14	7	41
Sales Executive	16	9	18	14	57
Sales Representative	6	5	7	5	23
Total	61	39	65	45	210

## Attrition By Salary Slab



## Attrition By Year at Company



## Attrition By Job Role

