

QSR DATA • Last saved: Today at 6:08 PM

Search

Deepak maurya

FileHomeInsertModelingViewOptimizeHelp

Get dataNew visualMore visualsNew measureSensitivityPublishCopilot

Year: AllMonth: AllCluster Head: AllCategory: AllChannel: AllLocation_1: All

%GT Count of SKU Code and NR by Category

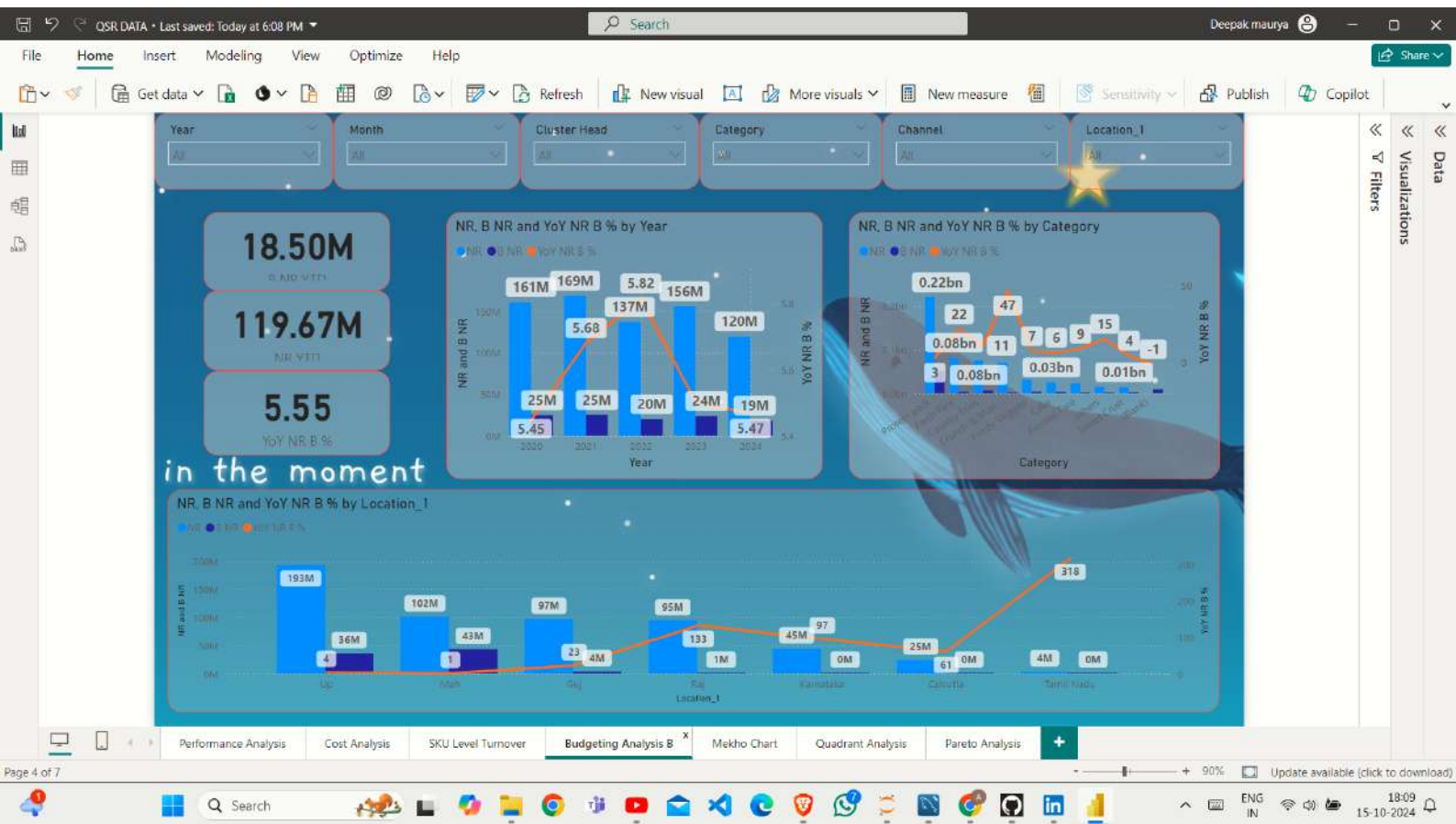
Category	%GT Count
Protein pack	39.5%
Fresh Fare	14.6%
Country Fires	13.7%
Crunch & Munch	12.7%
Frosty Veg	5.9%
Cake	4.5%
Frosted... others	4.1%
Se...	2.7%

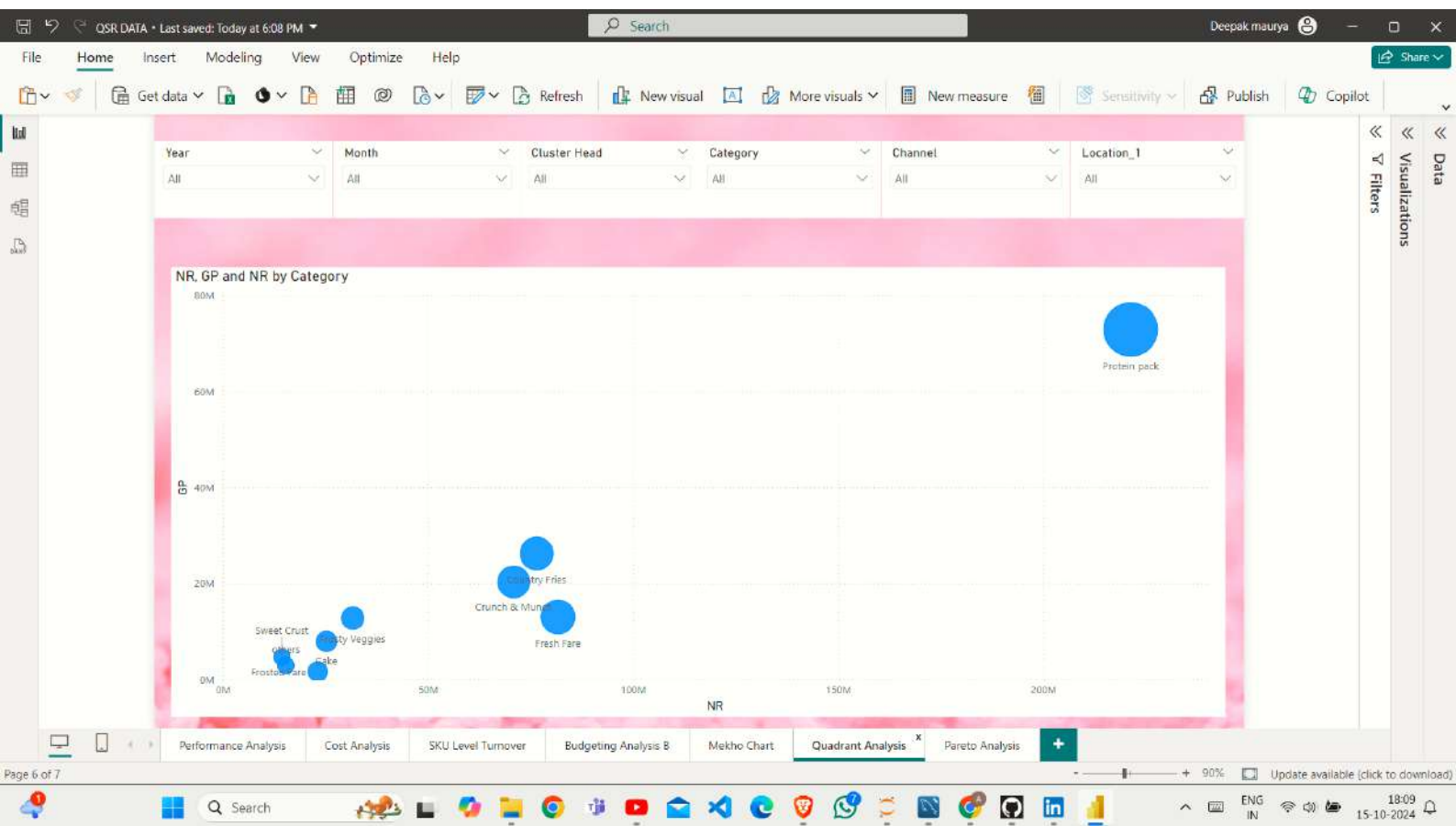
Performance AnalysisCost AnalysisSKU Level TurnoverBudgeting Analysis BMeikho ChartQuadrant AnalysisPareto Analysis

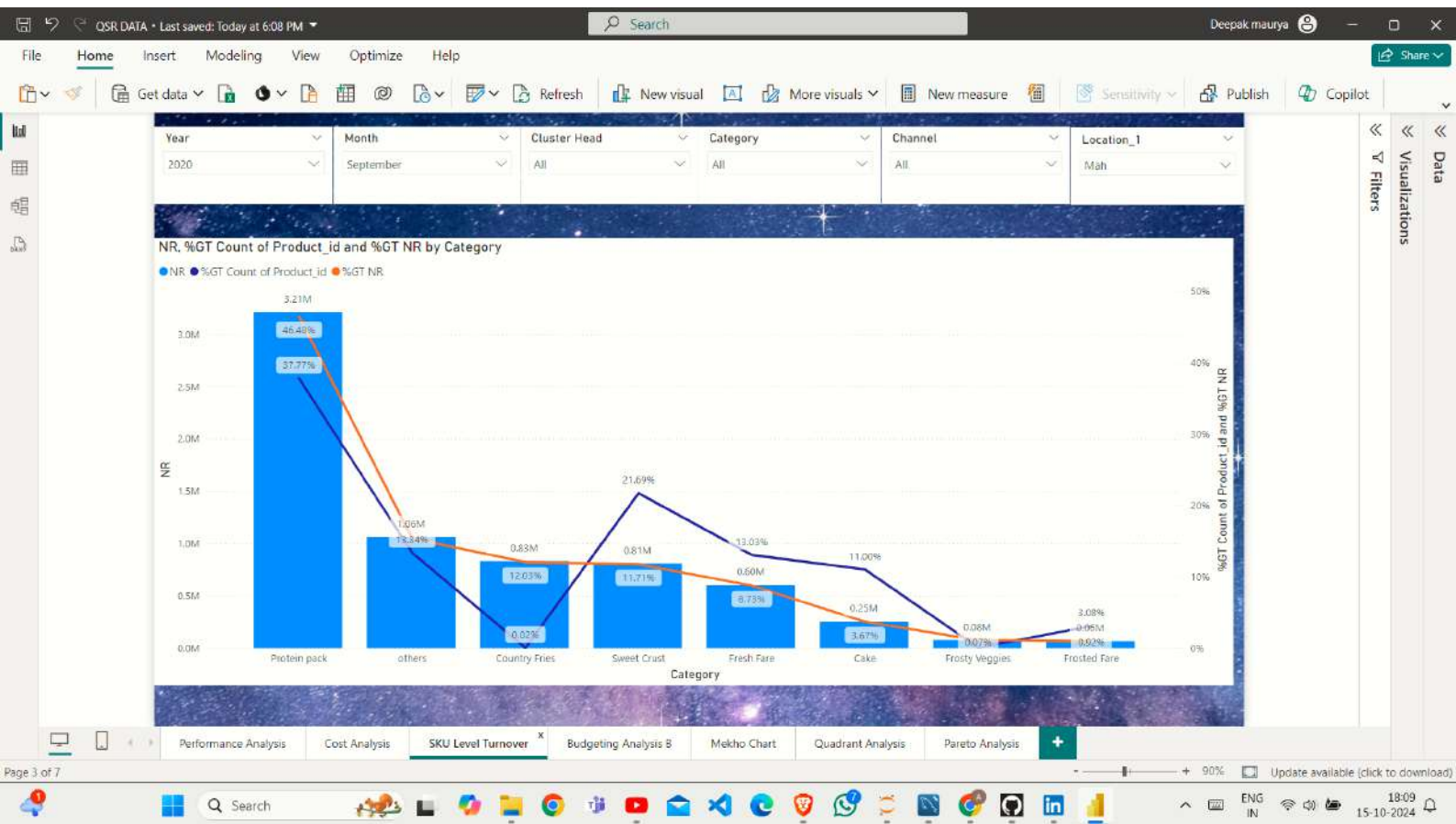
Page 5 of 7

Search

ENG IN18:0915-10-2024







QSR DATA • Last saved: Today at 6:08 PM

Search

Deepak maurya

FileHomeInsertModelingViewOptimizeHelp

Get data

Refresh

New visual

More visuals

New measure

Sensitivity

Publish

Copilot

Share

Year

Month

Cluster Head

Category

Channel

Location_1

All

All

All

All

All

All

SKU Description	NR	Rank	Cum NR	Cum sku NR %
Biscuit Ahlawy 12 Outer * 12 packet (1 EGP) &30 GM	0.00	3424	56,02,79,264.08	0.00%
Biscuit Ahlawy 6 outer * 12 packet (2 EGP)-63 GM	0.05	3423	56,02,79,264.08	1094121275773.80%
Biscuit OG Coated Sandwich Vanilla 6 Outer * 8 packet (5 EGP)-43.5 GM	0.00	3424	56,02,79,264.08	0.00%
Chips Lion Cheese Onion 12 Pack * 23 GM Class 2 LE	0.00	3424	56,02,79,264.08	0.00%
Chips Lion Kebab 12 Pack * 36 GM Class 3 LE	0.00	3424	56,02,79,264.08	0.00%
Coated FF P. Crinkle Agrade 1Kg 12Bags Clear Coat	0.00	3424	56,02,79,264.08	0.00%
Cold Pot P.Allumet Ag 2.5Kg 48BagClear Coat	0.00	3424	56,02,79,264.08	0.00%
Crunchy Molokhia 400 gm Retail	0.00	3424	56,02,79,264.08	0.00%
Crunchy P. Fries 2.5Kg Agrade Meat	0.00	3424	56,02,79,264.08	0.00%
Crunchy-Upper Egypt-Okra One-20*400 gm-8 Color-Local-18 Month-Arabic-O 100,	0.00	3424	56,02,79,264.08	0.00%
Ctd Potato P.F Ag 2.5Kg 48Bag Clear Cot	0.00	3424	56,02,79,264.08	0.00%
Grumpy Coated Sweet Potato AAA grade 3/8" 10mm 1.36 Kg 58bags	0.00	3424	56,02,79,264.08	0.00%
HARDEES CHICKEN FRISCO - LEMON AND PEPPER	0.00	3424	56,02,79,264.08	0.00%
IKEA CAT CHICKEN SHAWARMA 30KG (1*1*30KG)	0.00	3424	56,02,79,264.08	0.00%
IKEA CAT CHICKEN SHAWARMA 5K (1*1*5KG)	0.00	3424	56,02,79,264.08	0.00%
KITOPI CHICKEN BURGER	0.00	3424	56,02,79,264.08	0.00%
KITOPI CHICKEN TAWOUK CUBES 20GM	0.00	3424	56,02,79,264.08	0.00%
Olive Farm	0.00	3424	56,02,79,264.08	0.00%
Peas Crunchy 400 gm -Export	0.00	3424	56,02,79,264.08	0.00%
TK 910gms X 4 15% Discount	0.00	3424	56,02,79,264.08	0.00%
UFC SOY SAUCE 12*1000ML	0.00	3424	56,02,79,264.08	0.00%
Windows KETCHUP 12 pack * 34 gm* 3 LE	0.00	3424	56,02,79,264.08	0.00%
Rolls Single Vanilla (20+4)	0.51	3422	56,02,79,264.03	109145311245.34%
Total	56,00,69,128.78	1	1,22,87,808.63	2.19%

Performance Analysis

Cost Analysis

SKU Level Turnover

Budgeting Analysis B

Mekho Chart

Quadrant Analysis

Pareto Analysis

Page 7 of 7

Search

ENG IN

18:09 15-10-2024