

Super Store Sales Dashboard

Central

East

South

West

Sales by Category

Technology

0.17M

Office Sup...

0.17M

Furniture

0.16M

Sum of Sales

Delivery Day

4

Profit

40K

Sales

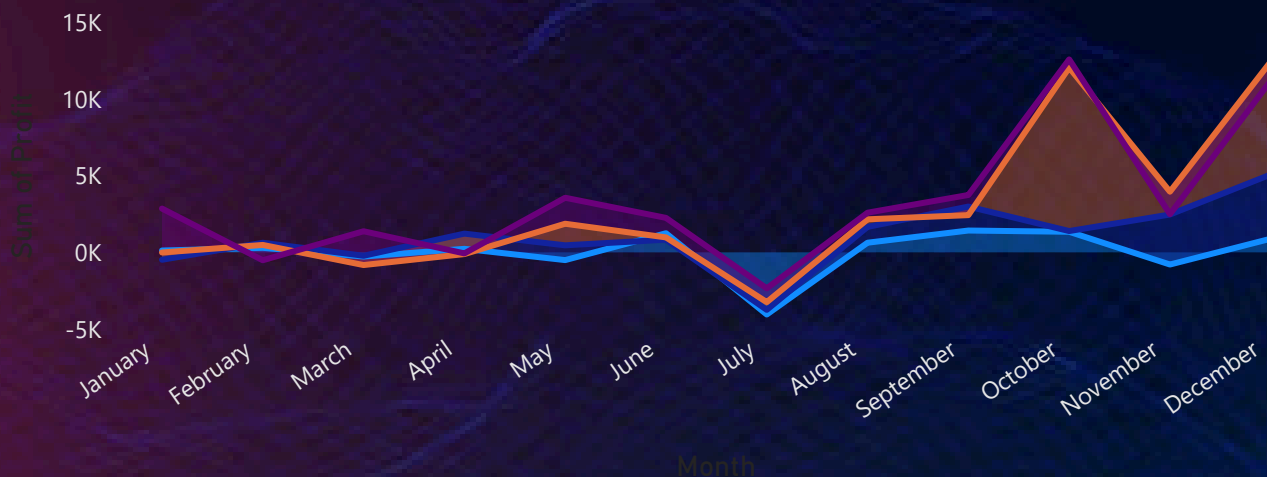
501K

Quantity

8780

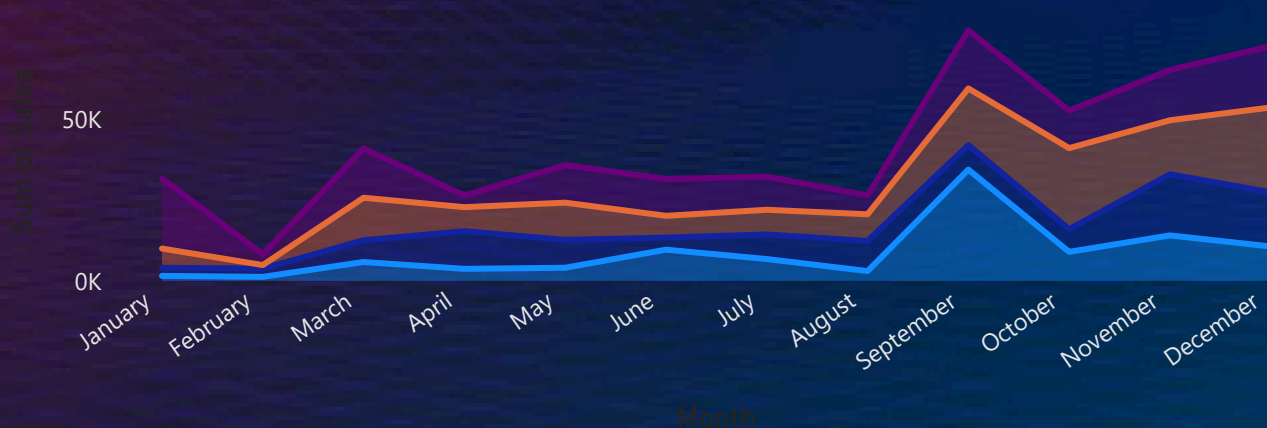
Sum of Profit by Month and Year

Year ● 2011 ● 2012 ● 2013 ● 2014



Sum of Sales by Month and Year

Year ● 2011 ● 2012 ● 2013 ● 2014



Sales by SubCategory

Chairs

85K

Phones

72K

Binders

57K

Sum of Sales by Segment

Home Office

18%

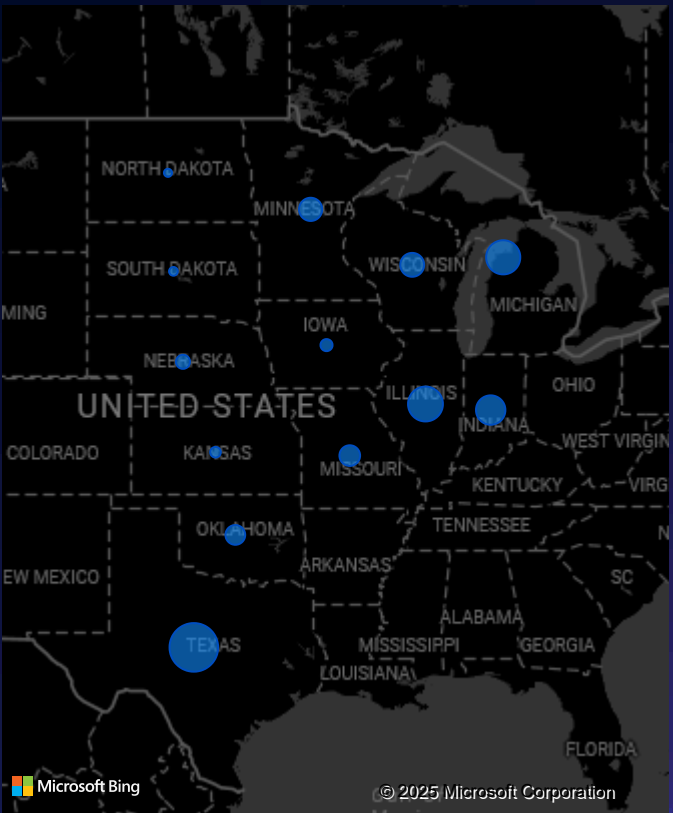
Corporate

32%

Consu...

50%

Sum of Sales and Sum of Profit by State



Sales by Ship Mode

Standard Class

0.13M

Second Class

0.04M

First Class

0.03M

Same Day

0.01M

Sum of Sales by Region

Central 100%