

Auto recovery contains some recovered files that haven't been opened.

View recovered files



## PIZZA SALES REPORT

Jan15 - Dec15

Home

Worst/Best

### PIZZA CATEGORY

- ☐ Chicken
- ☐ Classic
- ☐ Supreme
- ☐ Veggie

### PIZZA SIZE

- ☐ Large
- ☐ Medium
- ☐ Regular
- ☐ X-Large
- ☐ XX-Large

01-01-2015



31-12-2015



817.86K

Total Revenue

38.31

Avg Order Value

50K

Total Pizza Sold

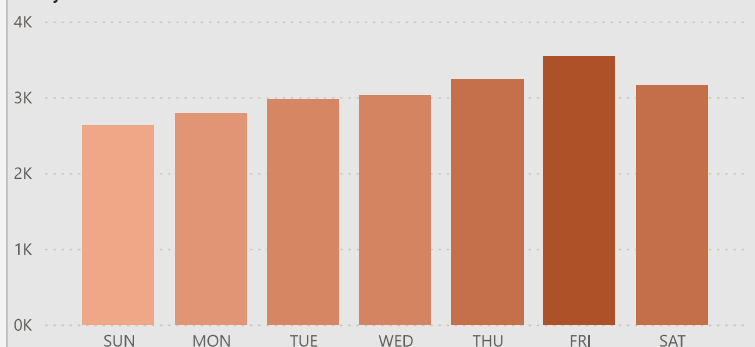
21K

Total Orders

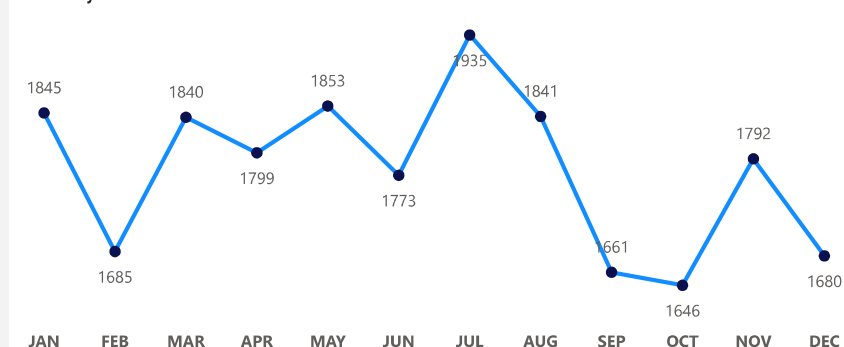
2.32

Avg Pizza Order

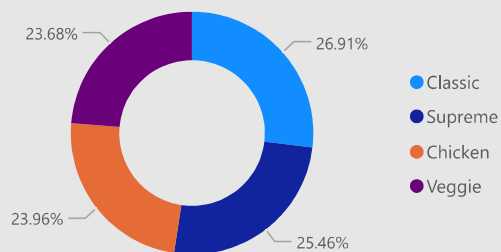
### Daily Trend for Total Order



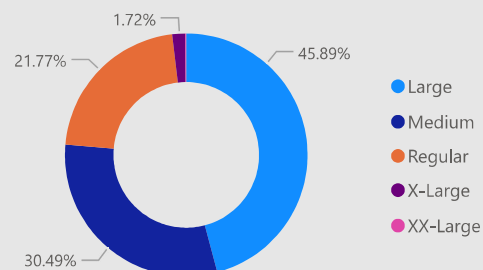
### Monthly Trend



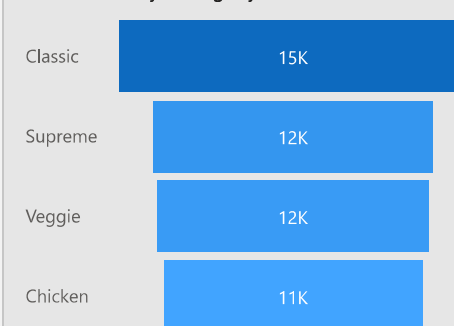
### Sales by Category



### Sales by Size



### Pizza Sold by Category



Auto recovery contains some recovered files that haven't been opened.

View recovered files



# PIZZA SALES REPORT

Jan15 - Dec15

Home

Worst/Best

## PIZZA CATEGORY

- ☐ Chicken
- ☐ Classic
- ☐ Supreme
- ☐ Veggie

## PIZZA SIZE

- ☐ Large
- ☐ Medium
- ☐ Regular
- ☐ X-Large
- ☐ XX-Large

01-01-2015



20-11-2015



727.73K

Total Revenue

38.27

Avg Order Value

44K

Total Pizza Sold

19K

Total Orders

2.32

Avg Pizza Order

## Top 5 Pizzas by Total Revenue



## Top 5 Pizzas by Quantity Sold



## Bottom 5 Pizzas by Total Revenue



## Bottom 5 Pizzas by Quantity Sold

