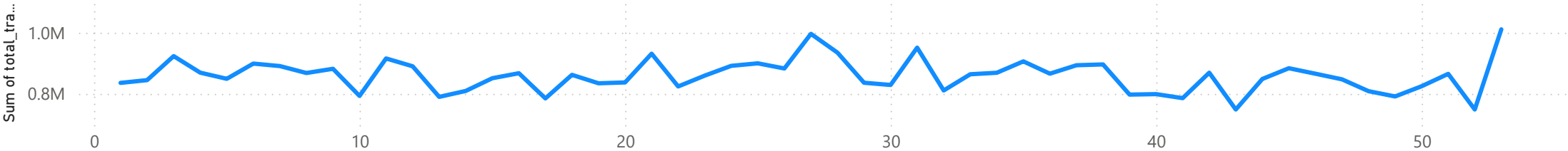


WeekNum2	Previous_week_Revenue	Current_week_Revenue	WOW_Revenue
53	933134	1201601	28.8%
52	1070439	933134	-12.8%
51	1026549	1070439	4.3%
50	980152	1026549	4.7%
49	1008777	980152	-2.8%


delinquent_acc	Blue-collar	Businessman	Govt	Retirees	Selfemployed	White-collar	Total
0	14.75%	17.81%	14.00%	9.16%	23.87%	14.35%	93.94%
1	0.85%	0.99%	1.10%	0.61%	1.66%	0.85%	6.06%
Total	15.60%	18.80%	15.10%	9.77%	25.53%	15.19%	100.00%

Sum of total_trans_amt by WeekNum2



activation_30_days	%GT Count of activation_30_days
0	42.54%
1	57.46%
Total	100.00%

Count of client_num by WeekNum2



Credit Card Transaction Report

Total Revenue
57M

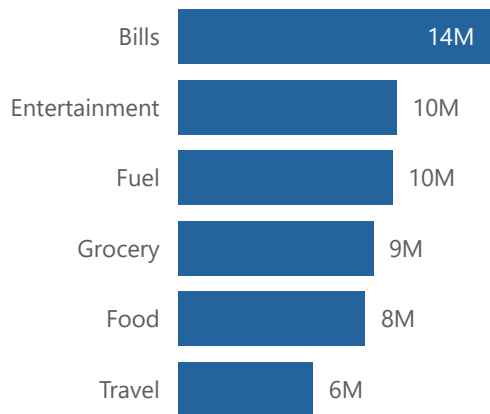
Transaction Amount
46M

Total Interest
8M

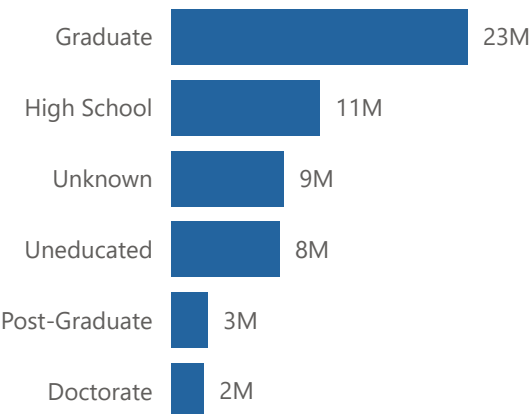
Transaction Count
667K

card_category	Sum of Revenue	Sum of total_trans_amt	Sum of interest_earned
Platinum	1135608	953314	161629
Gold	2533682	2091362	384755
Silver	5659109	4647596	821923
Blue	47188612	37840749	6614173
Total	56517011	45533021	7982480

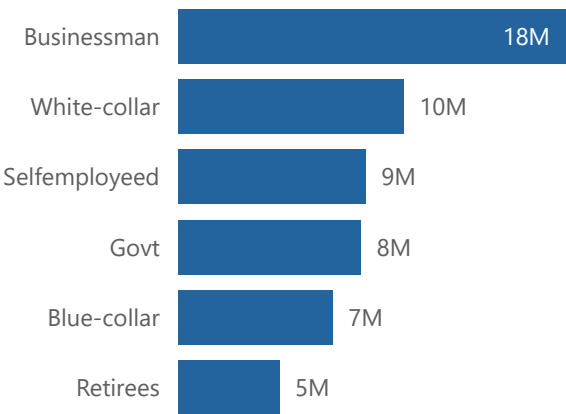
Revenue by Expenditure Type



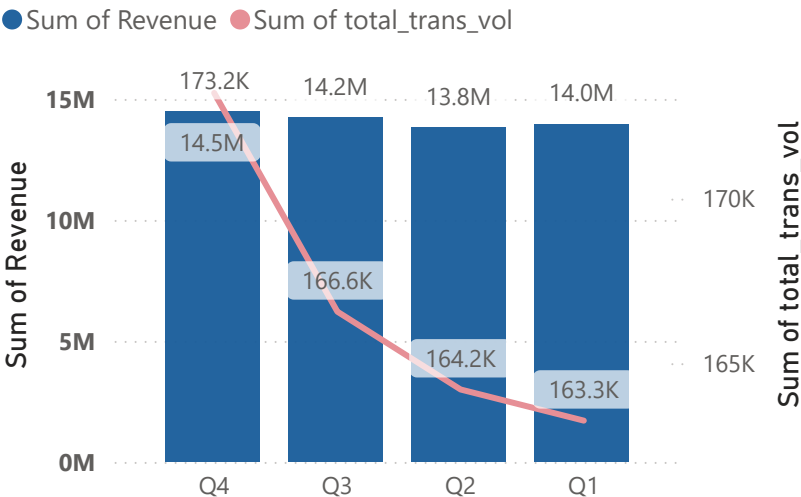
Revenue by Education



Revenue by Customer Job



QTR Revenue and total_trans_cost



week_start_date

All

F

M

Gold

Silver

Blue

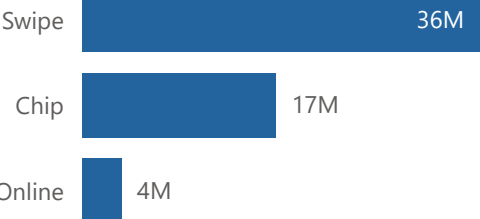
Platinum

Low

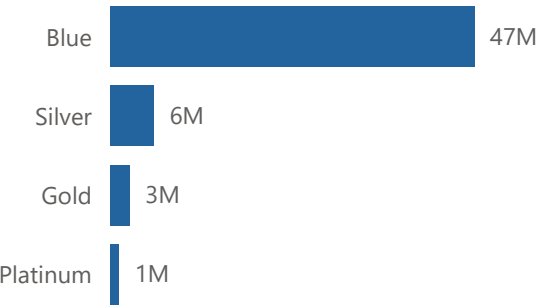
Medium

High

Revenue by Use chip



Revenue by Card Category



Credit Card Customer Report

Total Revenue

57M

Total Income

588M

Total Interest

8M

CSS

3.19

Q4

Q3

Q2

Q1

week_start_date

All

M

31M

F

26M

Swipe

Online

Chip

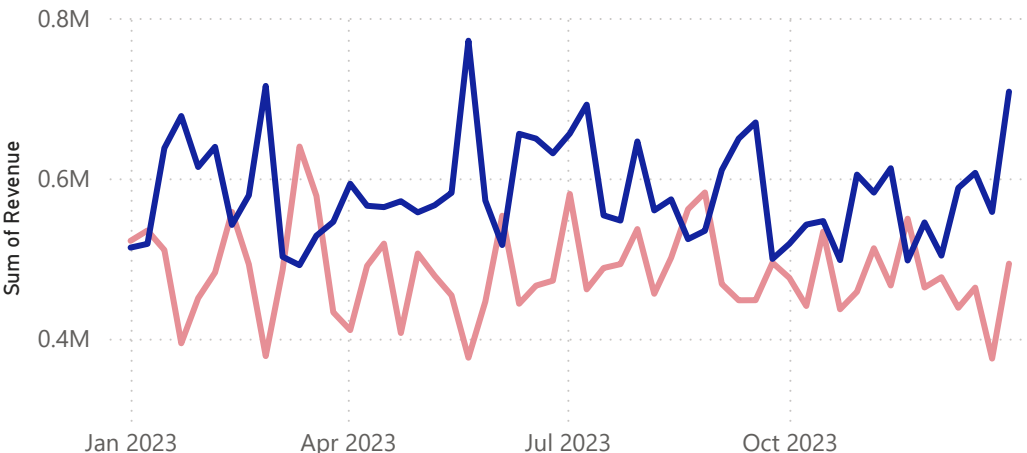
Gold

Silver

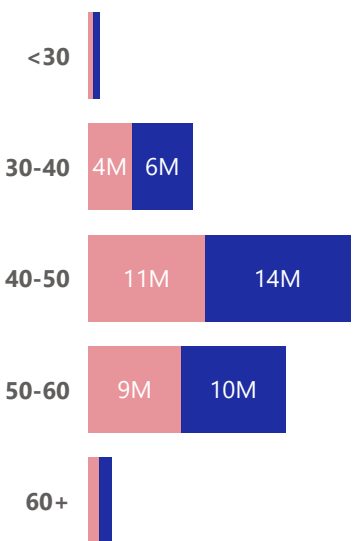
Blue

Platinum

Revenue by week

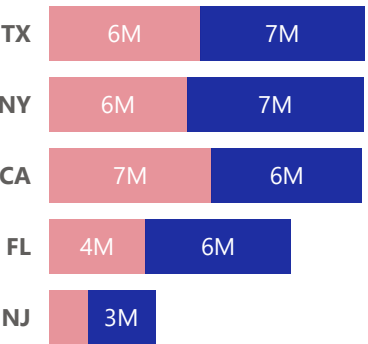


Revenue by Age Group

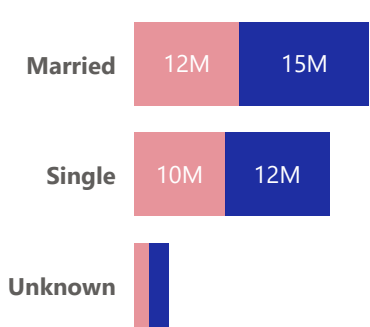


customer_job	Sum of Revenue	Sum of interest_earned	Sum of income
Blue-collar	7040606	967751	73516911
Businessman	17697472	2584604	190350431
Govt	8335534	1182231	90834727
Retirees	4617448	641692	49619308
Selfemployeed	8542826	1141510	77659931
White-collar	10283124	1464691	105618475
Total	56517011	7982480	587599783

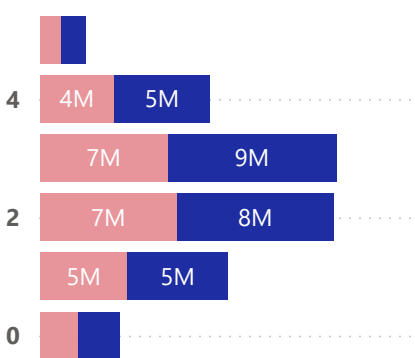
Top 5 State



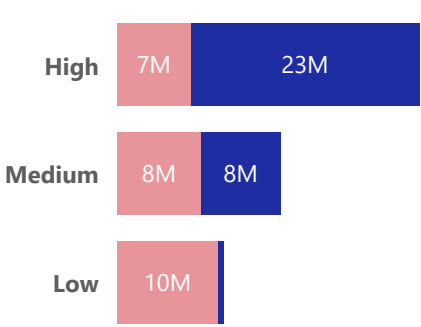
Marital Status



Revenue by Dependent Count



Revenue by Income Group



Education level

