



PIZZA SALES REPORT

JAN/15 - DEC/15

Pizza Category

All

1/01/2015

31/12/2015



Home



Best / Worst Sellers

BUSIEST DAYS AND TIMES

DAYS

Orders are **highest** on weekends, **Friday/Saturday** evenings.

MONTHLY

There are **maximum** orders for the month of **January and July**.

SALES PERFORMANCE

CATEGORY

Classic Category contributes to **maximum** sales & total orders.

SIZE

Large size pizza contributes to **maximum** sales.



817.86K

Total Revenue



38.31

AVG Order Value



49574

Total Pizzas Sold



21350

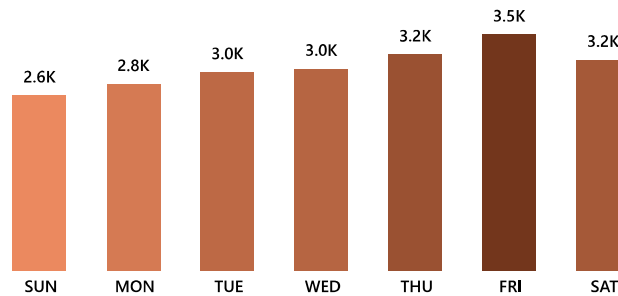
Total Orders



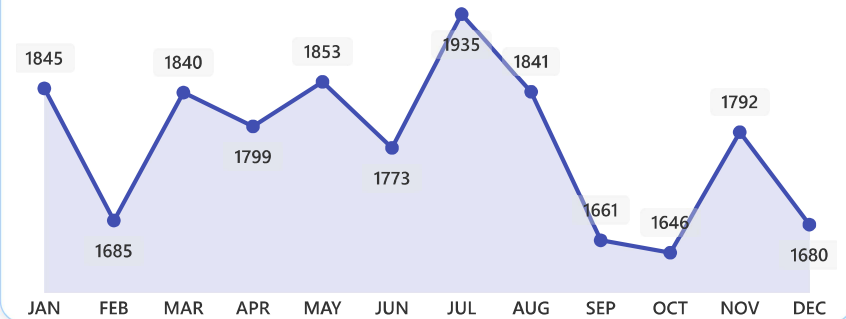
2.32

AVG Pizzas Per Order

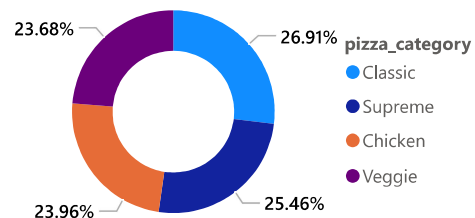
Daily Trend for Total Orders



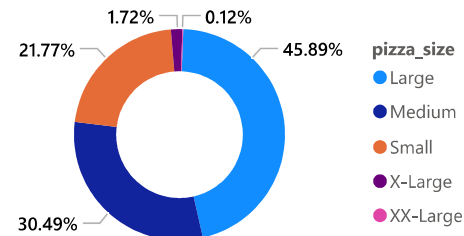
Monthly Trend for Total Orders



% Of Sales by Pizza Category



% Of Sales by Pizza Size



Total Pizzas Sold by Pizza Category

