

Abhijit rao .s Se21uari003 team -12
Varshini V se21uari183
Ashritha A se21uari153
Gagan se21uari094

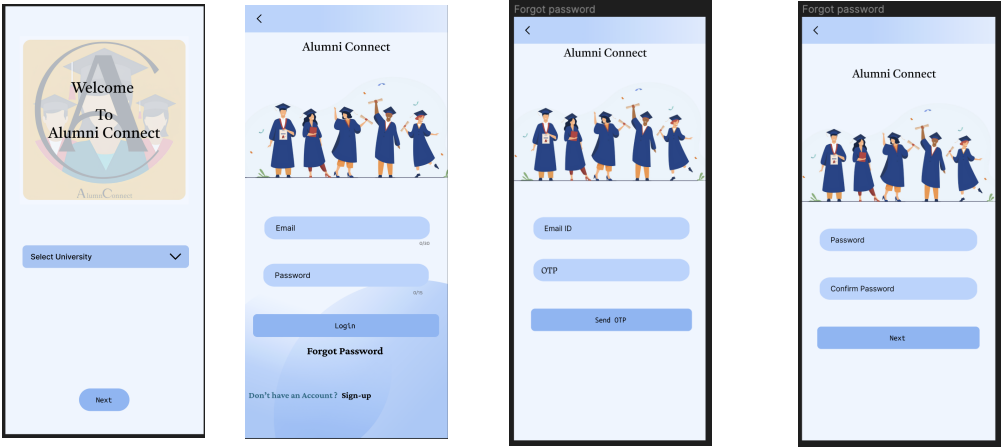
Test Case Project		Test Case Description			
Created By	Abhijit Rao	Reviewed By	Ashritha	Version	1.0

QA Tester's Log Review comments in version 1.0

Tester's Name	Abhijit Rao	Date Tested	19th may 2024	Test Case (Pass/Fail/Not Executed)	pass
---------------	-------------	-------------	---------------	------------------------------------	------

Test Scenario Verify on entering valid userid and password, the customer can login . Entering Forgot password on popup and send otp to change password

Step #	Step Details	Expected Results	Actual Results	Pass / Fail / Not executed / Suspended
1	click on app	app should open	As Expected	Pass
2	Enter Userid & Password	Credential can be entered	not Expected	not executed
3	Click Login button	Consultant is logged in	As Expected	Pass
Dialogue box for forgot password				
4	Click on Forgot Password	Popup will appear with form	As Expected	Pass
5	Enter Userid	Here userid is email id	not Expected	Not executed
6	Click on Reset button	goes to resent password page	Not getting Recovery password as Expected	Not executed
Support				
7	Click on google forms	It will navigate to site	As Expected	Pass



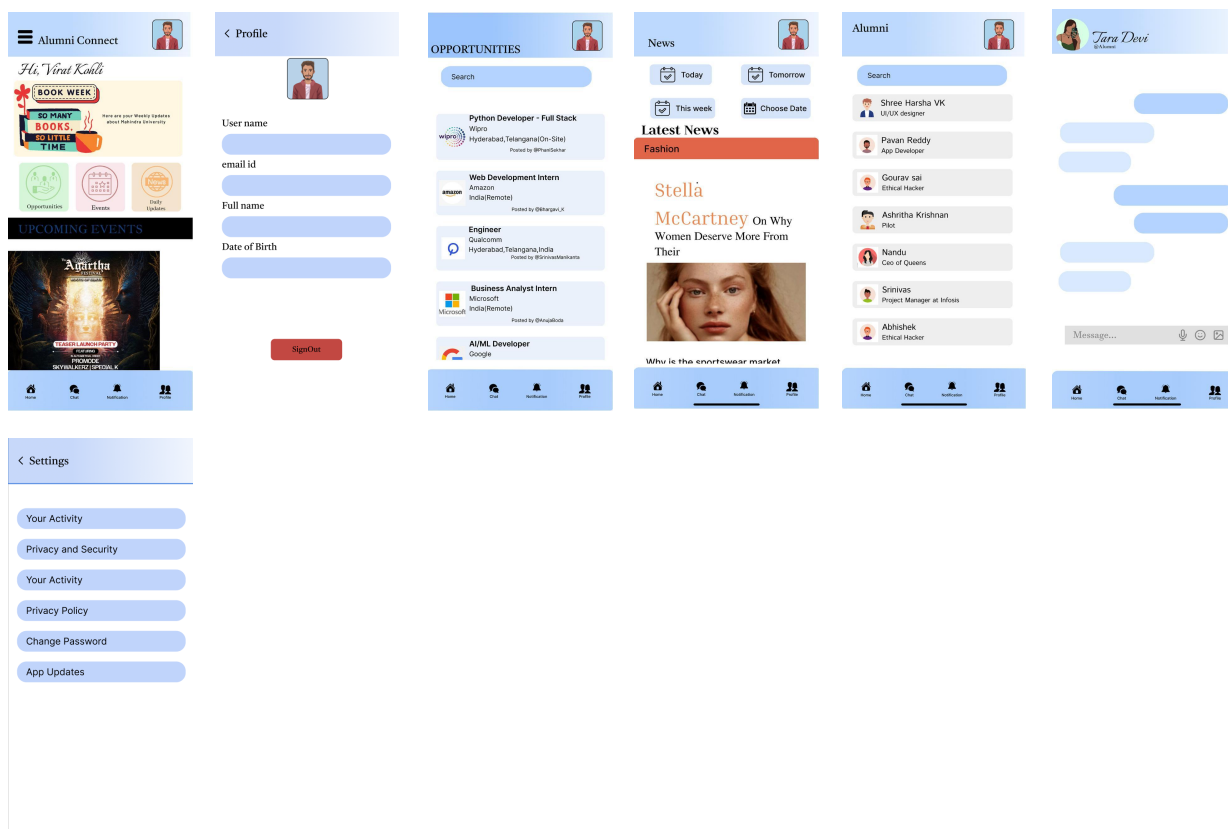
Test Case Project		Test Case Description	
Created By	Varshini.V,Ashritha	Reviewed By	Abhijit rao
		Version	1.0

QA Tester's Log

Tester's Name	Ashritha	Date Tested	19th may 2024	Test Case (Pass/Fail/Not Executed)	
---------------	----------	-------------	---------------	------------------------------------	--

Test Scenario user would be able to see the home page and explore the features

Step #	Step Details	Expected Results	Actual Results	Pass / Fail / Not executed / Suspended
Home Page				
1	Click on profile photo	open the profile details page	As Expected	Pass
2	Click on drop menu	open the settings	As Expected	Pass
3	Click on Opportunities	open the opportunities page	As Expected	Pass
4	Click on Events	open the Events page	As Expected	Pass
5	Click on Daily updates	open Daily Updates page	As Expected	Pass
6	Click on Alumni	Open Alumni Page	As Expected	Pass
7	Scroll Upcoming events	Shows all the upcoming events	As Expected	Pass
Chat Page				
8	Click on chat icon on Task bar	Opens the message page	As Expected	Pass
9	Click on the message bar	gives cursor and asks to type message	not as Expected(developing)	Not Executed
10	Click on Microphone Icon	Enables us to send voice message	not as Expected(developing)	Not Executed
11	Click on Emoji Icon	Enables us to Send stickes and emoji message	not as Expected(developing)	Not Executed
12	Click on Picture Icon	Enables us to send pictures and videos	not as Expected(developing)	Not Executed





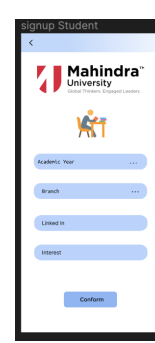
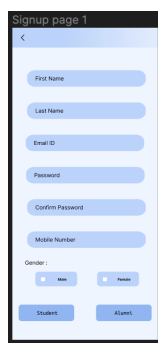
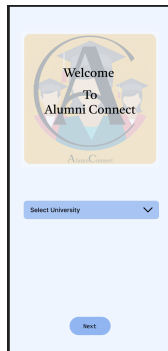
Test Case Project		Test Case Description	
Created By	Abhijit rao	Reviewed By	varshini.V
		Version	1.0

QA Tester's Log Review comments in version 1.0

Tester's Name	Abhijit rao	Date Tested	19th may	Test Case (Pass/Fail/Not Executed)	pass
---------------	-------------	-------------	----------	------------------------------------	------

Test Scenario adding user and Edit user

Step #	Step Details	Expected Results	Actual Results	Pass / Fail / Not executed / Suspended
1	Select University	user has to select the corresponding university and he will be driven into Login/Signup page	user has to select the corresponding university and he will be driven into Login/Signup page	Pass
2				
Add User				
3	Signup Page	New User Clicks signup and the app asks to enter the Firstname, Lastname,Email ID,Password,Confirm Password,Mobile number, Gender,Student or Alumni	New User Clicks signup and the app asks to enter the Firstname, Lastname,Email ID,Password,Confirm Password,Mobile number, Gender,Student or Alumni	Pass
4	Signup page	Next step is to select the academic year,Branch ,Optional(Profession, Experience)and LinkedIn account	Next step is to select the academic year,Branch ,Optional(Profession, Experience)and LinkedIn account	Pass
5	Login page	enter your email and password. Incase you forget your password you have the reset option too	enter your email and password. Incase you forget your password you have the reset option too	Not executed
6				
7				
8				
Edit User				
11	Settings page	Your Activity, Privacy and security,Privacy policy,Change Password, App Updates	Your Activity, Privacy and security,Privacy policy,Change Password, App Updates	Not executed
12				
13				
14				
15				
16				






Test Case Project		Test Case Description			
Created By	gagan,abhijit	Reviewed By	varshini.V	Version	1.0

QA Tester's Log Review comments in version 1.0

Tester's Name	gagan	Date Tested		Test Case (Pass/Fail/Not Executed)	not executed
---------------	-------	-------------	--	------------------------------------	--------------

Test Scenario Chnage password to new one by user

Step #	Step Details	Not Expected Results	Actual Results	Pass / Fail / Not executed / Suspended
1	Click on drop menu	expected	not As expected	not executed
2	Click on change password	Open new password page	not As expected	not executed
3				
4				



Test Case Project		Test Case Description			
Created By	gagan	Reviewed By	ashritha	Version	1.0

QA Tester's Log Review comments in version 1.0

Tester's Name	varshini	Date Tested	19th may 2024	Test Case (Pass/Fail/Not Executed)	
---------------	----------	-------------	---------------	------------------------------------	--

Test Scenario user would be able to logout of their account

Step #	Step Details	Expected Results	Actual Results	Pass / Fail / Not executed / Suspended
1	Click on the profile image	Open profile details	As expected	Pass
2	Click on SignOut button	Go to login page	As expected	Pass

