



Overall



Vehicle Type



Revenue



Cancellation



Ratings

Date Range

01-07-2024 31-07-2024



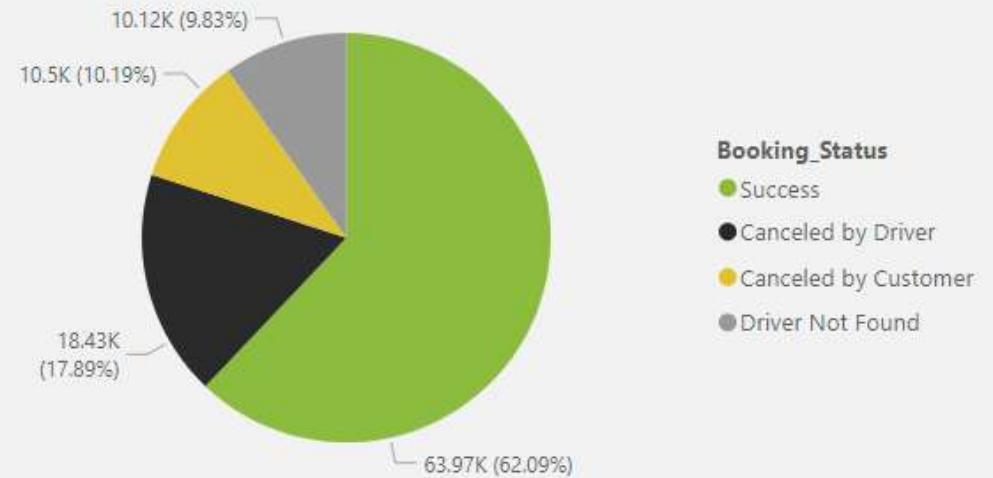
Total Bookings

103024

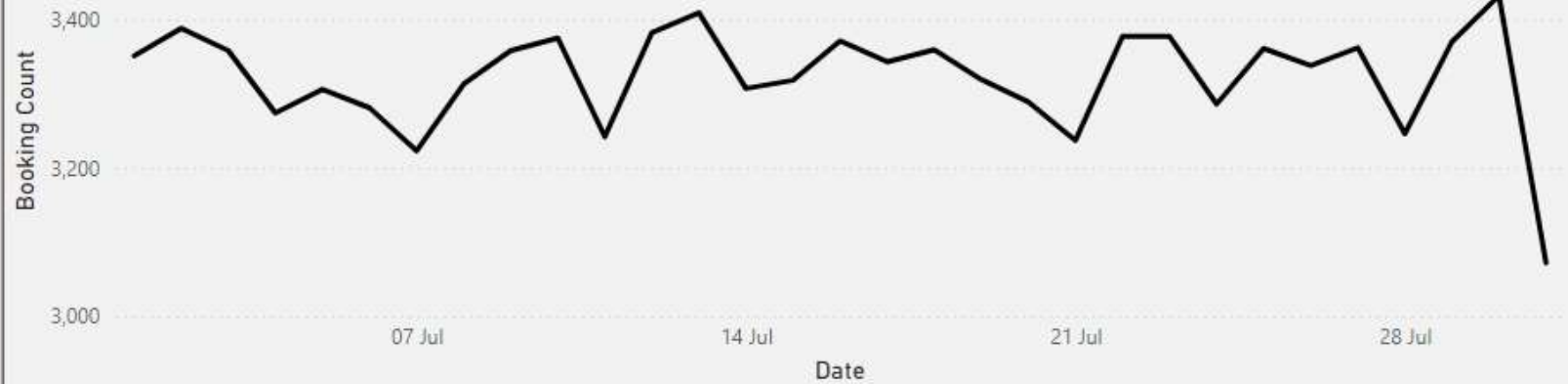
Total Booking Value

35M

## Booking Status Breakdown



## Ride Volume Over Time





Overall



Vehicle Type



Revenue



Cancellation



Ratings

01-07-2024 31-07-2024

| Vehicle Type   | Total Booking Value | Success Booking Value | Avg. Distance Travelled | Total Distance Travelled |
|--|---------------------|-----------------------|-------------------------|--------------------------|
| <br>Prime Sedan | 8.30M               | 5.22M                 | 15.76                   | 235K                     |
| <br>Prime SUV   | 7.93M               | 4.88M                 | 15.27                   | 224K                     |
| <br>Prime Plus  | 8.05M               | 5.02M                 | 15.45                   | 227K                     |
| <br>Mini        | 7.99M               | 4.89M                 | 15.51                   | 226K                     |
| <br>Auto       | 8.09M               | 5.05M                 | 6.24                    | 92K                      |
| <br>Bike      | 7.99M               | 4.97M                 | 15.53                   | 228K                     |
| <br>E-Bike    | 8.18M               | 5.05M                 | 15.58                   | 231K                     |



Overall



Vehicle Type



Revenue

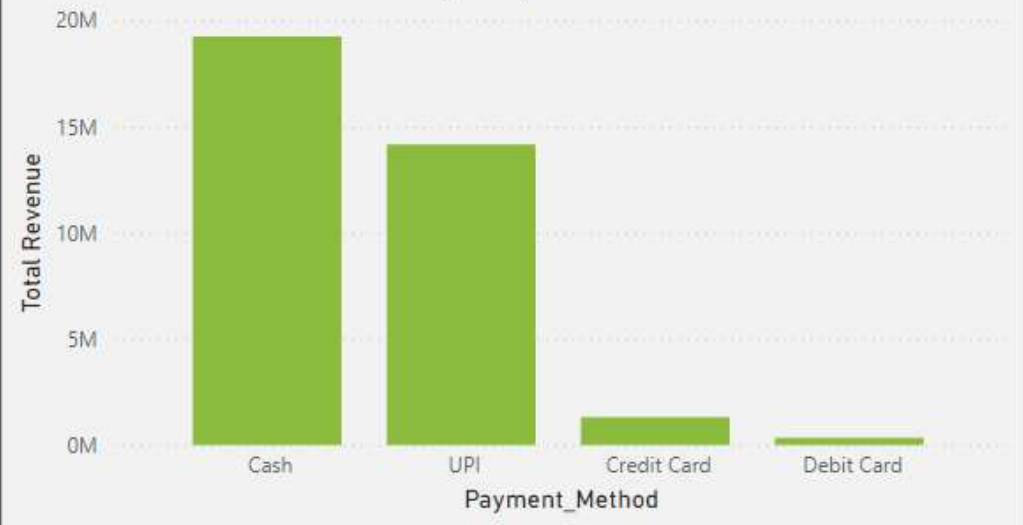


Cancellation



Ratings

### Revenue by Payment Method



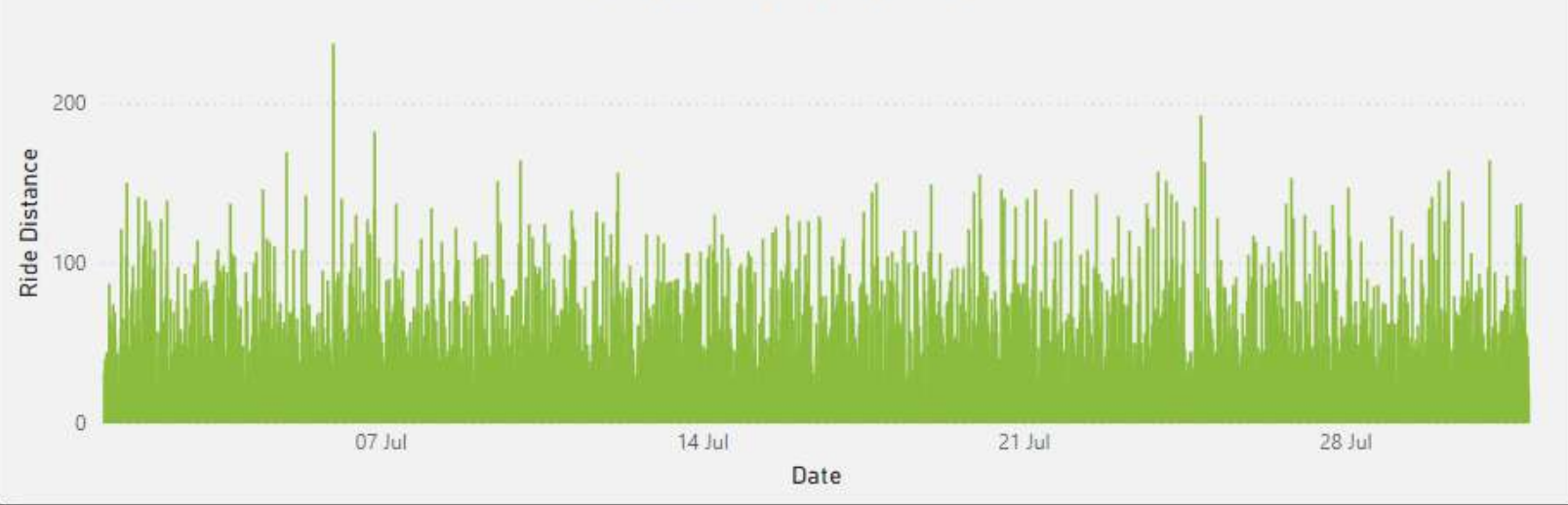
### Date Range

01-07-2024 31-07-2024

### Top 5 Customers

| Customer_ID | Sum of Booking_Value |
|-------------|----------------------|
| CID785112   | 8025                 |
| CID308763   | 6281                 |
| CID734557   | 6177                 |
| CID353074   | 6110                 |
| CID836942   | 6019                 |
| Total       | 32612                |

### Ride Distance by Date





Overall



Vehicle Type



Revenue



Cancellation



Ratings

### Date Range

01-07-2024 31-07-2024



### Total Bookings

103024

### Success Bookings

63967

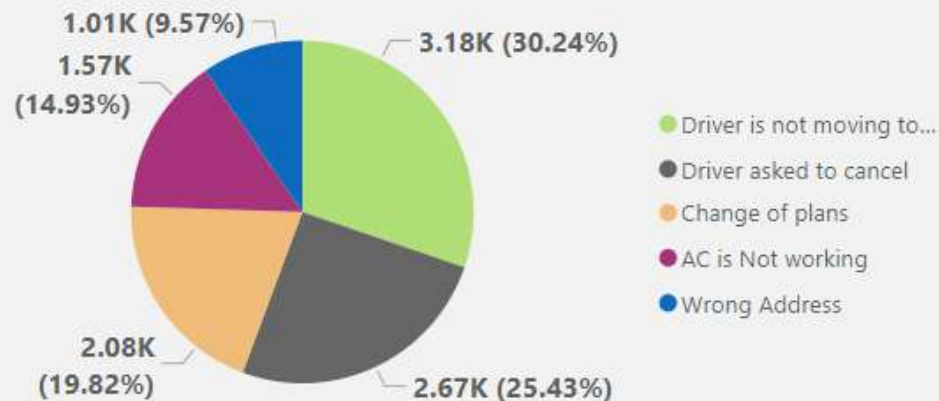
### Cancelled Bookings

28933

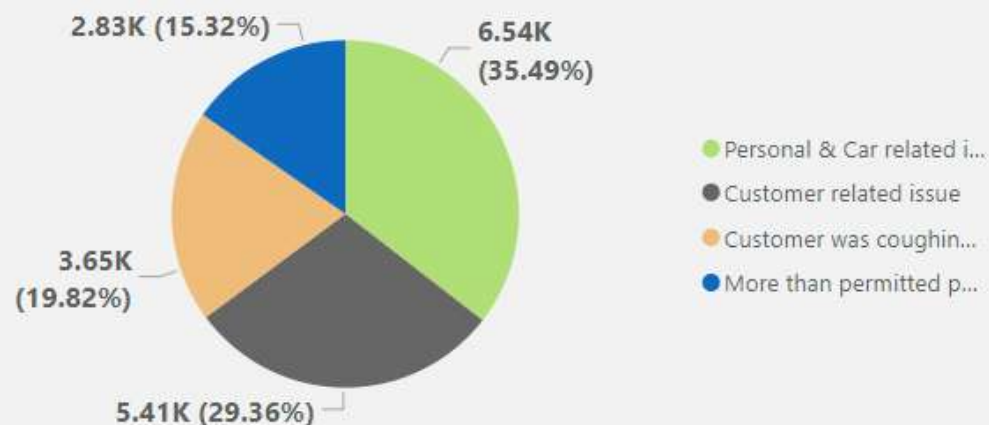
### Cancellation Rate

28.084%

### Cancelled Rides by Customer



### Cancelled Rides by Drivers







Overall



Vehicle Type



Revenue



Cancellation



Ratings

### Date Range

01-07-2024



31-07-2024



### Driver Ratings

|             |           |            |      |      |      |        |
|-------------|-----------|------------|------|------|------|--------|
|             |           |            |      |      |      |        |
| Prime Sedan | Prime SUV | Prime Plus | Mini | Auto | Bike | E-Bike |
| 3.99        | 4.01      | 4.00       | 3.99 | 4.00 | 3.98 | 4.01   |

### Customer Ratings

|             |           |            |      |      |      |        |
|-------------|-----------|------------|------|------|------|--------|
|             |           |            |      |      |      |        |
| Prime Sedan | Prime SUV | Prime Plus | Mini | Auto | Bike | E-Bike |
| 4.00        | 4.00      | 4.01       | 4.00 | 4.00 | 3.99 | 3.99   |