

Credit Card Transaction Report

Total Revenue

113M

Total Interest

16M


Total Transactions

1M

Transaction Amount

91M

Card_Category	Sum of Revenue	Sum of total_trans_amt	Sum of intrest_earned
Blue	94,377,223	75681498	13,228,345
Gold	5,067,364	4182724	769,510
Platinum	2,271,216	1906628	323,258
Silver	11,318,218	9295192	1,643,846
Total	113,034,022	91066042	15,964,960

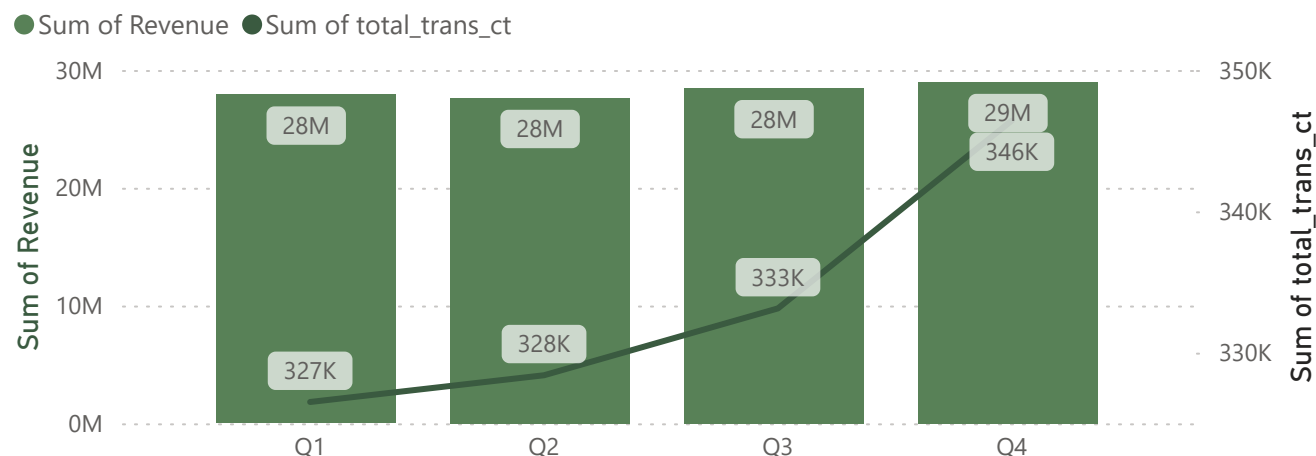


Weekly_Revenue

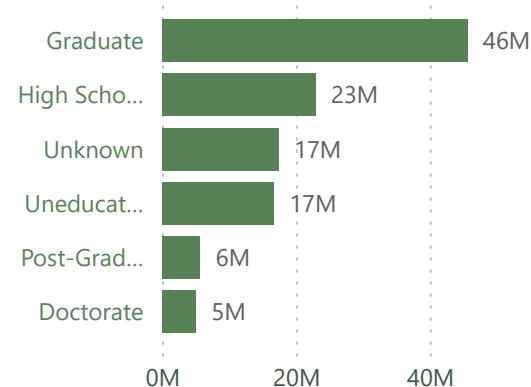
All



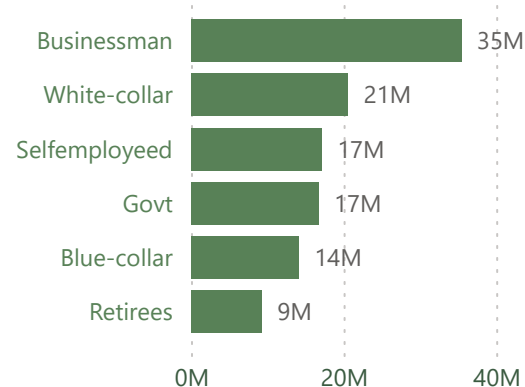
Quarterly Revenue with total transaction count



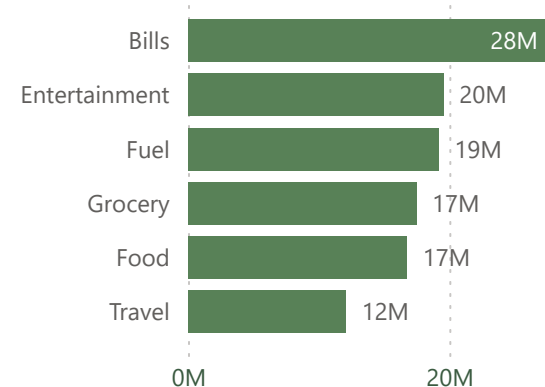
Revenue by education



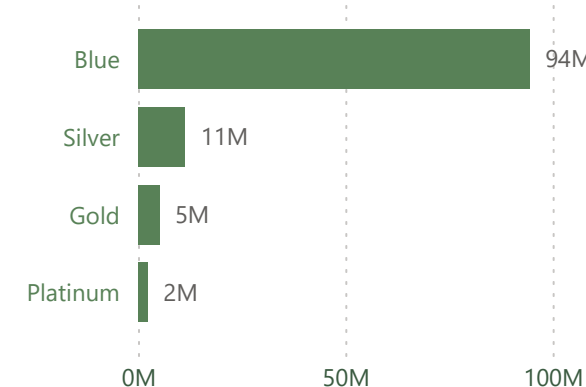
Revenue by job profile



Revenue by expenditure



Revenue by card category



Credit Card Customer Report

Total Revenue

113M

Total Interest

16M

Total
Customers

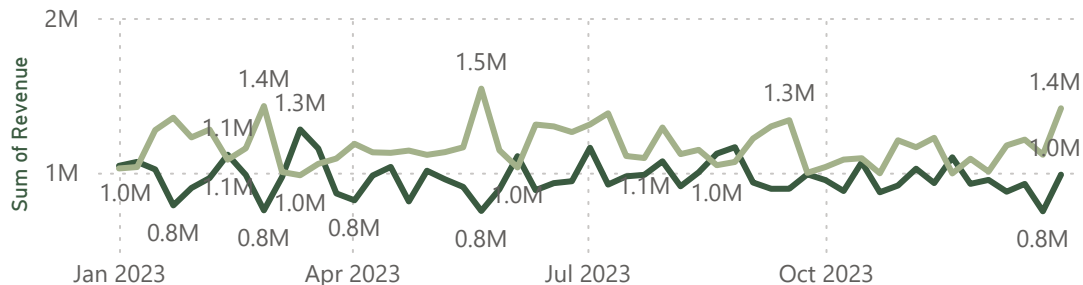
21K

Total
Cust_Income

1bn

Revenue Vs Gender

Gender ● F ● M



Q1

Q2

Q3

Q4

F

M

Weekly_Revenue

All



High

Low

Medium

Blue

Gold

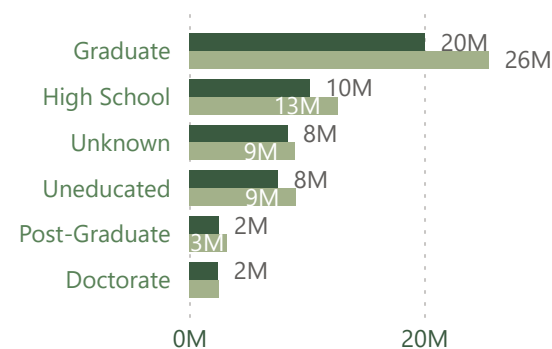
Platinum

Silver

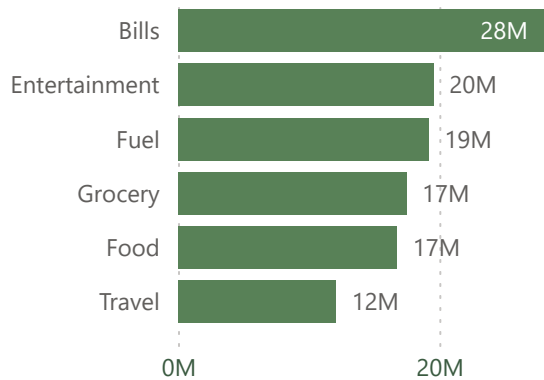
Customer_Job	Sum of Total_trans_Ct	Sum of Total_trans_Amt	Sum of Income
Businessman	156978	14538883	190350431
Selfemployed	127429	6640301	77659931
White-collar	113455	8359688	105618475
Govt	106680	6701573	90834727
Blue-collar	97122	5602930	73516911
Retirees	65570	3689646	49619308
Total	667234	45533021	587599783

Revenue by Education

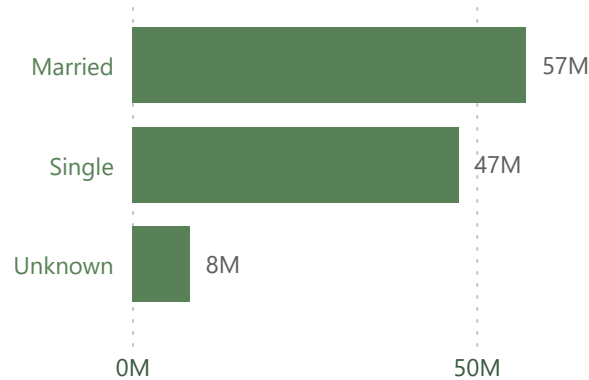
Gender ● F ● M



Revenue by Expenditure



Revenue by Marital Status



Revenue by HomeOwner Status

