

# Credit Card Transaction Report

Count of client\_num by gender

F

M

week\_start\_date

All

card_category	Sum of Revenue	Sum of interest_earned	Sum of total_trans_amt
Silver	5586332	812,081.28	4586746
Platinum	1135608	161,629.05	953314
Gold	2454072	373,784.16	2024078
Blue	46139398	6,495,887.74	36957875
Total	55315410	7,843,382.23	44522013

Revenue

55M

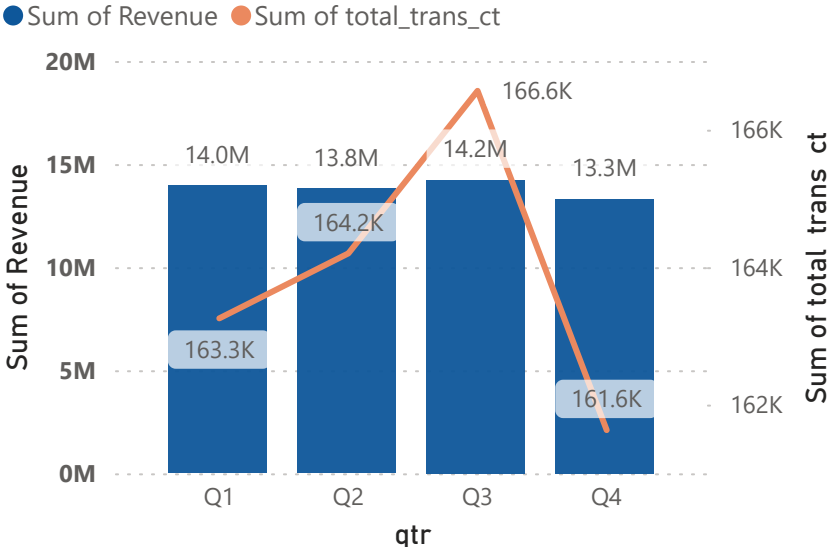
Transaction

45M

Interest

7.84M

QTA Revenue and Total trans count



Count of client\_num by qtr

Q2

Q3

Q1

Q4

Average of client\_num by card\_category

Silver

740.41M

Blue

738.99M

Gold

738.42M

Platinum

729.88M

Revenue By chipType

use\_chip

Swipe

35M

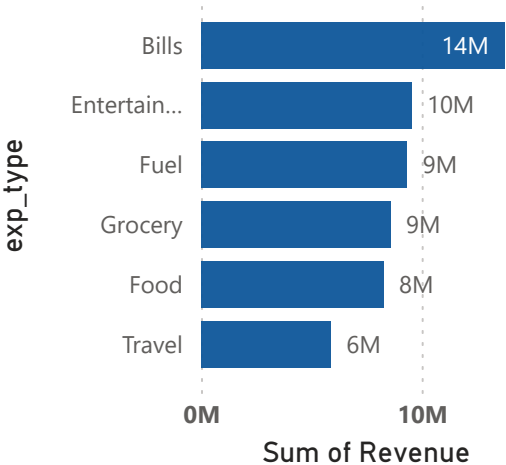
Chip

17M

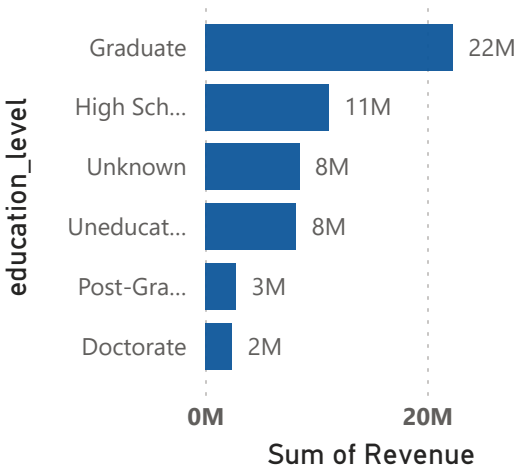
Online

3M

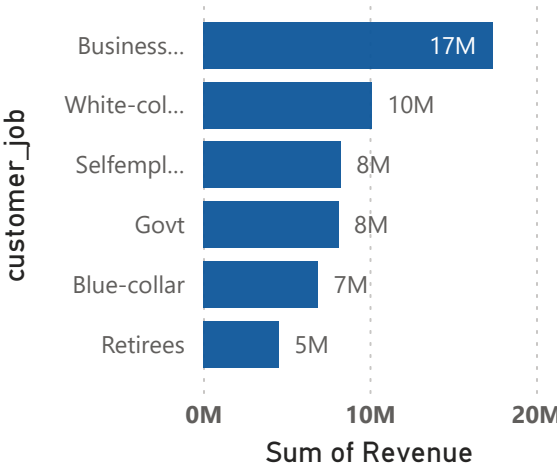
Revenue By Expenditure Type



Revenue By EducationType



Revenue By JobType



Revenue By Card Type

