

## DAY 3 ASSIGNMENT

Q. Create a restaurant page like we created movie page

Each box will be having 2 buttons

On clicking one button some description should show on the same box

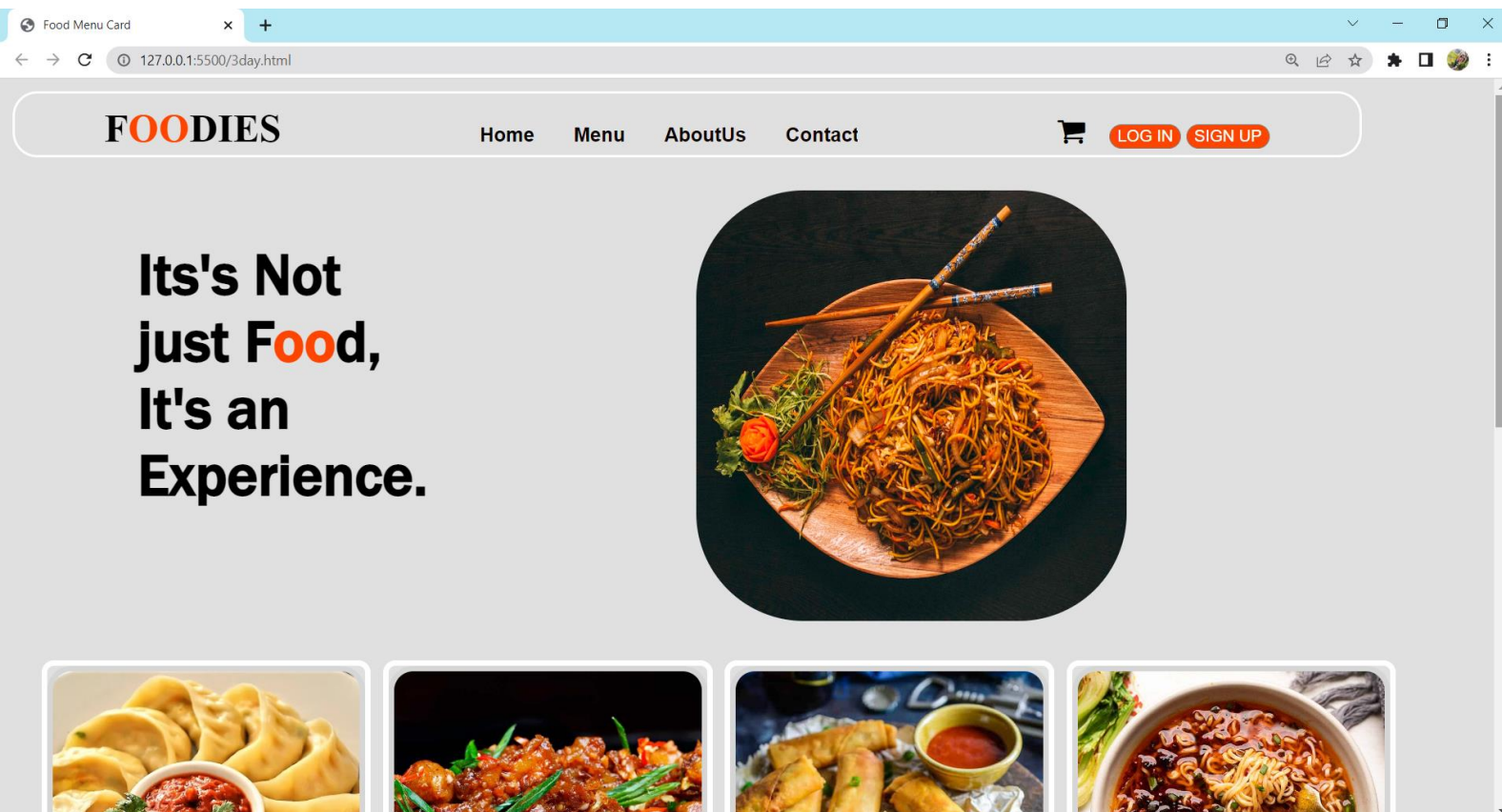
On clicking other button description should fade away

If functionality is done

Do concentrate on styling as well.


GIT LINK: <https://github.com/Abhilipsaa/MERN-STACK/tree/Day3>

OUTPUT:



Food Menu Card


127.0.0.1:5500/3day.html



MOMO

Review: 😊😊😊😊😊


Show Recipe Hide Recipe Add to cart



CHILLY CHICKEN

Review: 😊😊😊😊😊


Show Recipe Hide Recipe Add to cart



SPRING ROLL

Review: 😊😊😊😊😊


Show Recipe Hide Recipe Add to cart



VEG THUKPA SOUP

Review: 😊😊😊😊😊


Show Recipe Hide Recipe Add to cart



MANCHOW SOUP

Review: 😊😊😊😊😊


Show Recipe Hide Recipe Add to cart



VEG MANCHURIAN

Review: 😊😊😊😊😊


Show Recipe Hide Recipe Add to cart



FRIED RICE

Review: 😊😊😊😊😊

Show Recipe Hide Recipe Add to cart




CHILLY BABY CORN

Review: 😊😊😊😊😊

Show Recipe Hide Recipe Add to cart

Food Menu Card


127.0.0.1:5500/3day.html



MOMO

Review: 😊😊😊😊😊


Show Recipe Hide Recipe Add to cart



CHILLY CHICKEN

Review: 😊😊😊😊😊


Show Recipe Hide Recipe Add to cart



SPRING ROLL

Review: 😊😊😊😊😊


Show Recipe Hide Recipe Add to cart



VEG THUKPA SOUP

Review: 😊😊😊😊😊


Show Recipe Hide Recipe Add to cart



MANCHOW SOUP

Review: 😊😊😊😊😊


Show Recipe Hide Recipe Add to cart



VEG MANCHURIAN

Review: 😊😊😊😊😊


Show Recipe Hide Recipe Add to cart



FRIED RICE

Review: 😊😊😊😊😊

Show Recipe Hide Recipe Add to cart



CHILLY BABY CORN

Review: 😊😊😊😊😊


Show Recipe Hide Recipe Add to cart



## AFTER CLICKING ON SHOW RECIPIE AND HIDE RECEPIE:

Food Menu Card

127.0.0.1:5500/3day.html




**MOMO**

Review: 😊😊😊😊😊

Show Recipe Hide Recipe Add to cart


Stuffed with veggies, Chicken, herbs & aromatic spices, Served with red sauce.[5 Pcs]



**CHILLY CHICKEN**

Review: 😊😊😊😊😊

Show Recipe Hide Recipe Add to cart




**SPRING ROLL**

Review: 😊😊😊😊😊

Show Recipe Hide Recipe Add to cart

They have a super thin, crispy wrapper that basically shatters when you bite into it. Inside are tender, seasoned cooked vegetables



**VEG THUKPA SOUP**

Review: 😊😊😊😊😊


Show Recipe Hide Recipe Add to cart

Tibetan Soup which consists of mixed Fresh Vegetables, Home Made Noodles, Indian Spices and Garnished with Coriander.

Food Menu Card

127.0.0.1:5500/3day.html

Stuffed with veggies, Chicken, herbs & aromatic spices, Served with red sauce.[5 Pcs]




**MANCHOW SOUP**

Review: 😊😊😊😊😊

Show Recipe Hide Recipe Add to cart

A hot and spicy soya based soup served with chicken, veggies and fried noodles by side.This hot and spicy veg soup is perfect to serve as an appetizer




**VEG MANCHURIAN**

Review: 😊😊😊😊😊

Show Recipe Hide Recipe Add to cart


Vegetable Coins Made Up Of Chopped Mix Vegetables Served In Manchurian Sauce With A Dominant Flavour Of Garlic And Onion To It.



**FRIED RICE**

Review: 😊😊😊😊😊

Show Recipe Hide Recipe Add to cart



**CHILLY BABY CORN**

Review: 😊😊😊😊😊

Show Recipe Hide Recipe Add to cart

t features sweet and tender pieces of baby corn, battered and fried to crispy perfection. The corn is then tossed in a sweet and spicy sauce.

# HTML, CSS, JAVASCRIPT:

```
<!DOCTYPE html>
<html lang="en">
<head>
    <meta charset="UTF-8">
    <meta http-equiv="X-UA-Compatible" content="IE=edge">
    <meta name="viewport" content="width=device-width, initial-scale=1.0">
    <title>Food Menu Card</title>
    <link rel="stylesheet" href="https://cdnjs.cloudflare.com/ajax/libs/font-awesome/4.7.0/css/font-awesome.min.css">
    <link rel="stylesheet" href="3day.css">
</head>
<body>
    <div class="header">
        <h3>F<span style="color: orangered;">OO</span>DIES</h3>
        <div class="nav">
            <ul>
                <li><a href="#home" class="active">Home</a></li>
                <li><a href="#menu">Menu</a></li>
                <li><a href="#aboutUs">AboutUs</a></li>
                <li><a href="#contact">Contact</a></li>
            </ul>
        </div>
        <div class="singnup">
            <i class="fa fa-shopping-cart" style="font-size:24px"></i>&nbsp&nbsp&nbsp&nbsp&nbsp&nbsp&nbsp
            <button id="sign">LOG IN</button>
            <button id="sign">SIGN UP</button>
        </div>
    </div>
    <div class="mid">
        <div class="content">
            <h2>It's Not just F<span style="color: orangered;">oo</span>d,
It's an <br>Experience.</h2>
        </div>
        
    </div>

    <div id="show_menu"></div>
</body>
<script src="3day.js"></script>
```

```
</html>
```

```
body{
  background-color: rgb(224, 224, 224);
  border: 2px solid rgb(255, 255, 255);
  border-radius: 20px;
  margin: 10px;
  height: 50px;
  width: 90%;
}
```

```
h3{
  font-size: xx-large;
  margin-top: 10px;
}
```

```
ul {
  list-style-type: none;
  margin: 0;
  padding: 0;
  overflow: hidden;
  width: 95%;
  display: flex;
  flex-direction: row;
}
```

```
li a {
  display: block;
  color: rgb(11, 2, 2);
  text-align: center;
  padding: 14px 16px;
  text-decoration: none;
}
```

```
li a:hover {
  background-color: #f9fffe;
  color: black;
}
```

```
.active {
  /* background-color: #0ae3ce; */
  color: black;
}
```

```
.header{
  display: flex;
  flex-flow: row wrap;
  flex-direction: row;
```

```
    align-items: baseline;
    justify-content: space-around;
    object-fit: cover;
}

.nav{
    display: flex;
    flex-direction: row;
    color: black;
    font-family: sans-serif;
    font-weight: bolder;
}

button{
    background-color: orangered;
    border-radius: 30px;
    border: 1px solid grey;
    color: azure;
    height: 20px;
}

.btn{
    margin-left: 100px;
}

.mid{
    display: flex;
    flex-direction: row;
}

.content{
    font-family: 'Franklin Gothic Medium', 'Arial Narrow', Arial, sans-serif;
    font-size: xx-large;
    margin-left: 100px;
}

.mid img{
    height: 350px;
    width: 350px;
    border-radius: 25%;
    margin-right: 50%;
    margin-left: 20%;
}

.mid{
    display: flex;
    flex-direction: row;
```

```

}

#show_menu {
  display: grid;
  grid-template-columns: repeat(4, 1fr);
  gap: 10px;
  justify-items: center;
  text-align: center;
  margin: 2%;
  margin-left: 2%;
  margin-right: 2%;
}

#show_menu img{
  object-fit: cover;
  width: 250px;
  height: 250px;
  border: 5px solid rgb(214, 214, 214);
  border-radius: 20px;
}

#show_menu div{
  margin-top: 10px;
  object-fit: contain;
  border-radius: 10px;
  text-align: center;
  border: 5px solid rgb(255, 255, 255);
}

```

```

const data = [
  {
    image: "https://i0.wp.com/www.dfordelhi.in/wp-
content/uploads/2017/02/momo-blog.jpg?fit=1040%2C690&ssl=1",
    title: "MOMO",
    review: `😋😋😋😋😋`,
    desc: `Stuffed with veggies, Chicken, herbs & aromatic spices, Served
with red sauce.[5 Pcs]`,
  },
  {
    image: "https://thefoodiequeens.com/wp-
content/uploads/2022/10/jpg_20221012_111944_0000.jpg",
    title: "CHILLY CHICKEN",
    review: `😋😋😋😋`,
    desc: `An authentic asian delicacy, this delicious chicken comes
served with a tangy chilli sauce.`
  }
]

```

```

    },
    {
      image: "https://www.whiskaffair.com/wp-content/uploads/2015/06/Spring-Roll-5.jpg",
      title: "SPRING ROLL",
      review: `😋😋😋`,
      desc: `They have a super thin, crispy wrapper that basically shatters when you bite into it. Inside are tender, seasoned cooked vegetables`,
    },
    {
      image: "https://myfoodstory.com/wp-content/uploads/2021/02/Instant-Pot-Chicken-Thukpa-2.jpg",
      title: "VEG THUKPA SOUP",
      review: `😋😋😋😋😋`,
      desc: `Tibetan Soup which consists of mixed Fresh Vegetables, Home Made Noodles, Indian Spices and Garnished with Coriander.`,
    },
    {
      image: "https://www.archanaskitchen.com/images/archanaskitchen/World_Asian/Vegetable_Manchow_Soup.jpg",
      title: "MANCHOW SOUP",
      review: `😋😋😋😋😋`,
      desc: `A hot and spicy soya based soup served with chicken, veggies and fried noodles by side. This hot and spicy veg soup is perfect to serve as an appetizer `,
    },
    {
      image: "https://myfoodstory.com/wp-content/uploads/2021/10/Veg-Manchurian-2.jpg",
      title: " VEG MANCHURIAN",
      review: `😋😋😋`,
      desc: `Vegetable Coins Made Up Of Chopped Mix Vegetables Served In Manchurian Sauce With A Dominant Flavour Of Garlic And Onion To It.`,
    },
    {
      image: "https://www.ticklingpalates.com/wp-content/uploads/2020/05/fried-rice-using-veggies.jpg",
      title: "FRIED RICE",
      review: `😋😋😋😋😋`,
      desc: `An assortment of exotic veggies and white rice tossed in a wok and spiced to perfection`,
    },
    {
      image: "https://geekrobocook.com/wp-content/uploads/2021/05/Indo-chinese-baby-corn-chilli-gravy.jpg",
      title: " CHILLY BABY CORN",

```



```

        review: `😋😋😋😋😋`,
        desc: `t features sweet and tender pieces of baby corn, battered and
fried to crispy perfection. The corn is then tossed in a sweet and spicy
sauce.`
    },
];

const menu_box = document.getElementById("show_menu");

data.map((el) => {
    const div = document.createElement("div");
    const image = document.createElement("img");
    image.src = el.image;
    const itemTitle = document.createElement("h2");
    itemTitle.innerText = el.title;
    const itemReview = document.createElement("p");
    itemReview.innerText = `Review: ${el.review}`;
    const desc = document.createElement("div");
    desc.innerText = el.desc;
    const button1 = document.createElement("button");
    button1.innerText = "Show Recipe";
    const button2 = document.createElement("button");
    button2.innerText = "Hide Recipe";
    const button3 = document.createElement("button");
    button3.innerText = "Add to cart";
    div.append(image, itemTitle, itemReview, button1, button2, button3);
    button1.addEventListener("click", () => {
        if(button1.innerText=="Show Recipe"){
            div.append(desc);
        }
    });
    button2.addEventListener("click", () => {
        if(button2.innerText=="Hide Recipe"){
            div.removeChild(desc);
        }
    });
    menu_box.append(div);
});

```