

Filter by City

Filter by Room class

All

All

May 23

Jun 23

Jul 23

W 19

W 20

W 21

W 22

W 23

W 24

W 25

W 26

W 27

W 28

W 29

W 30

W 31

W 32

Revenue

1.71bn

RevPar

7,347

DSRN

2,528

Occupancy %

57.87%

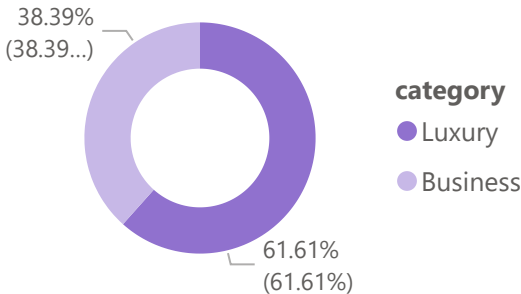
Revenue

12,696

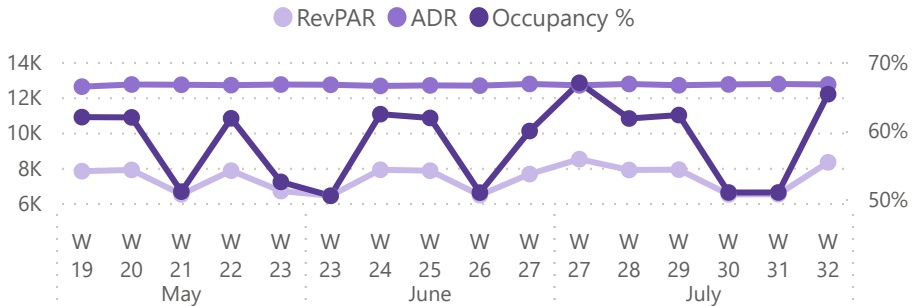
Realisation %

70.15%

% Revenue by category



Trend by Key Metrics



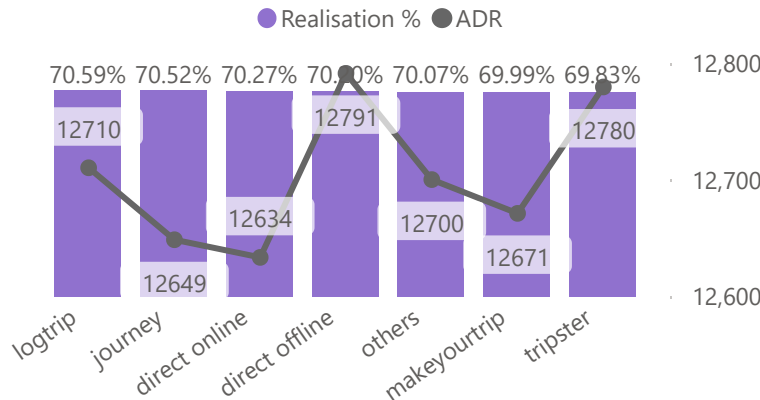
day type	RevPAR	Occupancy %	ADR	Realisation %
----------	--------	-------------	-----	---------------

Weekday	7,101	56.0%	12,683	70.0%
---------	-------	-------	--------	-------

Weekend	7,972	62.6%	12,725	70.6%
---------	-------	-------	--------	-------

Total	7,347	57.9%	12,696	70.1%
--------------	--------------	--------------	---------------	--------------

Realisation % and ADR by booking_platform



Property by Key Metrics

propert y_id	property_n ame	city	revenu e	total booking s	RevPAR	Occupancy %	ADR	DSRN	DURN	DBRN	Realisati on %	Cancellat ion %	Average Rating
16558	Atliq Grands	Delhi	36M	3153	7,538	65.9%	11,437	52	24	34	70.0%	25.1%	4.25
16559	Atliq Exotica	Mumbai	118M	7338	10,640	65.9%	16,142	121	56	80	70.4%	24.6%	4.32
16560	Atliq City	Delhi	55M	4693	6,285	53.7%	11,705	95	36	51	71.1%	24.1%	3.01
16561	Atliq Blu	Delhi	58M	4418	8,626	65.8%	13,113	73	34	48	69.9%	25.5%	4.28
16562	Atliq Bay	Delhi	56M	4820	6,260	53.5%	11,709	98	36	52	69.3%	25.3%	3.07
16563	Atliq Palace	Delhi	89M	7147	8,281	66.4%	12,472	117	54	78	70.0%	25.3%	4.27
17558	Atliq Grands	Mumbai	75M	5036	7,964	53.7%	14,839	102	38	55	69.9%	25.7%	3.05
17559	Atliq Exotica	Mumbai	94M	6142	10,116	66.1%	15,304	101	47	67	70.8%	24.0%	4.32
17560	Atliq City	Mumbai	88M	6013	7,776	53.1%	14,634	123	45	65	69.5%	25.1%	3.04
Total			1709 M	134590	7,347	57.9%	12,696	2,528	1,026	1,463	70.1%	24.8%	3.62