



BANK LOAN REPORT | SUMMARY

TOTAL LOAN APPLICATION	TOTAL FUNDED AMT.	TOTAL AMT. RECEIVED	AVG. INTEREST RATE	AVG. DTI
<div>38.6K</div> <div>MTD 4.3K MOM 6.9%</div>	<div>\$435.8M</div> <div>MTD \$54.0M MOM 13.0%</div>	<div>\$473.1M</div> <div>MTD \$58.1M MOM 15.8%</div>	<div>12.0%</div> <div>MTD 12.4% MOM 3.5%</div>	<div>13.3%</div> <div>MTD 13.7% MOM 2.7%</div>

GOOD LOAN ISSUED	GOOD LOAN APPLICATION	BAD LOAN ISSUED	BAD LOAN APPLICATION
<div>86.2%</div>	<div>33K</div>	<div>13.8%</div>	<div>5K</div>
	<div>GOOD LOAN FUNDED AMT.</div> <div>370M</div>		<div>BAD LOAN FUNDED AMT.</div> <div>66M</div>
	<div>GOOD LOAN RECEIVED AMT.</div> <div>436M</div>		<div>BAD LOAN RECEIVED AMT.</div> <div>37M</div>

LOAN STATUS	TOTAL LOAN APPLICATION	TOTAL FUNDED AMT.	TOTAL RECEIVED AMT.	MTD FUNDED AMOUNT	MTD RECEIVED AMOUNT	AVG(INT. RATE)	AVG(DTI)
Fully Paid	32145	\$35,13,58,350	\$41,15,86,256	\$4,13,02,025	\$4,78,15,851	11.64%	13.17%
Current	1098	\$1,88,66,500	\$2,41,99,914	\$39,46,625	\$49,34,318	15.10%	14.72%
Charged Off	5333	\$6,55,32,225	\$3,72,84,763	\$87,32,775	\$53,24,211	13.88%	14.00%
Grand Total	38576	\$43,57,57,075	\$47,30,70,933	\$5,39,81,425	\$5,80,74,380	12.05%	13.33%

Summary

Overview

Details

Purpose

All

Grade

All

State

All



BANK LOAN REPORT | OVERVIEW

TOTAL LOAN APPLICATION

33.2K

MTD 3.7K

MOM 5.5%

TOTAL FUNDED AMT.

\$370.2M

MTD \$45.2M

MOM 12.4%

TOTAL AMT. RECEIVED

\$435.8M

MTD \$52.8M

MOM 14.3%

AVG. DTI

13.2%

MTD 13.5%

MOM 2.3%

AVG. INTEREST RATE

11.8%

MTD 12.0%

MOM 4.0%

Summary

Overview

Details

Measure

TOTAL_LOAN_APPLICA...

Good vs Bad loan



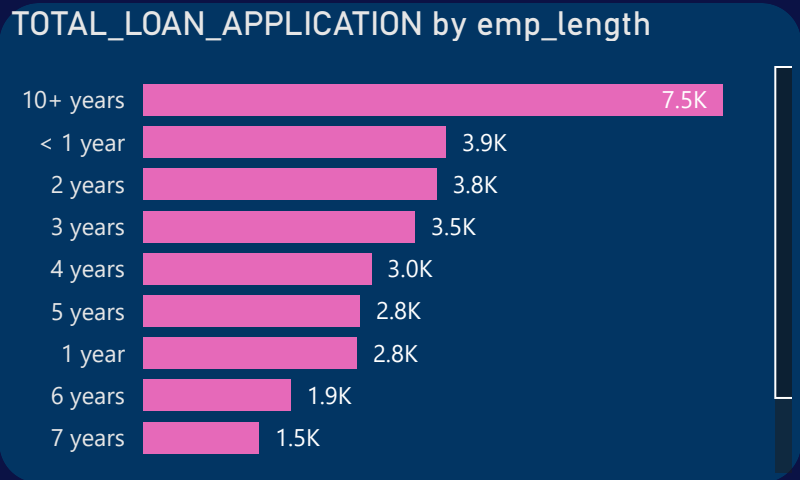
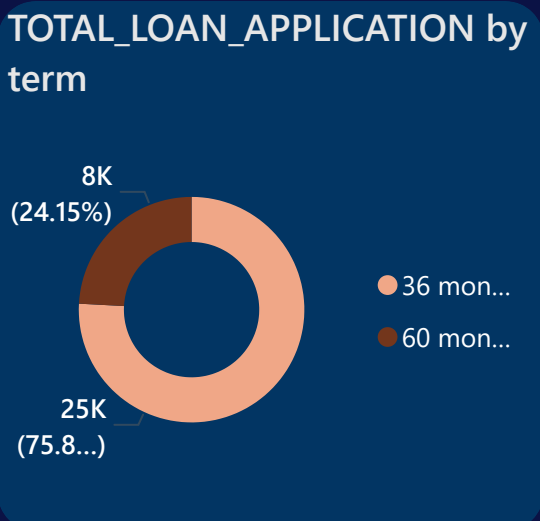
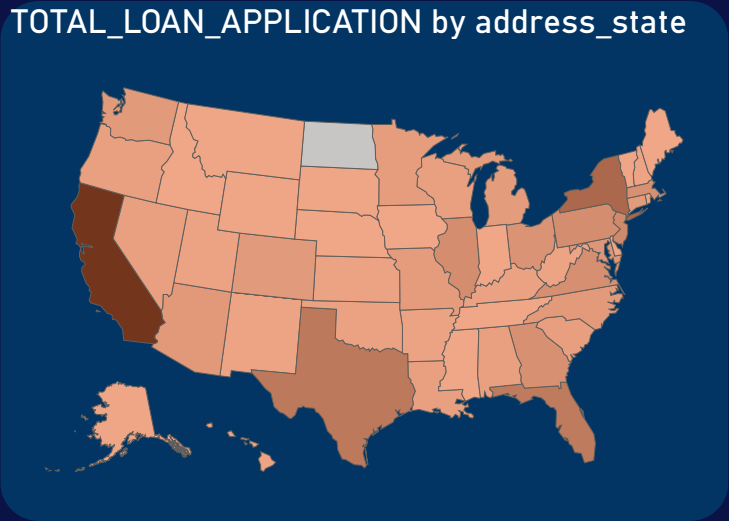
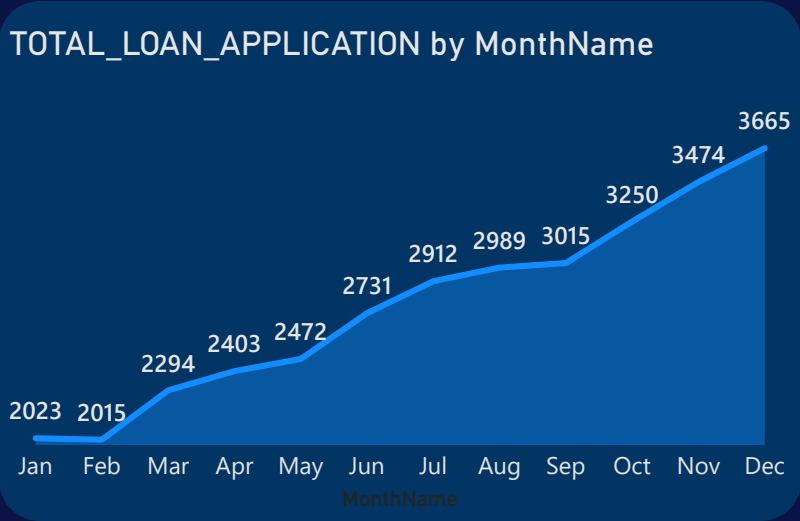
Good loan

Grade

All

State

All





BANK LOAN REPORT | DETAILS

Summary
Overview
Details
Good vs Bad loan
All
Grade
All
State
All

TOTAL LOAN APPLICATION		TOTAL FUNDED AMT.			TOTAL AMT. RECEIVED		AVG. INTEREST RATE		AVG. DTI	
38.6K		\$435.8M			\$473.1M		12.0%		13.3%	
MTD	MOM	MTD	MOM		MTD	MOM	MTD	MOM	MTD	MOM
4.3K	6.9%	\$54.0M	13.0%		\$58.1M	15.8%	12.4%	3.5%	13.7%	2.7%
id	purpose	home_ownership	grade	sub_grade	issue_date	TOTAL FUNDED AMT.	Average of int_rate	Sum of installment	TOTAL RECEIVED AMT.	
802401	Debt consolidation	RENT	F	F1	11 July 2021	\$35,000	20.25%	\$1,305.19	\$23,396	
737345	Debt consolidation	OWN	G	G1	11 April 2021	\$35,000	20.11%	\$1,302.69	\$6,457	
741236	Debt consolidation	MORTGAGE	E	E5	11 May 2021	\$35,000	19.69%	\$1,295.21	\$39,727	
810107	Debt consolidation	RENT	E	E4	11 July 2021	\$35,000	19.29%	\$1,288.10	\$27,049	
872736	Debt consolidation	MORTGAGE	E	E4	11 September 2021	\$35,000	19.29%	\$1,288.10	\$45,955	
1038229	Debt consolidation	RENT	E	E2	11 December 2021	\$35,000	19.03%	\$1,283.50	\$46,206	
879702	Debt consolidation	RENT	E	E1	11 September 2021	\$35,000	18.64%	\$1,276.60	\$45,958	
936915	Debt consolidation	RENT	E	E1	11 October 2021	\$35,000	18.64%	\$1,276.60	\$37,414	
1025160	Debt consolidation	MORTGAGE	E	E1	11 November 2021	\$35,000	18.64%	\$1,276.60	\$45,279	
755241	credit card	RENT	E	E2	11 May 2021	\$35,000	18.39%	\$1,272.20	\$44,791	
971188	Debt consolidation	MORTGAGE	D	D5	11 October 2021	\$35,000	18.25%	\$1,269.73	\$45,710	
988119	Debt consolidation	MORTGAGE	D	D5	11 November 2021	\$35,000	18.25%	\$1,269.73	\$36,545	
991612	credit card	RENT	D	D5	11 October 2021	\$35,000	18.25%	\$1,269.73	\$36,864	
995368	Debt consolidation	RENT	D	D5	11 October 2021	\$35,000	18.25%	\$1,269.73	\$42,529	
796251	Debt consolidation	OWN	E	E1	11 July 2021	\$35,000	17.99%	\$1,265.16	\$45,546	
700298	small business	MORTGAGE	E	E5	11 March 2021	\$35,000	17.88%	\$1,263.23	\$45,476	
880667	Debt consolidation	MORTGAGE	D	D4	11 September 2021	\$35,000	17.58%	\$1,257.98	\$44,914	
965848	house	MORTGAGE	D	D4	11 October 2021	\$35,000	17.58%	\$1,257.98	\$43,300	
758869	Debt consolidation	MORTGAGE	D	D5	11 May 2021	\$35,000	17.49%	\$1,256.40	\$44,450	
840806	credit card	MORTGAGE	D	D5	11 August 2021	\$35,000	17.49%	\$1,256.40	\$42,382	
Total						\$43,57,57,075	12.05%	\$1,26,09,065.75	\$47,30,70,933	