

# Credit Card Transaction Report

Q4

Q3

Q2

Q1

Week\_Start\_Date

All

55M

Sum of Revenue

45M

Sum of Trans\_Amt

8M

Sum of Interest\_Earn...

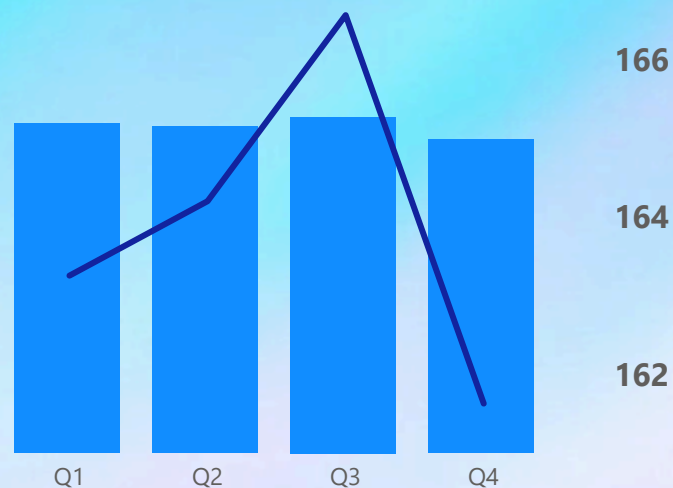
656K

Sum of Trans\_count

Card_Category	Sum of Revenue	Sum of Trans_Amt	Sum of Interest_Earned
Platinum	11,35,608.05	953314	1,61,629.05
Gold	24,54,072.16	2024078	3,73,784.16
Silver	55,86,332.28	4586746	8,12,081.28
Blue	4,61,39,397.74	36957875	64,95,887.74
Total	5,53,15,410.23	44522013	78,43,382.23

## Qtr Revenue & Transaction count

Sum of Revenue Sum of Total\_Trans\_Vol



F

M

Silver

Blue

Gold

Platinum

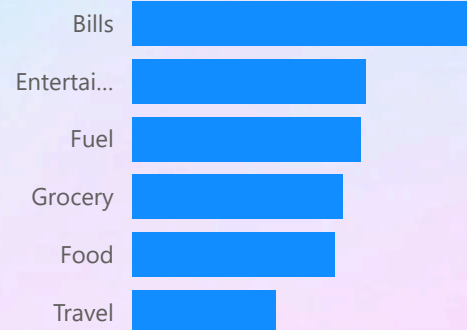
## Sum of Revenue by Use Chip

Swipe

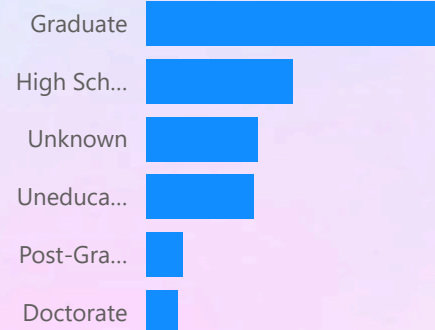
Chip

Online

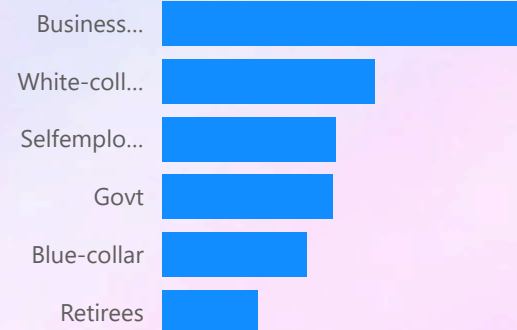
## Sum of Revenue by Exp Type



## Sum of Revenue by Education\_Level



## Sum of Revenue by Customer\_Job



## Revenue by Card\_Category

