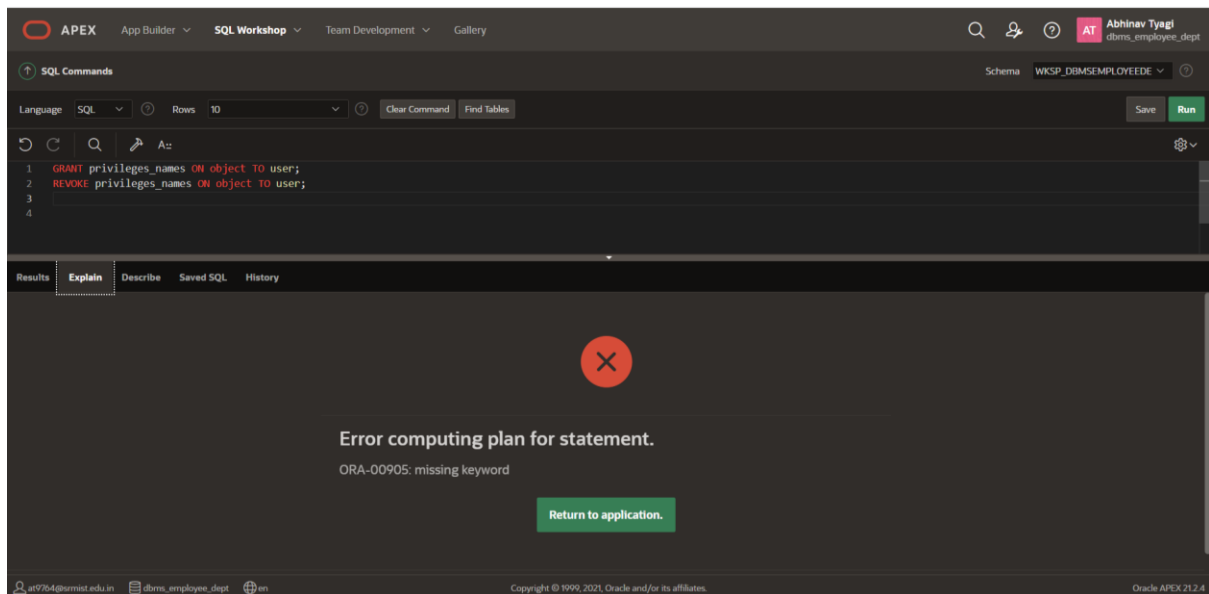
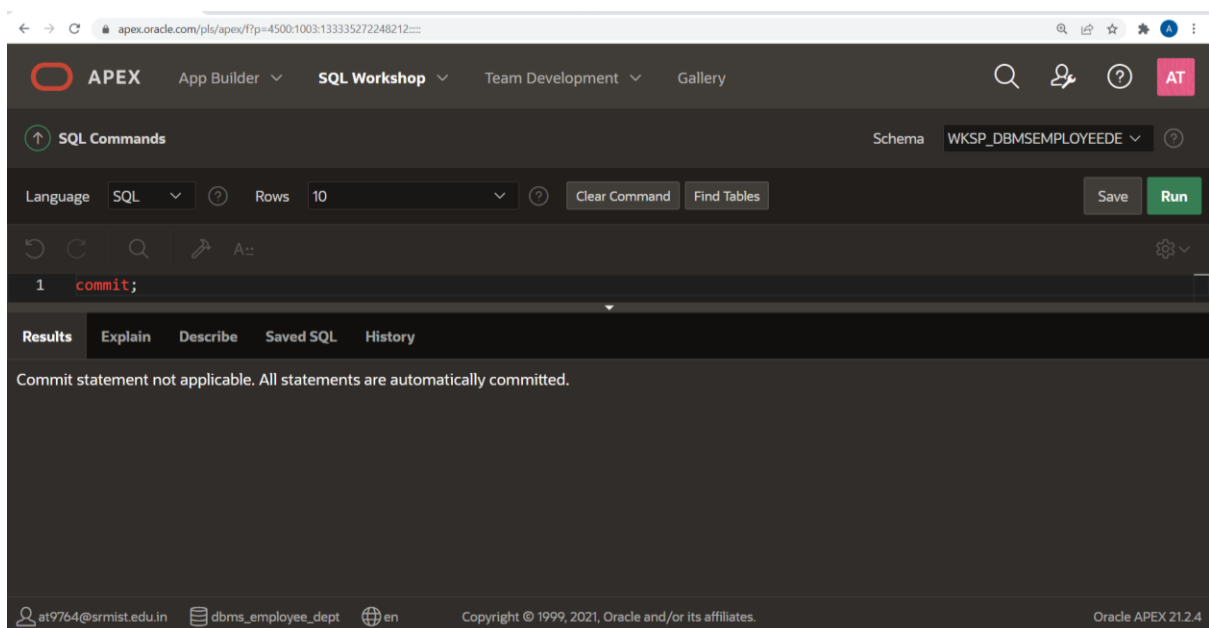


PART 3 - IMPLEMENTING DCL AND TCL COMMANDS

As DCL requires multiple users to be present for implementation we will only execute TCL commands in this part.




An example of DCL commands, it is to be noted that in this example just the syntax is given.



← → ↻

apex.oracle.com/pls/apex/f?p=4500:1003:133335272248212:::

🔍 🏠 ⭐ ⚙️ 👤

 **APEX**

App Builder ▾

SQL Workshop ▾

Team Development ▾

Gallery

🔍 👤 ? **AT**

↑ **SQL Commands**

Schema **WKSP_DBMSEMPLOYEEDE** ▾ ?

Language **SQL** ▾ ? Rows **10** ▾ ?

Clear Command Find Tables

Save **Run**

↶ ↷ 🔍 📌 A::

⚙️ ▾

1 **savepoint** sp1;


2 **rollback**;


3 **rollback to savepoint** sp1;


Results

Explain Describe Saved SQL History

Rollback statement not applicable. All statements are automatically committed.

 at9764@srmist.edu.in

 dbms_employee_dept

 en

Copyright © 1999, 2021, Oracle and/or its affiliates.

Oracle APEX 21.2.4