

FILTER PANEL

Outlet Location Type

All

Outlet Size

All

Item Type

All

\$1.20M
TOTAL SALES



141
AVG SALES



8523
NO OF ITEMS



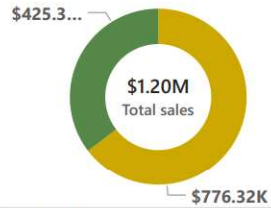
3.9
Avg Rating



Total sales Avg sales No of Items Avg Rating

Fat Content

Item F... Low Fat Regular



FAT BY OUTLET

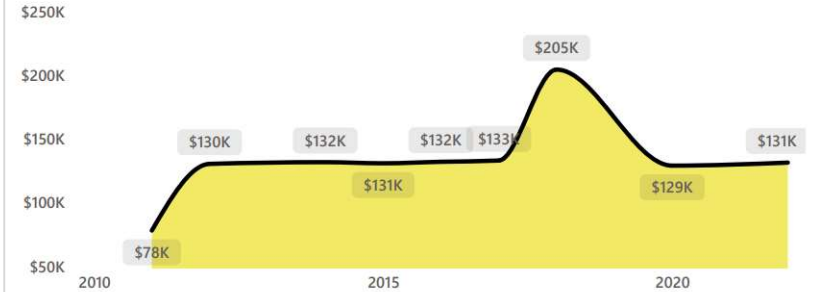
Low Fat Regular



ITEM TYPE

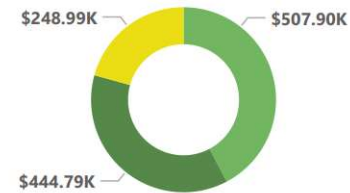


OUTLET ESTABLISHMENT

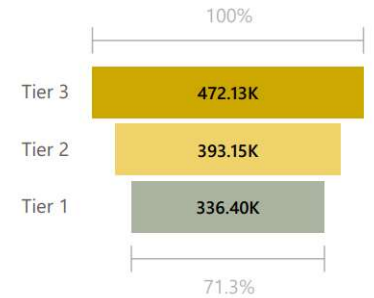


OUTLET SIZE

Medium Small High



OUTLET LOCATION



OUTLET TYPE

Outlet Type	Total sales	No of Items	Avg sales	Avg Rating	Item Visibility
Supermarket Type2	\$131.48K	928	142	4	0.06
Grocery Store	\$151.94K	1083	140	4	0.10
Supermarket Type1	\$787.55K	5577	141	4	0.06
Supermarket Type3	\$130.71K	935	140	4	0.06